



Submitting Revalidation via CMS-855I Paper Application for Part B Providers

12/14/2021



1967_0921 Part B



Today's Presenters

- Laura Brown, CPC
 - Provider Outreach and Education
- Susan Stafford
 - Provider Outreach and Education





Disclaimer

National Government Services, Inc. has produced this material as an informational reference for providers furnishing services in our contract jurisdiction. National Government Services employees, agents, and staff make no representation, warranty, or guarantee that this compilation of Medicare information is error-free and will bear no responsibility or liability for the results or consequences of the use of this material. Although every reasonable effort has been made to assure the accuracy of the information within these pages at the time of publication, the Medicare Program is constantly changing, and it is the responsibility of each provider to remain abreast of the Medicare Program requirements. Any regulations, policies and/or guidelines cited in this publication are subject to change without further notice. Current Medicare regulations can be found on the CMS website.





No Recording

- Attendees/providers are never permitted to record (tape record or any other method) our educational events
 - This applies to our webinars, teleconferences, live events and any other type of National Government Services educational events





Objectives

- Complete the appropriate sections of the CMS-855I paper application for revalidation
- Submit the application along with the necessary supporting documents





Agenda

- Completing Each Section and Tips to Avoid Processing Delays
- Supporting Documentation
- Process After Submission
- Check Application Status
- Resources





CMS-855I Paper Application





CMS-8551



MEDICARE ENROLLMENT APPLICATION

PHYSICIANS AND NON-PHYSICIAN PRACTITIONERS

CMS-855I

SEE PAGE 1 TO DETERMINE IF YOU ARE COMPLETING THE CORRECT APPLICATION. SEE PAGE 3 FOR INFORMATION ON WHERE TO MAIL THIS COMPLETED APPLICATION. SEE SECTION 12 FOR A LIST OF SUPPORTING DOCUMENTATION TO BE SUBMITTED WITH THIS APPLICATION.

TO VIEW YOUR CURRENT MEDICARE ENROLLMENT RECORD GO TO: HTTPS://PECOS.CMS.HHS.GOV







Who Should Complete This Application

DEPARTMENT OF HEALTH AND HUMAN SERVICES CINTERS FOR MEDICARE & MEDICARD SERVICES

Medicare and you are:

OMB No. 0558-1355 Expire: 1301

WHO SHOULD COMPLETE AND SUBMIT THIS APPLICATION

All physicians, as well as all eligible professionals as defined in section 1848(k)(3)(8) of the Social Security Act must complete this application to enroll in the Medicare program and receive a Medicare billing number. Physicians and non-physician practitioners can apply for enrollment in the Medicare program or make a change in their enrollment information using either:

- . The Internet-based Provider Enrollment, Chain and Ownership System (PECOS), or
- . The paper CM5-855I enrollment application. Be sure you are using the most current version.

For additional information regarding the Medicare enrollment process, including Internet-based PECOS and to get the current version of the CMS-8551, go to https://www.cms.gov/Medicare/ProviderSupEnroll. Complete this application if you are an individual practitioner or eligible professional who plans to bill

- Currently enrolled in Medicare to order and certify and want to enroll as an individual practitioner to submit claims for services rendered.
- An individual practitioner or eligible professional who has formed a professional corporation, professional association, limited liability company, etc., of which you are the sole owner.
- . Currently enrolled in Medicare and you received notice to revalidate your enrollment.
- Previously enrolled in Medicare and you need to reactivate your Medicare billing number to resume billing.
- Currently enrolled in Medicare and need to enroll in another Medicare Administrative Contractor's (MAC's) jurisdiction (e.g., you have opened a practice location in a geographic territory serviced by another MAC).
- Currently enrolled in Medicare and need to make changes to your enrollment information (e.g., you have added or changed a practice location).
- · Voluntarily terminating your Medicare enrollment.

If you provide services in an entity setting, you will also need to complete a CMS-855R (Reassignment of Medicare Benefits), for each entity that you reassign your benefits. If you terminate your association with an entity, use the CMS-855R to report that termination.

NOTE: For the purposes of this section of this application, an entity is defined as an individual, private practice, group/clinic, or any organization to which you will reassign your Medicare benefits.

BILLING NUMBER AND NATIONAL PROVIDER IDENTIFIER INFORMATION

The Provider Transaction Access Number (PTAN), often referred to as a Medicare Supplier Number or Medicare Billing Number is a generic term for any number other than the National Provider Identifier (NPI) that is used by a practitioner to bill the Medicare program.

NOTE: The Name and Social Security Number (SSN) that you furnish in section 2A and if applicable Legal Business Name (LBN) and Tax Identification Number (TIN) you furnish in section 4A must be the same Name, SSN, LBN and TIN you used to obtain your NPI. Once this information is entered into PECOS from this application, your Name, SSN, LBN, TIN and NPI must match exactly in both the Medicare Provider Enrollment Chain and Ownership System and the National Plan and Provider Enumeration System.

MS-8151 (12/18)

1.

- All individuals
 (physicians and NPPs)
 in private practice as a
 sole owner or sole
 proprietorship
- All individuals
 (physician and NPPs)
 who reassign benefits
 or have employee
 arrangements with a
 entity





Billing Number and NPI Information

DEPARTMENT OF HEALTH AND HUMAN SERVICES CENTERS FOR MEDICARE & MEDICAID SERVICES

WHO SHOULD COMPLETE AND SUBMIT THIS APPLICATION

All physicians, as well as all eligible professionals as defined in section 1848(k)(3)(B) of the Social Security Act must complete this application to enroll in the Medicare program and receive a Medicare billing number. Physicians and non-physician practitioners can apply for enrollment in the Medicare program or make a change in their enrollment information using either:

- · The Internet-based Provider Enrollment, Chain and Ownership System (PECOS), or
- . The paper CMS-855I enrollment application. Be sure you are using the most current version.

For additional information regarding the Medicare enrollment process, including Internet-based PECOS and to get the current version of the CMS-855I, go to http://www.cms.gov/MedicareProviderSupEnroll.

Complete this application if you are an individual practitioner or eligible professional who plans to bill

- · Currently enrolled in Medicare to order and certify and want to enroll as an individual practitioner to submit claims for services rendered.
- · An individual practitioner or eligible professional who has formed a professional corporation, professional association, limited liability company, etc., of which you are the sole owner.
- · Currently enrolled in Medicare and you received notice to revalidate your enrollment.
- · Previously enrolled in Medicare and you need to reactivate your Medicare billing number to resume billing.
- · Currently enrolled in Medicare and need to enroll in another Medicare Administrative Contractor's (MAC's) jurisdiction (e.g., you have opened a practice location in a geographic territory serviced by another MAC).
- · Currently enrolled in Medicare and need to make changes to your enrollment information (e.g., you have added or changed a practice location).
- · Voluntarily terminating your Medicare enrollment.

If you provide services in an entity setting, you will also need to complete a CMS-855R (Reassignment of Medicare Benefits), for each entity that you reassign your benefits. If you terminate your association with an entity, use the CMS-855R to report that termination.

NOTE: For the purposes of this section of this application, an entity is defined as an individual, private practice, group/clinic, or any organization to which you will reassign your Medicare benefits.

BILLING NUMBER AND NATIONAL PROVIDER IDENTIFIER INFORMATION

The Provider Transaction Access Number (PTAN), often referred to as a Medicare Supplier Number or Medicare Billing Number is a generic term for any number other than the National Provider Identifier (NPI) that is used by a practitioner to bill the Medicare program.

The NPI is the standard unique health identifier for health care providers and suppliers and is assigned by the National Plan and Provider Enumeration System (NPPES). To enroll in Medicare, you must obtain an NPI and furnish it on this application prior to enrolling in Medicare or when submitting a change to your existing Medicare enrollment information. Applying for the NPI is a process separate from Medicare enrollment. To obtain an NPI, you may apply online at https://nppes.cms.hhs.gov. For more information about NPI enumeration, visit www.cms.gov/NationalProvidentStand.

NOTE: The Name and Social Security Number (SSN) that you furnish in section 2A and if applicable Legal Business Name (LBN) and Tax Identification Number (TIN) you furnish in section 4A must be the same Name, SSN, LBN and TIN you used to obtain your NPI. Once this information is entered into PECOS from this application, your Name, SSN, LBN, TIN and NPI must match exactly in both the Medicare Provider Enrollment Chain and Ownership System and the National Plan and Provider Enumeration System.

CMS-8551 (12/18)

Provider Transaction **Access Number** (PTAN)

- **National Provider** Identifier (NPI)
 - Verify NPI information matches exactly with the information used in section 2A (required) and 4A (if applicable)





Additional Information

INSTRUCTIONS FOR COMPLETING THIS APPLICATION

All information on this form is required with the exception of those fields specifically marked as "optional." Any field marked as optional is not required to be completed nor does it need to be updated or reported as a "change of information" as required in 42 C.F.R. section 424.516. However, it is highly recommended that if reported, these fields be kept up-to-date.

- Type or print all information so that it is legible. Do not use pencil.
- When necessary to report additional information, copy and complete the applicable section as needed.
- Attach all required supporting documentation.
- Keep a copy of your completed Medicare enrollment package for your own records.

IMPORTANT INFORMATION ABOUT INDIVIDUAL VERSUS ORGANIZATION NPIS

Individual Health Care Providers, including Sole Proprietors (Entity Type 1): Individual health care providers are eligible for an Entity Type 1 NPI (Individuals). A sole proprietor/sole proprietor/ship is an individual, and as such, is eligible for an individual Type 1 NPI. The sole proprietor must apply for a Type 1 NPI using his or her own Social Security Number (SSN), not an Employer Identification Number (EIN) even if he/she has an EIN. A sole proprietor does not include a single member LLC regardless of how they elect to be taxed.

Organizational Health Care Providers (Entity Type 2): Organizational health care providers are eligible for an Entity Type 2 NPI (Organizations). Organizational health care providers may have a single employee or thousands of employees. Examples of organizational providers include hospitals, home health agencies, groups/clinics, nursing homes, ambulance companies, health care provider corporations formed by groups/ individuals, and single member LLCs with an EIN, not individual health care providers.

TIPS TO AVOID DELAYS IN YOUR ENROLLMENT

- · Complete all required sections, as shown in section 1.
- Enter your NPI(s) in the applicable section(s).
- Include the Electronic Funds Transfer (EFT) Authorization Agreement (when applicable) with your enrollment application.
- · Sign and date section 15.
- · Respond timely to development/information requests.

ADDITIONAL INFORMATION

- You may visit our website to learn more about the enrollment process via the Internet-Based Provider Enrollment Chain and Ownership System (PECOS) at: https://www.cms.gov/Medicare/Provider-Enrollmentand-Certification/MedicareProviderSupEnroll/InternetbasedPECOS.html, Also, all of the CMS-855 applications are all located on the CMS webpage: https://www.cms.gov/medicare/cms-forms/cms-forms/ cms-forms-list html. Simply enter "855" in the "Filter On:" box on this page and only the application forms will be displayed to choose from.
- The MAC may request additional documentation to support and validate information reported on this application. You are responsible for providing this documentation within 30 days of the request per 42 C.F.R. section 424.525(a)(1) and (2).
- The information you provide on this form is protected under 5 U.S.C. section 552(b)(4) and/or (b)(6). respectively. For more information, see the last page of this application to read the Privacy Act Statement.

OMS-8551 (12/16)

Instructions for completing application

- All sections are required, except for the fields marked "optional"
- Type information so that it is legible, do not use pencil
- Attach all required documents
- Keep a copy for your own records
- Individual versus Organization
 - Type 1 NPI Individual
 - Type 2 NPI Organization





Additional Information

INSTRUCTIONS FOR COMPLETING THIS APPLICATION

All information on this form is required with the exception of those fields specifically marked as "optional." Any field marked as optional is not required to be completed nor does it need to be updated or reported as a "change of information" as required in 42 C.F.R. section 424.516. However, it is highly recommended that if reported, these fields be kept up-to-date.

- . Type or print all information so that it is legible. Do not use pencil.
- · When necessary to report additional information, copy and complete the applicable section as needed.
- · Attach all required supporting documentation.
- . Keep a copy of your completed Medicare enrollment package for your own records.

IMPORTANT INFORMATION ABOUT INDIVIDUAL VERSUS ORGANIZATION NPIS

Individual Health Care Providers, including Sole Proprietors (Entity Type 1): Individual health care providers are eligible for an Entity Type 1 NPI (Individuals). A sole proprietor/sole proprietor/sole is an individual, and as such, is eligible for an individual Type 1 NPI. The sole proprietor must apply for a Type 1 NPI using his or her own Social Security Number (SSN), not an Employer Identification Number (EIN) even the/she has an EIN. A sole proprietor does not include a single member LLC regardless of how they elect to be taxed.

Organizational Health Care Providers (Entity Type 2): Organizational health care providers are eligible for an Entity Type 2 NPI (Organizations). Organizational health care providers may have a single employee or thousands of employees. Examples of organizational providers include hospitals, home health agencies, groups/clinics, nursing homes, ambulance companies, health care provider corporations formed by groups/ individuals. and single member LLCs with an EIN, not individual health care providers.

TIPS TO AVOID DELAYS IN YOUR ENROLLMENT

- . Complete all required sections, as shown in section 1,
- Enter your NPI(s) in the applicable section(s).
- Include the Electronic Funds Transfer (EFT) Authorization Agreement (when applicable) with your enrollment application.
- Sign and date section 15.
- · Respond timely to development/information requests.

ADDITIONAL INFORMATION

- You may visit our website to learn more about the enrollment process via the Internet-Based Provider
 Enrollment Chain and Ownership System (PECOS) at: <a href="https://www.cms.gov/Medicare/Provider-Enrollment-and-Certification/Medicare/Provider-Enrollment-and-Certification/Medicare/Provider-Enrollment-and-Certification/Medicare/Provider-Enrollment-and-Certification/Medicare/Provider-Enrollment-and-Certification/Medicare/Consider-Enrollment-and-Certification-International Also, all of the CMS-855
 applications are all located on the CMS webpage: https://www.cms.gov/medicare/cms-forms/cms-forms/cms-forms/cms-forms-list.html. Simply enter "855" in the "Filter On:" box on this page and only the application forms will be displayed to choose from.
- The MAC may request additional documentation to support and validate information reported on this
 application. You are responsible for providing this documentation within 30 days of the request per
 42 C.F.R. section 424.525(a)(1) and (2).
- The information you provide on this form is protected under 5 U.S.C. section 552(b)(4) and/or (b)(6), respectively. For more information, see the last page of this application to read the Privacy Act Statement.

CMS.855 (12/18)

- Tips to avoid delay
- Links to PECOS and CMS 855 paper forms





Additional Information

ACRONYMS COMMONLY USED IN THIS APPLICATION

C.F.R: Code of Federal Regulations

EFT: Electronic Funds Transfer

EIN: Employer Identification Number

IHS: Indian Health Service

IRS: Internal Revenue Service

LBN: Legal Business Name

LLC: Limited Liability Corporation

MAC: Medicare Administrative Contractor

NPI: National Provider Identifier

NPPES: National Plan and Provider Enumeration System

PTAN: Provider Transaction Access Number also referred to as the Medicare Identification Number

SSN: Social Security Number

TIN: Tax Identification Number

DEFINITIONS

NOTE: For the purposes of this CMS-855I application, the following definitions apply:

Add: You are adding additional enrollment information to your existing information (e.g. practice locations).

Change: You are replacing existing information with new information (e.g. billing agency, managing employee) or updating existing information (e.g. change in suite #, telephone #).

Remove: You are removing existing enrollment information

WHERE TO MAIL YOUR APPLICATION

Send this completed application with original signatures and all required documentation to your designated MAC. The MAC that services your State is responsible for processing your enrollment application. To locate the mailing address for your designated MAC, go to www.cms.gov/MedicareProviderSupEnroll.

- Acronyms Commonly **Used in this Application**
- Definitions
- Where to Mail Your **Application**



Section 1: Basic Information

SECTION 1: BASIC INFORMATION	
A. REASON FOR SUBMITTING THIS APPLICATION	
Check one box and complete the sections of this appl	ication as indicated.
☐ You are a new enrollee in Medicare	Complete all applicable sections
☐ You are currently enrolled in Medicare to order and certify and want to enroll as an Individual Practitioner	Complete all applicable sections
☐ You are enrolling with another Medicare Administrative Contractor (MAC)	Complete all applicable sections
☐ You are revalidating your Medicare enrollment	Complete all applicable sections
☐ You are reactivating your Medicare enrollment	Complete all applicable sections
 You are reporting a change to your Medicare enrollment information 	Go to section 1B below
☐ You are voluntarily terminating your Medicare	Sections 1A, 2A, 13 (optional), and 15
enrollment Effective date of termination (mmldd/yyyy):	Physician Assistants must complete sections 1A, 1B, 2A, 2I, 13 (optional), and 15
	Employers terminating Physician Assistants must complete sections 1A, 1B, 2A, 2I, 13 (optional), and 15
Check all that apply and complete the required section Please note: When reporting ANY information, section	ns 1, 2A, 3 and 15 MUST always be completed in
Check all that apply and complete the required section. Please note: When reporting ANY information, section addition to the information that is changing within the	ns 1, 2A, 3 and 15 MUST always be completed in ne required section.
Check all that apply and complete the required section	ns 1, 2A, 3 and 15 MUST always be completed in
Check all that apply and complete the required sectic Please note: When reporting ANY information, section addition to the information that is changing within to Personal Identifying Information	ns 1, 2A, 3 and 15 MUST always be completed in ne required section. 1, 2A, 3, 12, 13 (optional) and 15
Check all that apply and complete the required sectic Please note: When reporting ANY information, section addition to the information that is changing within to Personal Identifying Information Final Adverse Legal Actions	ns 1, 2A, 3 and 15 MUST always be completed in he required section. 1, 2A, 3, 12, 13 (optional) and 15 1, 2A, 3, 12, 13 (optional) and 15
Check all that apply and complete the required sectic Please note: When reporting ANY information, section addition to the information that is changing within to Personal Identifying Information Final Adverse Legal Actions Medical Specialty Information	ns 1, 2A, 3 and 15 MUST always be completed in he required section. 1, 2A, 3, 12, 13 (optional) and 15 1, 2A, 3, 12, 13 (optional) and 15 1, 2A, 2G or 2H, 3, 4, 12, 13 (optional), and 15 1, 2A, 2B-2F, 2I-2L (as applicable), 3, 12,
Check all that apply and complete the required section Please note: When reporting ANY information, section ddition to the information that is changing within to Personal Identifying Information Final Adverse Legal Actions Medical Specialty Information Supplier Specific Information	ns 1, 2A, 3 and 15 MUST always be completed in the required section. 1, 2A, 3, 12, 13 (optional) and 15 1, 2A, 3, 12, 13 (optional) and 15 1, 2A, 2G or 2H, 3, 4, 12, 13 (optional), and 15 1, 2A, 2B-2F, 2I-2L (as applicable), 3, 12, 13 (optional), and 15
☐ Final Adverse Legal Actions ☐ Medical Specialty Information ☐ Supplier Specific Information ☐ Physician Assistant Employment Arrangements ☐ Private Practice Business Information ☐ Managing Employee Information	ns 1, 2A, 3 and 15 MUST always be completed in he required section. 1, 2A, 3, 12, 13 (optional) and 15 1, 2A, 3, 12, 13 (optional) and 15 1, 2A, 2G or 2H, 3, 4, 12, 13 (optional), and 15 1, 2A, 2B-2F, 2I-2L (as applicable), 3, 12, 13 (optional), and 15 1, 2A, 2I, 3, 13 (optional) and 15 1, 2A, 3, 4A, 7, 12, 13 (optional) and 15 1, 2A, 3, 6, 12, 13 (optional), and 15
Check all that apply and complete the required sectic Please note: When reporting ANY information, section addition to the information that is changing within to Personal Identifying Information Final Adverse Legal Actions Medical Specialty Information Supplier Specific Information Physician Assistant Employment Arrangements Private Practice Business Information	ns 1, 2A, 3 and 15 MUST always be completed in he required section. 1, 2A, 3, 12, 13 (optional) and 15 1, 2A, 3, 12, 13 (optional) and 15 1, 2A, 2G or 2H, 3, 4, 12, 13 (optional), and 15 1, 2A, 2B-2F, 2I-2L (as applicable), 3, 12, 13 (optional), and 15 1, 2A, 2I, 3, 13 (optional) and 15 1, 2A, 3, 4A, 7, 12, 13 (optional) and 15
Check all that apply and complete the required sectic Please note: When reporting ANY information, section addition to the information that is changing within to Personal Identifying Information Final Adverse Legal Actions Medical Specialty Information Supplier Specific Information Physician Assistant Employment Arrangements Private Practice Business Information Managing Employee Information Address Information Correspondence Mailing Address Medical Record Correspondence Mailing Address Remittance Notices/Special Payment Mailing Address Medicare Beneficiary Medical Records Storage	ns 1, 2A, 3 and 15 MUST always be completed in he required section. 1, 2A, 3, 12, 13 (optional) and 15 1, 2A, 3, 12, 13 (optional) and 15 1, 2A, 2G or 2H, 3, 4, 12, 13 (optional), and 15 1, 2A, 2B-2F, 2I-2L (as applicable), 3, 12, 13 (optional), and 15 1, 2A, 2I, 3, 13 (optional) and 15 1, 2A, 3, 4A, 7, 12, 13 (optional) and 15 1, 2A, 3, 6, 12, 13 (optional) and 15 1, 2A, 3, 12, 13 (optional) and 15 AND sections 2D, 2E, 4B, 4C, and/or 4D as applicable for the address that is
Check all that apply and complete the required sectic Please note: When reporting ANY information, section addition to the information that is changing within to Personal Identifying Information Final Adverse Legal Actions Medical Specialty Information Supplier Specific Information Physician Assistant Employment Arrangements Private Practice Business Information Address Information Address Information Address Information Address Information Correspondence Mailing Address Medical Record Correspondence Mailing Address Remittance Notices/Special Payment Mailing Address Medicare Beneficiary Medical Records Storage Address	ns 1, 2A, 3 and 15 MUST always be completed in he required section. 1, 2A, 3, 12, 13 (optional) and 15 1, 2A, 3, 12, 13 (optional) and 15 1, 2A, 2G or 2H, 3, 4, 12, 13 (optional), and 15 1, 2A, 2B-2F, 2I-2L (as applicable), 3, 12, 13 (optional), and 15 1, 2A, 2I, 3, 13 (optional) and 15 1, 2A, 3, 4A, 7, 12, 13 (optional) and 15 1, 2A, 3, 6, 12, 13 (optional) and 15 1, 2A, 3, 12, 13 (optional) and 15 AND sections 2D, 2E, 4B, 4C, and/or 4D as applicable for the address that is

- A: Reason for Submitting this **Application**
 - Select "You are revalidating your Medicare Enrollment"






Section 1: Basic Information

indicated. Ite all applicable sections Ite
te all applicable sections ection 1B below s 1A, 2A, 13 (optional), and 15 an Assistants must complete sections 1A, 1B, 13 (optional), and 15 rers terminating Physician Assistants must te sections 1A, 1B, 2A, 2L, 13 (optional), and 15 MUST always be completed in direction. I, 12, 13 (optional) and 15
te all applicable sections te all applicable sections te all applicable sections te all applicable sections ection 18 below s 1A, 2A, 13 (optional), and 15 an Assistants must complete sections 1A, 1B, 13 (optional), and 15 eres terminating Physician Assistants must to sections 1A, 1B, 2A, 2L, 13 (optional).
te all applicable sections te all applicable sections te all applicable sections te all applicable sections ection 1B below s 1A, 2A, 13 (optional), and 15 an Assistants must complete sections 1A, 1B, 13 (optional), and 15 ters terminating Physician Assistants must te sections 1A, 1B, 2A, 2I, 13 (optional), and 15 MUST always be completed in d section. I, 12, 13 (optional) and 15
Inte all applicable sections Inte all applicable sections Inte all applicable sections Interest and Interest
te all applicable sections ection 18 below s 1A, 2A, 13 (optional), and 15 an Assistants must complete sections 1A, 1B, 13 (optional), and 15 rers terminating Physician Assistants must te sections 1A, 1B, 2A, 2I, 13 (optional), and 15 MUST always be completed in d section. II, 12, 13 (optional) and 15
ection 18 below s 1A, 2A, 13 (optional), and 15 an Assistants must complete sections 1A, 1B, 13 (optional), and 15 rers terminating Physician Assistants must te sections 1A, 1B, 2A, 2I, 13 (optional), and 15 MUST always be completed in d section. I, 12, 13 (optional) and 15
s 1A, 2A, 13 (optional), and 15 an Assistants must complete sections 1A, 1B, 13 (optional), and 15 rers terminating Physician Assistants must te sections 1A, 1B, 2A, 2I, 13 (optional), and 15 MUST always be completed in d section. I, 12, 13 (optional) and 15
an Assistants must complete sections 1A, 1B, 13 (optional), and 15 rees terminating Physician Assistants must te sections 1A, 1B, 2A, 2L, 13 (optional). I and 15 MUST always be completed in d section. I, 12, 13 (optional) and 15
13 (optional), and 15 rers terminating Physician Assistants must te sections 1A, 1B, 2A, 2I, 13 (optional), I and 15 MUST always be completed in d section. I, 12, 13 (optional) and 15
te sections 1A, 18, 2A, 2I, 13 (optional), and 15 MUST always be completed in d section. I, 12, 13 (optional) and 15
d section. R, 12, 13 (optional) and 15
2G or 2H, 3, 4, 12, 13 (optional), and 15
28-2F, 21-2L (as applicable), 3, 12, sional), and 15
21, 3, 13 (optional) and 15
3, 4A, 7, 12, 13 (optional) and 15
3, 6, 12, 13 (optional), and 15
t, 12, 13 (optional) and 15 AND sections 2D, 2E, and/or 4D as applicable for the address that is hanged
I, 10, 13 (optional) and 15

- B: What information is changing?
 - Optional during revalidation
 - Check all that apply





- A: Individual Information
 - Indicate legal name as it appears with the Social **Security Administration** Office and must be the same name used to apply for Type 1 NPI
 - Indicate other name, date of birth and Social Security Number





SECTION 2: PERSONAL	LIDENTIFYIN	d INFOR	anire i i i		
A. INDIVIDUAL INFORMATIO	N				
The provider's name, date of	birth, and social	security r	number must mate	h his/her social se	ecurity record.
First Name	Middle Initial	Last Name			Jr., Sr., M.D., etc.
Other Name, First	Middle Initial	Last Name			Jr., Sr., M.D., etc.
Type of Other Name	Professional Nam	e 🗆 Other	(Describe):		
Social Security Number (SSN)	Date of Birth (m	middlyggyi		Gender	
				☐ Male ☐ Female	
Medicare Identification Number (PI	IAN) (if issued)	National Pr	rovider Identifier (NPI)	(Type 1 - Individual)	
Medical or other Professional School	ol (Training Institutio	n, if non-MC	9	Year of Graduation (inno
2. Active Certification Inform	nation	Date (mmidd		State Where Issued	
 Active Certification Inform Please note: for physicians a certification relating to your if no certification is associaty, as applicable. If yo issued" data field. 	nation nd non-physician primary specialt ed with your prin su are certified b	n practition ty as you w mary speci	ners with multiple vill report in secti- ialty, report certifi	e certifications, re on 2F or 2G (belo ication relevant t	w), as applicable. o your secondary
2. Active Certification Inform Please note: for physicians a certification relating to your if no certification is associate specialty, as applicable. If yo issued" data field. ☐ Certification Not Applicable.	nation nd non-physician primary specialt ed with your prin su are certified b	n practition ty as you w mary speci	ners with multiple will report in secti- alty, report certifi al entity, put the	e certifications, re on 2F or 2G (belo cation relevant t word "all" in the	w), as applicable. o your secondary
2. Active Certification Inform Please note: for physicians a certification relating to your if no certification is associate specialty, as applicable. If yo issued" data field. ☐ Certification Not Applicable.	nation nd non-physician primary specials ed with your prin su are certified b	n practition ty as you w mary speci	ners with multiple vill report in secti- ialty, report certifi	e certifications, re on 2F or 2G (belo cation relevant t word "all" in the	w), as applicable. o your secondary
 Active Certification Inform Please note: for physicians a certification relating to your if no certification is associate specialty, as applicable. If yo Issued" data field. Certification Not Applicable Certification Number 	nation nd non-physicial primary specials ed with your pri su are certified b	n practition ty as you w mary speci	ners with multiple will report in secti- alty, report certifi al entity, put the	e certifications, re on 2F or 2G (belo cation relevant t word "all" in the	w), as applicable. o your secondary
2. Active Certification Inform Please note: for physicians a certification relating to your fin ocertification is associate specialty, as applicable. If yo issued" data field. Certification Not Applicable Certification Number Certifying Entry Opecialty Board, 5 3. Drug Enforcement Agency	nation nd non-physicial primary special ed with your priv su are certified b le itats, Other) (DEA) Registrat	n practition ly as you v mary speci y a nation	ners with multiple will report in section alty, report certifical entity, put the "Mective Date (multi- State Where Issued"	e certifications, re on 2F or 2G (belo cation relevant t word "all" in the	w), as applicable. o your secondary
2. Active Certification Inform Please note: for physicians a certification relating to your if no certification is associate specialty, as applicable. If yo Issued* data field. ☐ Certification Not Applicable Certification Number Certifying Intity Epicalty Board, 5 3. Drug Enforcement Agency	nation nd non-physicial primary special ed with your pri su are certified b le tate, Other) (DEA) Registrat licable	n practition y as you v mary speci y a nation	ners with multiple will report in secti alty, report certifi al entity, put the ' "Effective Date (mmid State Where Issued"	e certifications, re on 2F or 2G fibel cation relevant t word "all" in the	w), as applicable. o your secondary
2. Active Certification Inform Please note: for physicians a certification relating to your fin ocertification is associate specialty, as applicable. If yo issued" data field. Certification Not Applicable Certification Number Certifying Entry Opecialty Board, 5 3. Drug Enforcement Agency	nation nd non-physicial primary special ed with your pri su are certified b le tate, Other) (DEA) Registrat licable	n practition ly as you v mary speci y a nation	ners with multiple will report in secti alty, report certifi al entity, put the ' "Effective Date (mmid State Where Issued"	e certifications, re on 2F or 2G (belo cation relevant t word "all" in the	w), as applicable. o your secondary
2. Active Certification Inform Please note: for physicians a certification relating to your if no certification is associate specialty, as applicable. If yo Issued* data field. ☐ Certification Not Applicable Certification Number Certifying Intity Epicalty Board, 5 3. Drug Enforcement Agency	nation nd non-physicial primary special ed with your priv su are certified b le itans, Other) (DEA) Registrat licable [ffective]	n practition y as you v mary speci y a nation	ners with multiple will report in secti alty, report certifi al entity, put the ' "Effective Date (mmid State Where Issued"	e certifications, re on 2F or 2G fibel cation relevant t word "all" in the	w), as applicable. o your secondary
2. Active Certification Inform Please note: for physicians a certification relating to your fin ocertification is associate specialty, as applicable. If yo issued" data field. ☐ Certification Not Applicable Certification Number Certifying Entity (Specialty Board, 3 3. Drug Enforcement Agency ☐ DEA Registration Number CERTIFICATION Number C. NEW PATIENT INFORMATION	nation nd non-physicia primary special ed with your priv us are certified b le tass, Other) (DEA) Registrat licable [Mestive]	n practition y as you v mary speci y a nation	ners with multiple will report in secti alty, report certifi al entity, put the ' "Effective Date (mmid State Where Issued"	e certifications, re on 2F or 2G fibel cation relevant t word "all" in the	w), as applicable. o your secondary
2. Active Certification Inform Please note: for physicians a certification relating to your fine certification is associate specialty, as applicable. If yo Issued" data field. ☐ Certification Not Applicable Certification Number Certifying Intity Opecalty Board, 3 3. Drug Enforcement Agency ☐ DEA Registration Number C NEW PATIENT INFORMATION OF ACCEPTING NEW PATIENT INFORMATION Accepting New Patient Statu	nation nd non-physicial primary special d with your prin u are certified b le tate, Other) (DEA) Registrat licable (Mextive)	n practition y as you v mary specify y a nation ion Inform Date (medida	ners with multiple will report in set in alty, report certifi all entity, put the ' [Effective Date (mmid State Where Issued* hadion	e certifications, re on 2F or 2G (below cation relevant to word "all" in the (9)999)	w), as applicable. o your secondary
If no certification is associate specialty, as applicable, if yo Issued" data field. Certification Not Applicable Certification Number Certifying Entry (Specialty Board, 5 3. Drug Enforcement Agency DEA Registration Not Appl DEA Registration Number	nation and non-physicial primary specials de with your pris us are certified b le (DEA) Registrat licable (Restive) (ON) us: (optional) ated in the Medi	n practition y as you v mary specie y a nation ion Inform Date (medida care Physic	ners with multiple vill report in section aldry, report certifical entity, put the Effective Date (mmid State Where Issued* action Fyggy) Sian Compare Dire	e certifications, re on 2F or 2G (below cation relevant to word "all" in the (9)999)	w), as applicable. o your secondary
2. Active Certification Inform Please note: for physicians a certification relating to your find certification is associate specialty, as applicable. If yo issued" data field. Certification Not Applicable Certification Number Certifying Entity (Specialty Board, 5 3. Drug Enforcement Agency DEA Registration Not Appl DEA Registration Number C. NEW PATIENT INFORMATI Accepting New Patient Statu Your response will be annoted.	nation and non-physicial primary specials de with your pris us are certified b le (DEA) Registrat licable (Restive) (ON) us: (optional) ated in the Medi	n practition y as you v mary specie y a nation ion Inform Date (medida care Physic	ners with multiple vill report in section aldry, report certifical entity, put the Effective Date (mmid State Where Issued* action Fyggy) Sian Compare Dire	e certifications, re on 2F or 2G (below cation relevant to word "all" in the (9)999)	w), as applicable. o your secondary

- B: License/Certification /Registration Information
 - Check box if section does not apply, otherwise furnish information
 - National Certifications, indicate "all" in the box "State Where Issued"





A INDIVIDUAL INFORMATION The provider's name, date of birth, and social security number must match his/her social security record. First Name Middle Initial Last Name Ir., Sr., M.D., etc.						
First Name Middle Initial Last Name Jr., Sr., M.D., esc.		th and social	nacurity r	umber must mater	h biother excial sur	sourity record
Other Name, First Middle Initial Last Name				numper must mate	in mismer social se	
Type of Other Name □ Former or Maiden Name □ Professional Name □ Other (Describe): □ Gender □ Maide □ Famalie Medicare Identification Number (PFAN) (if issued) Medicare Identification Number (Training Institution, if non-MG) Wear of Graduation (yyyy) Medicare Identification Number (Training Institution, if non-MG) Network (Institution) Medicare Identification Number (Training Institution, if non-MG) Network (Institution) Medicare Identification Information (Institution) License Number (Institution) Institution Information Please note: for physicians and non-physician practitioners with multiple certifications, report the active certification relating to your primary specialty, respect tertification relevant to your secondary specialty as you will report in section 2F or 2G (below), as application is associated with your primary specialty, respect tertification relevant to your secondary specialty, as applicable. If no certification is associated with your primary specialty, respect tertification relevant to your secondary specialty, as applicable. If no certification is associated with your primary specialty, respect tertification relevant to your secondary specialty, as applicable. If no certification Not Applicable Define Certification Not Applicable Define Certification Not Applicable Certification Not Applicable Define Certification Not Applicable	i. name	MINOR HILLS	Lan. Marin			2,2,40,40
Former or Maiden Name	her Name, First	Middle Initial	Last Name			Jr., Sr., M.D., etc.
Date of Birth (mmiddlyggy) Gender Make Female	ype of Other Name					
Medicare Identification Number (PIAN) (if issued) Medicare Identification Number (PIAN) (if issued) Medical or other Professional School (Training Institution, if non-MC) Medical or other Professional School (Training Institution, if non-MC) Medical or other Professional School (Training Institution, if non-MC) **Rear of Graduation (1999) **Bear of Gradua				(Describe):		
Medicare Identification Number (PTAN) (if issued) Medical or other Professional School (Training Institution, if non-MC9) Medical or other Professional School (Training Institution, if non-MC9) Medical or other Professional School (Training Institution, if non-MC9) Medical or other Professional School (Training Institution, if non-MC9) Medical or other Professional School (Training Institution, if non-MC9) Medical or other Professional School (Training Institution, if non-MC9) Medical or other Professional School (Training Institution, if non-MC9) Medical or other Professional School (Training Institution) Medical or other Profession Information Medical or other Profession Information Medical or other Profession Information Medical or other Profession Information Medical or other Profession Information Medical or other Profession Information Medical or o	cial Security Number (SSN)	Date of Birth (m)	niddlyggyl			
Medical or other Professional School (Training Institution, if non-MC) Rear of Graduation (1999)	edicare Identification Number (PTAN	(if inceed)	[National B	moder Identifier (NR)		
B. LICENSE/CERTIFICATION/REGISTRATION INFORMATION Complete the appropriate subsection(s) below for your primary specialty type as you will report in section (a) below, as applicable. If no subsection is associated with your primary specialty, report informat relevant to your secondary specialty, as applicable. 1. Active License Information License Not Applicable License Number [Mective Date (medidiyyyy) State Where lowed 2. Active Certification Information Please note: for physicians and non-physician practitioners with multiple certifications, report the active certification relating to your primary specialty, as you will report in section 25 or 25 (below), as applicable if no certification is associated with your primary specialty, report certification nelevant to your seconds specialty, as applicable. If you are certified by a national entity, put the word "all" in the "State Where Issued" data field. Certification Not Applicable Certification Not Applicable Certification Not Applicable State, Other) 3. Drug Enforcement Agency (DEA) Registration Information DEA Registration Not Applicable	totale totalistation number of their	in money	400000	Origin Springer (Fr)	Lifter 1 - Houseons	
Complete the appropriate subsection(s) below for your primary specialty type as you will report in sectio 2G or 2M below, as applicable. If no subsection is associated with your primary specialty, report informat relevant to your secondary specialty, as applicable. 1. Active License Information □ License Not Applicable □ License Not Applicable □ License Not Applicable □ License Not Explication Information Please note: for physicians and non-physician practitioners with multiple certifications, report the active certification relating to your primary specialty as you will report in section 2F or 2G (below), as applicable if no certification is associated with your primary specialty, report certification relevant to your second; specialty, as applicable. If you are certified by a national entity, put the word "all" in the "State Where Issued" data field. □ Certification Not Applicable	edical or other Professional School (7	raining Institutio	n, if non-MC	,	Year of Graduation (inani)
2. Active Certification Information Please note: for physicians and non-physician practitioners with multiple certifications, report the active certification relating to your primary specialty as you will report in section 2F or 2G (below), as application is associated with your primary specialty, respect certification relevant to your seconds specialty, as applicable. If you are certified by a national entity, put the word "all" in the "State Where Issued" data field. □ Certification Not Applicable □ Certification Not Applicable □ Certification Number □ Certifying Entity (Specialty Board, State, Other) □ DEA Registration Not Applicable	Active License Information	iaity, as applic	cable.			
Please note: for physicians and non-physician practitioners with multiple certifications, report the active certification relating to your primary specialty as you will report in section 2F or 2G (below), as application is associated with your primary specialty, report certification relevant to your seconds specialty, as applicable. If you are certified by a national entity, put the word "all" in the "State Where Issued" data field. Certification Not Applicable Certification Number Certifying Entity Specialty Board, State, Other) 3 State Where Issued* 3. Drug Enforcement Agency (DEA) Registration Information	ense Number	[Mective	Date (mm/dd	[max/l	State Where board	
Please note: for physicians and non-physician practitioners with multiple certifications, report the active certification relating to your primary specialty as you will report in section 2F or 2G (below), as application is associated with your primary specialty, report certification relevant to your seconds specialty, as applicable. If you are certified by a national entity, put the word "all" in the "State Where Issued" data field. Certification Not Applicable Certification Not Applicable Certification Not Decision (State, Other) State Where Issued* 3. Drug Enforcement Agency (DEA) Registration Information D6(A Registration Not Applicable				33334	state where touco	
Certification Number [Effective Date (mm/dd/yyyy) Certifying Entity (Specialty Board, State, Other) 3. Drug Enforcement Agency (DEA) Registration Information DEA Registration Not Applicable		on				
Certifying Entity (Specialty Board, State, Other) 3. Drug Enforcement Agency (DEA) Registration Information D () () () () () () () () () () () () ()	ease note: for physicians and rtification relating to your pri no certification is associated v ecialty, as applicable. If you a used" data field.	on non-physiciar mary specialt with your prir	practition y as you v	ners with multiple vill report in secti- alty, report certifi	e certifications, re on 2F or 2G (belo ication relevant to	w), as applicable. o your secondary
Drug Enforcement Agency (DEA) Registration Information DI(A Registration Not Applicable	ease note: for physicians and rtification relating to your pri no certification is associated v ecialty, as applicable. If you a used" data field. Certification Not Applicable	on non-physiciar mary specialt with your prir	practition y as you v	ners with multiple vill report in secti alty, report certifi al entity, put the	e certifications, re on 2F or 2G (belo cation relevant to word "all" in the	w), as applicable. o your secondary
□ DEA Registration Not Applicable	ease note: for physicians and rtification relating to your pri no certification is associated v ecialty, as applicable. If you a used" data field. Certification Not Applicable	on non-physiciar mary specialt with your prir	practition y as you v	ners with multiple vill report in secti alty, report certifi al entity, put the	e certifications, re on 2F or 2G (belo cation relevant to word "all" in the	w), as applicable. o your secondary
	ease note: for physicians and rtification relating to your pri no certification is associated v ecialty, as applicable. If you a used" data field. Certification Not Applicable estification Number	on non-physiciar mary specialt with your pris re certified by	practition y as you v	ners with multiple vill report in secti alty, report certifi al entity, put the	e certifications, re on 2F or 2G (belo cation relevant to word "all" in the	w), as applicable. o your secondary
DEA Registration Number (Rective Date (moddsl)9999) State Where Issued	ease note: for physicians and rtification relating to your pri no certification is associated ecialty, as applicable, if you a used "data field. Certification Not Applicable retification Number ersifying Entity Opecialty Board, State Drug Enforcement Agency (D	on non-physiciar mary specialt with your prin re certified by , Other)	n practition y as you v nary speci y a nation	ners with multiple vill report in secti- alty, report certifi- al entity, put the [Mective Date (modd State Where Issued*	e certifications, re on 2F or 2G (belo cation relevant to word "all" in the	w), as applicable. o your secondary
	ease note: for physicians and rtification relating to your pri no certification is associated ecialty, as applicable. If you a used data field. Certification Not Applicable retification Number retifying Entity (Specialty Board, State Drug Enforcement Agency (D DEA Registration Not Applica	on non-physiciar mary specialt with your prin re certified by , Other) EA) Registrati ble	n practition y as you v mary speci y a nation	ners with multiple vill report in secti- alty, report certifi- al entity, put the "Effective Date (ministration of State Where laused" nation	e certifications, re on 2F or 2G (belo) cation relevant to word "all" in the	w), as applicable. o your secondary
C. NEW PATIENT INFORMATION	ease note: for physicians and rtification relating to your pri no certification is associated ecialty, as applicable. If you a used data field. Certification Not Applicable retification Number retifying Entity (Specialty Board, State Drug Enforcement Agency (D DEA Registration Not Applica	on non-physiciar mary specialt with your prin re certified by , Other) EA) Registrati ble	n practition y as you v mary speci y a nation	ners with multiple vill report in secti- alty, report certifi- al entity, put the "Effective Date (ministration of State Where laused" nation	e certifications, re on 2F or 2G (belo) cation relevant to word "all" in the	w), as applicable. o your secondary
Accepting New Patient Status: (optional) Your response will be annotated in the Medicare Physician Compare Directory.	ease note: for physicians and rtification relating to your pri no certification is association is associated ecialty, as applicable, if you a used "data field. Certification Not Applicable errification Number errifying Entity Opecialty Board, State Drug Enforcement Agency (D DEA Registration Not Applica IA Registration Number	on non-physiciar mary specialt with your priere certified by , Other) EA) Registratible Effective (n practition y as you v mary speci y a nation	ners with multiple vill report in secti- alty, report certifi- al entity, put the "Effective Date (ministration of State Where laused" nation	e certifications, re on 2F or 2G (belo) cation relevant to word "all" in the	w), as applicable. o your secondary
Are you currently accepting new Medicare patients? ☐ Yes ☐ No	ease note: for physicians and rtification relating to your pri no certification is association is association in association in association is associated attained. Certification Not Applicable retification Number retifying Entity (Specialty Board, State Drug Enforcement Agency (DDEA Registration Not Applica (A Registration Number New PATIENT INFORMATION topping New Patient Status: (on non-physician many specialt with your prise certified by Other) EA) Registratible (Hective (n practition y as you v nary speci y a nation ion Inform Date (medidi	ners with multiple vill report in secti alty, report certifi al entity, put the "Effective Date (mmis State Where laued" nation	e certifications, re on 26 Debit cation relevant to word "all" in the dippys!	w), as applicable. o your secondary

- C: New Patient Information
 - Mark "yes" or "no" (optional)





Part B

D. CORRESPONDENCE MAILING ADD	RESS			
This is the address where correspond		ent to you by your de	signated MAC	This address cannot be
a billing agent or agency's address o				
If you are reporting a change to you any current Correspondence Mailing			check the box	below. This will replace
□ Change	71001035 011 11			
Attention (optional)				
Correspondence Mailing Address Line 1 (P.O.	Box or Street Na	me and Number		
Correspondence Mailing Address Line 2 (Suite	e, Room, Apt. #, e	etc.)		
City/Town		State		ZIP Code + 4
Telephone Number Of confinite	F Nob Gf		IF well Address	Grandina III
Telephone Number (if applicable)	Fax Number (if a	ipplicable)	E-mail Address	л аррисавие)
E. MEDICAL RECORD CORRESPONDE	NCE ADDRESS			
This is the address where the medica			at to the provid	ler listed in section 2A
by your designated MAC. This addre- company address.				
☐ Check here if your Medical Record Address in section 2D (above) and			e mailed to yo	ur Correspondence
If you are reporting a change to you replace any current Medical Record (Address, check	the box below. This will
☐ Change				
Attention (optional)				
Medical Record Correspondence Address Line	1 (P.O. Box or St	reet Name and Number)		
Medical Record Correspondence Address Line	2 (Suite, Room, i	Apt. #, etc.)		
City/Town		State		ZIP Code + 4
Telephone Number (if applicable)	Fax Number (if a	pplicable)	E-mail Address	(if applicable)
		,,,		,,,,,,,,,,,,,,,,,,,,,,,,,,,,,,,,,,,,,,,
F. RESIDENT INFORMATION				
NOTE: Resident is defined as an indi	idual who na	rticipator in an appro	and modical ro	ridency program
NOTE: Resident is defined as an indiv 1. Provide the name and address of t				sidency program.
Provide the name and address of the Name of Hospital or Facility	ine nospital/fa	cinty where you are a	resident.	
name of rospital of racing				
Street Address				
City/Town		State		ZIP Code + 4
			1 354 4	TYES TIN
Are the services that you render a your requirements for graduation				LI YES LIN

- D: Correspondence Mailing Address
 - Provide correspondence address to directly contact applicant
 - Cannot be a billing agency or a medical management company address
 - If reporting a change, select the "change" box





D. CORRESPONDENCE MAILING A	DDRESS			
This is the address where correspo				This address cannot be
a billing agent or agency's addres		_	-	
If you are reporting a change to y any current Correspondence Maili			ss, check the box	below. This will replace
☐ Change				
Attention (optional)				
Correspondence Mailing Address Line 1 (i	O. Box or Street Na	me and Number)		
Correspondence Mailing Address Line 2 (5	Cuita Dana Ant B	-4-1		
Correspondence Mailing Address Line 2 (3	uite, noom, Apt. #, (etc)		
City/Town		State		ZIP Code + 4
Telephone Number (if applicable)	Fax Number (if a	applicable)	E-mail Address (f applicable)
•		.,		,,
E. MEDICAL RECORD CORRESPON	DENCE ADDRESS			
This is the address where the med			cont to the provid	or listed in costion 2A
by your designated MAC. This add company address.				
Check here if your Medical Rec Address in section 2D (above) a			d be mailed to you	r Correspondence
of you are reporting a change to y replace any current Medical Recor			e Address, check t	he box below. This will
☐ Change				
Attention (optional)				
Medical Record Correspondence Address	line 1 (PO Box or St	reet Name and Number	1	
			,	
Medical Record Correspondence Address	Line 2 (Suite, Room,	Apt. #, etc.)		
City/Town		State		ZIP Code + 4
Telephone Number (if applicable)	Fax Number (if a	applicable)	E-mail Address (if applicable)
F. RESIDENT INFORMATION				
	disidual subo pa	rticipates in an app	proved medical res	idency program.
NOTE: Resident is defined as an ir	idividual willo pa			
			re a resident.	
1. Provide the name and address			re a resident.	
Provide the name and address of Name of Hospital or Facility			re a resident.	
Provide the name and address of Name of Hospital or Facility			re a resident.	
Provide the name and address of Name of Hospital or Facility Street Address			re a resident.	ZIP Code + 4
NOTE: Resident is defined as an ir 1. Provide the name and address of Name of Hospital or Facility Street Address City/Town	of the hospital/fa	scility where you ar		
Provide the name and address of Name of Hospital or Facility Street Address	of the hospital/fa	State /facility shown in s	ection 2F1 part of	ZIP Code + 4

- E: Medical Record Correspondence Address
 - Check box if same as correspondence address
 - Provide medical records correspondence address to directly contact applicant
 - Cannot be a billing agency or a medical management company address





D. CORRESPONDENCE MAILING A	DDRESS			
This is the address where correspo a billing agent or agency's addres				. This address cannot be
If you are reporting a change to y any current Correspondence Maili			s, check the box	below. This will replace
☐ Change				
Attention (optional)				
Correspondence Mailing Address Line 1 (P.O. Box or Street Na	me and Number)		
Correspondence Mailing Address Line 2 (Suite, Room, Apt. 4,	etc.)		
City/Town		State		ZIP Code + 4
Telephone Number (if applicable)	Fax Number (if a	applicable)	E-mail Address	(if applicable)
E. MEDICAL RECORD CORRESPON	DENCE ADDRESS	;		
This is the address where the med by your designated MAC. This add company address.				
☐ Check here if your Medical Rec		nce Address should	be mailed to vo	ur Correspondence
Address in section 2D (above) a	and skip this sect		,	
Address in section 2D (above) a If you are reporting a change to y	our Medical Rec	ion. ord Correspondence		
Address in section 2D (above) a If you are reporting a change to y replace any current Medical Reco	our Medical Rec	ion. ord Correspondence		
Address in section 2D (above) : If you are reporting a change to y replace any current Medical Recor Change	our Medical Rec	ion. ord Correspondence		
Address in section 2D (above) is If you are reporting a change to y replace any current Medical Recor Change Attention (optional)	your Medical Rec rd Corresponden	ion. ord Correspondence ce Address on file.		
Address in section 2D (above) is If you are reporting a change to y replace any current Medical Recor Change Attention (optional)	your Medical Rec rd Corresponden	ion. ord Correspondence ce Address on file.		
Address in section 2D (above) is If you are reporting a change to y replace any current Medical Recor Change Attention (optional) Medical Record Correspondence Address	your Medical Rec rd Corresponden	ion. ord Correspondence ce Address on file. reet Name and Number)		
Address in section 2D (above) is If you are reporting a change to y replace any current Medical Recor Change Attention (optional) Medical Record Correspondence Address	your Medical Rec rd Corresponden	ion. ord Correspondence ce Address on file. reet Name and Number)		
Address in section 2D (above) is If you are reporting a change to y replace any current Medical Recor Change Attention (optional) Medical Record Correspondence Address Medical Record Correspondence Address	your Medical Rec rd Corresponden	ion. ord Correspondence ce Address on file. reet Name and Number)		
Address in section 2D (above) is If you are reporting a change to y replace any current Medical Recor Change Attention (optional) Medical Record Correspondence Address Medical Record Correspondence Address City/Town	your Medical Rec rd Corresponden	ion. ord Correspondence ce Address on file. reet Name and Number) Apt. 8, etc.)		the box below. This will
Address in section 2D (above) is If you are reporting a change to y replace any current Medical Recor Change Attention (optional) Medical Record Correspondence Address Medical Record Correspondence Address City/Town	your Medical Rec rd Corresponden Corresponden Line 1 (RO. Box or St Line 2 (Suite, Room,	ion. ord Correspondence ce Address on file. reet Name and Number) Apt. 8, etc.)	Address, check	the box below. This will
Address in section 2D (above) is If you are reporting a change to y replace any current Medical Recor Change Attention (optional) Medical Record Correspondence Address Medical Record Correspondence Address City/Town Telephone Number (if applicable)	your Medical Rec rd Corresponden Corresponden Line 1 (RO. Box or St Line 2 (Suite, Room,	ion. ord Correspondence ce Address on file. reet Name and Number) Apt. 8, etc.)	Address, check	the box below. This will
Address in section 2D (above) is If you are reporting a change to y replace any current Medical Recor Change Attention (optional) Medical Record Correspondence Address Medical Record Correspondence Address City/Town Telephone Number (if applicable) F. RESIDENT INFORMATION	your Medical Rec rd Corresponden Line 1 (RO. Box or St Line 2 (Suite, Room, Fax Number (if 4)	ion. ord Correspondence ce Address on file. reet Name and Number) Apt. 8, etc.) State State	Address, check	ZIP Code + 4
Address in section 2D (above) is If you are reporting a change to y replace any current Medical Recor Change Attention (optional) Medical Record Correspondence Address Medical Record Correspondence Address Cityflown Telephone Number (if applicable) F. RESIDENT INFORMATION NOTE: Resident is defined as an in	your Medical Rec rd Corresponden Line 1 (RO. Box or St. Line 2 (Suite, Room, Fax Number (if s	ion. ord Correspondence ce Address on file. reet Name and Number) Apt. 8, etc.) State speplicable)	Address, check E-mail Address oved medical re	ZIP Code + 4
Address in section 2D (above) is If you are reporting a change to y replace any current Medical Recor Change Attention (optional) Medical Record Correspondence Address Medical Record Correspondence Address City/Town Telephone Number (if applicable) F. RESIDENT INFORMATION NOTE: Resident is defined as an in 1. Provide the name and address	your Medical Rec rd Corresponden Line 1 (RO. Box or St. Line 2 (Suite, Room, Fax Number (if s	ion. ord Correspondence ce Address on file. reet Name and Number) Apt. 8, etc.) State speplicable)	Address, check E-mail Address oved medical re	ZIP Code + 4
Address in section 2D (above) is If you are reporting a change to y replace any current Medical Recor Change Attention (optional) Medical Record Correspondence Address Medical Record Correspondence Address City/Town Telephone Number (if applicable) F. RESIDENT INFORMATION NOTE: Resident is defined as an in 1. Provide the name and address	your Medical Rec rd Corresponden Line 1 (RO. Box or St. Line 2 (Suite, Room, Fax Number (if s	ion. ord Correspondence ce Address on file. reet Name and Number) Apt. 8, etc.) State speplicable)	Address, check E-mail Address oved medical re	ZIP Code + 4
Address in section 2D (above) is If you are reporting a change to y replace any current Medical Recor Change Attention (optional) Medical Record Correspondence Address Medical Record Correspondence Address City/Town Telephone Number (if applicable) F. RESIDENT INFORMATION NOTE: Resident is defined as an in 1. Provide the name and address	your Medical Rec rd Corresponden Line 1 (RO. Box or St. Line 2 (Suite, Room, Fax Number (if s	ion. ord Correspondence ce Address on file. reet Name and Number) Apt. 8, etc.) State speplicable)	Address, check E-mail Address oved medical re	ZIP Code + 4
Address in section 2D (above) is if you are reporting a change to y replace any current Medical Recor Change Attention (optional) Medical Record Correspondence Address Medical Record Correspondence Address City/Town Telephone Number (if applicable) F. RESIDENT INFORMATION NOTE: Resident is defined as an ir 1. Provide the name and address Name of Hospital or Facility Street Address	your Medical Rec rd Corresponden Line 1 (RO. Box or St. Line 2 (Suite, Room, Fax Number (if s	ion. ord Correspondence ce Address on file. reet Name and Number) Apt. 8, etc.) State speplicable)	Address, check E-mail Address oved medical re	ZIP Code + 4
Address in section 2D (above) is If you are reporting a change to y replace any current Medical Recor Change Attention (optional) Medical Record Correspondence Address Medical Record Correspondence Address City/Town Telephone Number (if applicable) F. RESIDENT INFORMATION NOTE: Resident is defined as an ir 1. Provide the name and address: Name of Hospital or Facility Street Address City/Town	your Medical Rec rd Corresponden Line 1 (RO. Box or St Line 2 (Suite, Room, Fax Number (if s hadividual who pa of the hospital/fa	ion. ord Correspondence ce Address on file. reet Name and Number) Apt. 8, etc.) State State orticipates in an appr scility where you are	E-mail Address oved medical re a resident.	ZIP Code + 4 Sidency program.
Address in section 2D (above) is If you are reporting a change to y replace any current Medical Recor Change Attention (optional) Medical Record Correspondence Address Medical Record Correspondence Address City/Town Telephone Number (if applicable) F. RESIDENT INFORMATION NOTE: Resident is defined as an ir 1. Provide the name and address Name of Hospital or Facility	your Medical Recrd Corresponden Line 1 (RO. Box or St. Line 2 (Suite, Room, Fax Number (if a	ion. ord Correspondence ce Address on file. reet Name and Number) Apt. 8, etc.) State papilicable) reticipates in an appr scility where you are	Address, check E-mail Address oved medical re a resident.	ZIP Code + 4 Sidency program.

- F: Resident Information
 - Section should not apply during revalidation





F. RESIDENT INFORMATION (Conti	nuea)	
,	other facilities or practice locations?	
If YES, you must report these p	ractice locations in section 4B and/or	
	r in any of the practice locations you t of your requirements for graduation	
	l/facility reported in section 2F1 above of your training in the non-hospital/f	
G. PHYSICIAN SPECIALTY		
	nd all secondary specialty(s) below u	sing:
P=Primary S=Secondary		
and submit a separate CMS-855I a	ecialty. If you have multiple primary pplication for each primary specialty. all federal and state requirements fo	You may select multiple secondary
Addiction Medicine	Hematology/Oncology	Osteopathic Manipulative
Advanced Heart Failure	Hematopoietic Cell	Medicine
and Transplant Cardiology	Transplantation and Cellular Therapy	Otolaryngology
Allergy/Immunology	Hospice/Palliative Care	Pain Management
Anesthesiology	Hospitalist	Pathology
Cardiac Electrophysiology	Infectious Disease	Pediatric Medicine
Cardiac Surgery	Intectious Disease	Peripheral Vascular Disease
Cardiovascular Disease (Cardiology)	Internal Medicine Interventional Cardiology	Physical Medicine and Rehabilitation
Chiropractic	Interventional Pain	Plastic and Reconstructive
Colorectal Surgery	Management	Surgery
(Proctology)	Interventional Radiology	Podiatry
Critical Care (Intensivists)	Maxillofacial Surgery	Preventive Medicine
Dentist	 Medical Genetics and 	Psychiatry
Dermatology	Genomics	Pulmonary Disease
Diagnostic Radiology	Medical Oncology	Radiation Oncology
Emergency Medicine	Medical Toxicology	Rheumatology
Endocrinology	Nephrology	Sleep Medicine
Family Medicine	Neurology	Sports Medicine
Gastroenterology	Neuropsychiatry	Surgical Oncology
General Practice	Neurosurgery	☐ Thoracic Surgery
General Surgery	Nuclear Medicine	Undersea and Hyperbaric
Geriatric Medicine	Obstetrics/Gynecology	Medicine
Geriatric Psychiatry	Ophthalmology	Urology
Gynecological Oncology	Optometry	☐ Vascular Surgery
Hand Surgery	Oral Surgery	Undefined Physician Specialty
Hematology	Orthopedic Surgery	(Specify):

- F: Resident Information (continues)
 - Section should not apply during revalidation





F. RESIDENT INFORMATION (Contin	nued)		
3. Do you also render services at o	other facilities or practice lo	ations?	□YES □NO
If YES, you must report these pr	actice locations in section 4B	and/or section 4F.	
4. Are the services that you render section 4B and/or section 4F par program?	t of your requirements for g	raduation from a residency	□YES □ NO
If YES, has the teaching hospital or substantially all of the costs of			□YES □NO
G. PHYSICIAN SPECIALTY			
Designate your primary specialty a	nd all secondary specialty(s) l	pelow using:	
P=Primary S=Secondary			
You can only select one primary sp and submit a separate CMS-855I ap specialties. A physician must meet	pplication for each primary sp	pecialty. You may select multip	le secondary
Addiction Medicine	Hematology/Oncolo		1anipulative
Advanced Heart Failure	Hematopoietic Cell	Medicine	
and Transplant Cardiology	Transplantation and Cellular Therapy	=	
Allergy/Immunology		Pain Manager	nent
Anesthesiology	Hospice/Palliative Ca	ratifology	
Cardiac Electrophysiology	Hospitalist	Pediatric Med	
Cardiac Surgery	Infectious Disease	Peripheral Vas	
Cardiovascular Disease (Cardiology)	Internal Medicine Interventional Cardi	Physical Medic	
Chiropractic	Interventional Pain Management	Plastic and Re	
Colorectal Surgery (Proctology)	Interventional Radio	_	
Critical Care (Intensivists)	Maxillofacial Surger	= -	dicine
Dentist	Medical Genetics an		dicine
Dermatology	Genomics	Pulmonary Dis	ease
Diagnostic Radiology	Medical Oncology	Radiation One	
Emergency Medicine	Medical Toxicology	Rheumatolog	37
Endocrinology	Nephrology	Sleep Medicin	
Family Medicine	Neurology	Sports Medicin	
Gastroenterology	Neuropsychiatry	Surgical Onco	
General Practice	Neurosurgery	Thoracic Surge	
General Surgery	Nuclear Medicine	Undersea and	
Geriatric Medicine	Obstetrics/Gynecolo	gy Medicine	
Geriatric Psychiatry	Ophthalmology	Urology	
Gynecological Oncology	Optometry	☐ Vascular Surge	ery
Hand Surgery	Oral Surgery	Undefined Ph	ysician Specialty
Hematology	Orthopedic Surgery	(Specify):	

- G: Physician Specialty
 - Select a primary specialty (designated with a "P")
 - you may select multiple secondary specialties (designated with "S")
 - Must meet all federal and state requirements for specialty selected





H. ELIGIBLE PROFESSIONAL OR OTH	HER NON-PHYSICIAN	SPECIALTY TYPE		
If you are an eligible professional, o	check the appropriat	te box below to ind	icate your specialt	y.
All individuals must meet specific li information concerning the specific				
Check only one of the following: If submit a separate CMS-8551 applica				t complete and
☐ Anesthesiology Assistant ☐ Certified Nurse Midwife (CNM) ☐ Certified Registered Nurse Anest ☐ Certified Clinical Nurse Specialist ☐ See section 21)		☐ Physical Therap (See section 2K☐ Physician Assist☐ Psychologist, C☐) ant (See section 2 inical (See section	2J)
(See section 2L) Clinical Social Worker		 □ Psychologist Bil □ Qualified Audio 		y (See section 2J2)
Mass Immunization Roster Biller	(See section 2L)	☐ Qualified Speed		ologist
☐ Nurse Practitioner (See section 2	L)	☐ Registered Die		_
☐ Occupational Therapist In Private (See section 2K)	e Practice	Undefined Non (Specify):	-Physician Practitio	
I. PHYSICIAN ASSISTANT (PA) INFO	RMATION			
 Physician Assistants: Establishing Complete this section if you are a F 			t arrangement(s).	
EMPLOYER'S NAME	OF EMPLOYMENT	EMPLOYER'S PTAN (If Issued)	EMPLOYER'S NPI	EMPLOYER'S EIN
	1			

EFFECTIVE DATE

TERMINATION

3. Employer Terminating Employment Arrangement with One or More Physician Assistants Complete this section if you are a health care provider corporation formed by an individual, a single member LLC with an EIN, or a sole proprietor and you are discontinuing the employment arrangement of a PA(s). Health care provider corporations formed by an individual, single member LLC with an EIN, and sole

EFFECTIVE DATE

OF TERMINATION

proprietors must also complete section 4A1 with your organizational information.

EMPLOYER'S

PHYSICIAN ASSISTANT'S

EMPLOYER'S

EMPLOYER'S

- H: Eligible Professional or Other Nonphysician Specialty Type
 - Select one specialty
 - Must meet the licensing, educational, and work experience requirements



EMPLOYER'S NAME

PHYSICIAN ASSISTANT'S



☐ Certified Nurse Midwife (CNM) (See section 2K) ☐ Certified Registered Nurse Anesthetist (CRNA) ☐ Physician Assistant (See section 2I) ☐ Certified Clinical Nurse Specialist (CNS) ☐ Psychologist, Clinical (See section 2J) ☐ See section 2L) ☐ Psychologist Billing Independently (See section 2J)	H. ELIGIBLE PROFESSIONAL OR OT	HER NON-PHYSICIAN	SPECIALTY TYPE			
Information concerning the specific requirements for your specialty, contact your designated MAC. Check only one of the following: If you have multiple non-physician specialty types, you must complete and submit a separate CMS-8551 application for each non-physician specialty type. Anesthesiology Assistant Certified Nurse Midwife (CNM) Certified Registered Nurse Anesthetist (CRNA) Certified Clinical Nurse Specialist (CNS) (See section 2X) Certified Clinical Nurse Specialist (CNS) (See section 2X) Clinical Social Worker Mass Immunization Roster Biller (See section 2L) Nurse Practitioner (See section 2L) Occupational Therapist In Private Practice (See section 2X) In Physician Assistant (See section 2L) Nurse Practitioner (See section 2L) Physician Assistants: Establishing Employment Arrangement(s) EMPLOYER'S NAME EFFECTIVE DATE OF EMPLOYMENT OF EMPLOYER'S PTAN EMPLOYER'S E	If you are an eligible professional,	check the appropriat	e box below to ind	icate your s	pecialty	y.
Check only one of the following: If you have multiple non-physician specialty types, you must complete and ubmit a separate CMS-8551 application for each non-physician specialty type. Anesthesiology Assistant Certified Nurse Midwife (CNM) Certified Nurse Midwife (CNM) Certified Nurse Midwife (CNM) Certified Registered Nurse Assistants (CRNA) Certified Registered Nurse Assistants (CRNA) Certified Clinical Nurse Specialist (CNS) See section 2L) Certified Collinical Nurse Specialist (CNS) See section 2L) Cinical Social Worker Qualified Speech Language Pathologist Nurse Practitioner (See section 2L) Coupational Therapist In Private Practice See section 2N Certified Speech Language Pathologist Nurse Practitioner (See section 2L) Registered Dietitian or Nutrition Professional Undefined Non-Physician Practitioner Specialty (Specify): PHYSICIAN ASSISTANT (PA) INFORMATION 1. Physician Assistants: Establishing Employment Arrangement(s) Complete this section if you are a PA establishing your current employment arrangement(s). EMPLOYER'S NAME EFFECTIVE DATE OF EMPLOYMENT OF EMPLOYMENT TERMINATION 2. Physician Assistants: Terminating Employment Arrangement(s) EMPLOYER'S NAME EFFECTIVE DATE OF EMPLOYER'S PTAN (If Issued) BUDYER'S EMPLOYER'S EMPLOYE						
Amesthesiology Assistant	information concerning the specifi	c requirements for yo	our specialty, contac	t your desig	gnated	MAC.
Certified Nurse Midwife (CNM) (See section 2k) Physician Assistant (See section 2l) Qualified Speech Language Pathologist Registered Dietitian or Nutrition Professional Occupational Therapist In Private Practice Undefined Non-Physician Practitioner Specialty (Specify): Physician Assistants: Establishing Employment Arrangement(s) Specify): Physician Assistants: Establishing Employment Arrangement(s) Specify): Sp					ou mus	t complete and
Certified Registered Nurse Anesthetist (CRNA)	☐ Anesthesiology Assistant				te Pract	tice
Psychologist, Clinical (See section 2J) See section 2L) Psychologist Billing Independently (See section 2J) Clinical Social Worker Qualified Audiologist Mass Immunization Roster Biller (See section 2L) Qualified Speech Language Pathologist Nurse Practitioner (See section 2L) Qualified Speech Language Pathologist Qualified Speech Speech Speech Language Pathologist Qualified Speech Speech Speech Speech Speech Speech Speech					TI	
See section 2L)						•
□ Clinical Social Worker □ Qualified Audiologist □ Mass Immunization Roster Biller (See section 2L) □ Qualified Speech Language Pathologist □ Nurse Practitioner (See section 2L) □ Occupational Therapist In Private Practice □ Gee section 2K) □ Undefined Non-Physician Practitioner Specialty □ (Specify): □ PHYSICIAN ASSISTANT (PA) INFORMATION 1. Physician Assistants: Establishing Employment Arrangement(s) Complete this section if you are a PA establishing your current employment arrangement(s). EMPLOYER'S NAME □ EFFECTIVE DATE □ FEMPLOYMENT □ FEMPLOYER'S □		t (CNS)				
Nurse Practitioner (See section 2L)	☐ Clinical Social Worker					, ,
Undefined Non-Physician Practitioner Specialty (Specify):	☐ Mass Immunization Roster Biller	r (See section 2L)	☐ Qualified Speed	ch Languag	e Patho	ologist
(Specify):			_			
PHYSICIAN ASSISTANT (PA) INFORMATION 1. Physician Assistants: Establishing Employment Arrangement(s) Complete this section if you are a PA establishing your current employment arrangement(s). EMPLOYER'S NAME EFFECTIVE DATE OF EMPLOYMENT (If issued) 2. Physician Assistants: Terminating Employment Arrangement(s) Complete this section if you are a PA discontinuing a current employment arrangement(s). EMPLOYER'S NAME OF EMPLOYMENT TERMINATION EMPLOYER'S EMPLOYER'S		te Practice		-Physician P	ractitio	ner Specialty
1. Physician Assistants: Establishing Employment Arrangement(s) Complete this section if you are a PA establishing your current employment arrangement(s). EMPLOYER'S NAME EFFECTIVE DATE OF EMPLOYMENT OF EMPLOYMENT EMPLOYER'S PTAN (if issued) EMPLOYER'S EMPLOYER'S EMPLOYER'S EMPLOYER'S EMPLOYER'S EMPLOYER'S EIN EMPLOYER'S NAME EMPLOYER'S NAME EMPLOYER'S PTAN EMPLOYER'S EMPLOYER'S EIN EMPLOYER'S PTAN (if issued) EMPLOYER'S PTAN (if issued) EMPLOYER'S PTAN (if issued) EMPLOYER'S EMPLOYER'S EMPLOYER'S EMPLOYER'S EIN EMPLOYER'S PTAN (if issued) EMPLOYER'S EMPLOYER'S EMPLOYER'S EIN EMPLOYER'S PTAN (if issued) EMPLOYER'S EMPLOYER'S EMPLOYER'S EIN EMPLOYER'S EIN (if issued) EMPLOYER'S EMPLOYER'S EMPLOYER'S EMPLOYER'S EIN (if issued) EMPLOYER'S PTAN (if issued) EMP	(See section 2K)		(Specify):			
OF EMPLOYMENT (If Issued) NPI EIN 2. Physician Assistants: Terminating Employment Arrangement(s) Complete this section if you are a PA discontinuing a current employment arrangement(s). EMPLOYER'S NAME OF EMPLOYMENT TERMINATION EMPLOYER'S EMPLOYER'S EMPLOYER'S PTAN PIN EIN 3. Employer Terminating Employment Arrangement with One or More Physician Assistants Complete this section if you are a health care provider corporation formed by an individual, a single member LLC with an EIN, or a sole proprietor and you are discontinuing the employment arrangement of a PA(s). Health care provider corporations formed by an individual, single member LLC with an EIN, and sole proprietors must also complete section 4A1 with your organizational information. PHYSICIAN ASSISTANT'S EFFECTIVE DATE PHYSICIAN ASSISTANT'S PHYSICIAN ASSISTANT'S		EFFECTIVE DATE	EMPLOYER'S PTAN	EMPLOY		
EMPLOYER'S NAME FFECTIVE DATE OF EMPLOYMENT TERMINATION	EMPLOTER 3 NAME	OF EMPLOYMENT	(If Issued)	NPI		EIN
EMPLOYER'S NAME FFECTIVE DATE OF EMPLOYMENT TERMINATION						
EMPLOYER'S NAME FFECTIVE DATE OF EMPLOYMENT TERMINATION						
EMPLOYER'S NAME FFECTIVE DATE OF EMPLOYMENT TERMINATION						
EMPLOYER'S NAME FFECTIVE DATE OF EMPLOYMENT TERMINATION						
EMPLOYER'S NAME OF EMPLOYMENT TERMINATION EMPLOYER'S PTAN EMPLOYER'S ENDO END END END EMPLOYER'S EMPLOYER'S EMPLOYER'S EMPLOYER'S EMPLOYER'S EMPLOYER'S EMPLOYER'S EMPLOYER'S END				arrangemer	nt(s).	
Complete this section if you are a health care provider corporation formed by an individual, a single member LLC with an EIN, or a sole proprietor and you are discontinuing the employment arrangement of a PA(s). Health care provider corporations formed by an individual, single member LLC with an EIN, and sole proprietors must also complete section 4A1 with your organizational information. PHYSICIAN ASSISTANT'S EFFECTIVE DATE PHYSICIAN ASSISTANT'S PHYSICIAN ASSISTANT'S	EMPLOYER'S NAME	OF EMPLOYMENT			ER'S	
Complete this section if you are a health care provider corporation formed by an individual, a single member LLC with an EIN, or a sole proprietor and you are discontinuing the employment arrangement of a PA(s). Health care provider corporations formed by an individual, single member LLC with an EIN, and sole proprietors must also complete section 4A1 with your organizational information. PHYSICIAN ASSISTANT'S EFFECTIVE DATE PHYSICIAN ASSISTANT'S PHYSICIAN ASSISTANT'S						
Complete this section if you are a health care provider corporation formed by an individual, a single member LLC with an EIN, or a sole proprietor and you are discontinuing the employment arrangement of a PA(s). Health care provider corporations formed by an individual, single member LLC with an EIN, and sole proprietors must also complete section 4A1 with your organizational information. PHYSICIAN ASSISTANT'S EFFECTIVE DATE PHYSICIAN ASSISTANT'S PHYSICIAN ASSISTANT'S						
Complete this section if you are a health care provider corporation formed by an individual, a single member LLC with an EIN, or a sole proprietor and you are discontinuing the employment arrangement of a PA(s). Health care provider corporations formed by an individual, single member LLC with an EIN, and sole proprietors must also complete section 4A1 with your organizational information. PHYSICIAN ASSISTANT'S EFFECTIVE DATE PHYSICIAN ASSISTANT'S PHYSICIAN ASSISTANT'S						
Complete this section if you are a health care provider corporation formed by an individual, a single member LLC with an EIN, or a sole proprietor and you are discontinuing the employment arrangement of a PA(s). Health care provider corporations formed by an individual, single member LLC with an EIN, and sole proprietors must also complete section 4A1 with your organizational information. PHYSICIAN ASSISTANT'S EFFECTIVE DATE PHYSICIAN ASSISTANT'S PHYSICIAN ASSISTANT'S						
	Complete this section if you are a member LLC with an EIN, or a sole PA(s). Health care provider corpora	health care provider proprietor and you ations formed by an i	corporation formed are discontinuing th individual, single me	by an indivie employmember LLC v	vidual, ent arr	angement of a
	proprietors must also complete set				PHYS	
	PHYSICIAN ASSISTANT'S	OF TERMINATIO	_			
	PHYSICIAN ASSISTANT'S	OF TERMINATIO				
	PHYSICIAN ASSISTANT'S	OF TERMINATIO				

- I: Physician Assistant (PA) Information
 - PAs can identify all current employment arrangements and terminate past arrangements



H. ELIGIBLE PROFESSIONAL OR O'	THER NON-PHYSICIAN	SPECIALTY TYPE			
f you are an eligible professional	, check the appropriat	e box below to ind	icate your s	pecialty	<i>i</i> .
All individuals must meet specific information concerning the speci					
Check only one of the following: submit a separate CMS-855I appli				ou mus	t complete and
 □ Anesthesiology Assistant □ Certified Nurse Midwife (CNM) 		☐ Physical Therap (See section 2K)		
☐ Certified Registered Nurse Ane ☐ Certified Clinical Nurse Special (See section 2L)		☐ Physician Assist ☐ Psychologist, C	linical (See	section	
(See section 2L) ☐ Clinical Social Worker ☐ Mass Immunization Roster Bills	or (See section 21)	Qualified Audio	ologist		
☐ Nurse Practitioner (See section ☐ Occupational Therapist In Priva	2L)	Registered Die	titian or Nu	trition	Professional
(See section 2K)		(Specify):			
I. PHYSICIAN ASSISTANT (PA) INF	ORMATION				
1. Physician Assistants: Establishi Complete this section if you are a	ng Employment Arran		t arrangem	ent(s).	
EMPLOYER'S NAME	OF EMPLOYMENT	EMPLOYER'S PTAN (If Issued)	EMPLOY NPI	ER'S	EMPLOYER'S EIN
	1				
2. Physician Assistants: Terminati Complete this section if you are a			arrangemei	nt(s).	
			arrangemer EMPLOY! NPI		EMPLOYER'S EIN
Complete this section if you are a	PA discontinuing a co	EMPLOYER'S	EMPLOY		
Complete this section if you are a	PA discontinuing a co	EMPLOYER'S	EMPLOY		
Complete this section if you are a	PA discontinuing a co	EMPLOYER'S	EMPLOY		
Complete this section if you are a	PA discontinuing a co	EMPLOYER'S	EMPLOY		
Complete this section if you are a	PA discontinuing a continuing a	Trent employment EMPLOYER'S PTAN th One or More Phycorporation formed are discontinuing the dividual, single me	EMPLOY! NPI vsician Assis by an indiv se employmember LLC v	stants vidual,	EIN a single angement of a
EMPLOYER'S NAME EMPLOYER'S NAME 3. Employer Terminating Employe Complete this section if you are a member LLC with an EIN, or a sol PA(s). Health care provider corpo	PA discontinuing a continuing a	th One or More Ph corporation formed are discontinuing the ndividual, single me reganizational infor	employi NPI ysician Assis by an indive employmember LLC v mation.	stants vidual, ent arr with an	EIN a single angement of a
EMPLOYER'S NAME 3. Employer Terminating Employs Complete this section if you are a member LLC with an EIN, or a sol PA(S). Health care provider corpor proprietors must also complete se	PA discontinuing a continuing a	th One or More Ph corporation formed are discontinuing the ndividual, single me reganizational infor	employi NPI ysician Assis by an indive employmember LLC v mation.	stants vidual, ent arr with an	EIN a single angement of a EIN, and sole
EMPLOYER'S NAME 3. Employer Terminating Employs Complete this section if you are a member LLC with an EIN, or a sol PA(S). Health care provider corpor proprietors must also complete se	PA discontinuing a continuing a	th One or More Ph corporation formed are discontinuing the ndividual, single me reganizational infor	employi NPI ysician Assis by an indive employmember LLC v mation.	stants vidual, ent arr with an	EIN a single angement of a EIN, and sole
EMPLOYER'S NAME 3. Employer Terminating Employs Complete this section if you are a member LLC with an EIN, or a sol PA(S). Health care provider corpor proprietors must also complete se	PA discontinuing a continuing a	th One or More Ph corporation formed are discontinuing the ndividual, single me reganizational infor	employi NPI ysician Assis by an indive employmember LLC v mation.	stants vidual, ent arr with an	EIN a single angement of a EIN, and sole

- I: Physician Assistant (PA) Information
 - Sole Owner/Sole Proprietor can terminate employment arrangement with PAs

Private Practice





SECTION 2: PERSONAL IDENTIFYING INFORMATION (Continued)

J. PSYCHOLOGIST INFORMATION

1. Clinical Psychologists

Identify the type of your doctoral psychology degree (e.g., Ph.D., Ed.D., Psy. D.)

A copy of the degree may be requested by the MAC.

NOTE: Federal regulations at 42 C.F.R. section 410.71(d) state that to gualify as a clinical psychologist, a practitioner must hold a doctoral degree in psychology, and be licensed or certified, on the basis of the doctoral degree in psychology, by the state in which he or she practices, at the independent practice level of psychology, to furnish diagnostic, assessment, preventive, and therapeutic services directly to individuals.

2. Psychologists Billing Independently

NOTE: CMS requires that independently practicing psychologists have a more limited benefit under the Medicare program than clinical psychologists. With a degree starting at the master's level of psychology, independently practicing psychologists are authorized to bill the program directly solely for diagnostic psychological and neuropsychological tests that have been ordered by a physician, clinical psychologist or non-physician practitioner who is authorized to order diagnostic tests. Independently practicing psychologists are not authorized to supervise diagnostic psychological and neuropsychological tests. Any tests performed by an independently practicing psychologist must fall under the psychologist's state scope of practice. Additional information can be found in Pub. 100-02, the Medicare Benefits Policy Manual.

	d.	control of an employer such as a physician, institution, or agency?	☐ YES	□ NO
	Ь.	Do you treat your own patients?	☐ YES	□ NO
	c.	Do you have the right to bill directly, and to collect and retain the fee for your services?	□ YES	□NO
-	d.	Is your private practice located in an institution or other facility?	☐ YES	□ NO
		If YES to question (d) above, answer questions 1 and 2 below. 1. If your private practice is located in an institution or other facility, is your office confined to a separately identified part of the institution/facility that is used solely as your office and cannot be construed as extending throughout the	□ YES	□NO
		entire institution/facility? 2. If your private practice is located in an institution/facility, do you also render services to patients from outside the institution or facility where your office is	□YES	□NO

CMS-8551 (12/18)

- J: Psychologist Information
 - Identify the doctoral degree in psychology





SECTION 2: PERSONAL IDENTIFYING INFORMATION (Continued)

J. PSYCHOLOGIST INFORMATION

1. Clinical Psychologists

Identify the type of your doctoral psychology degree (e.g., Ph.D., Ed.D., Psy. D.)_ A copy of the degree may be requested by the MAC.

NOTE: Federal regulations at 42 C.F.R. section 410.71(d) state that to qualify as a clinical psychologist, a practitioner must hold a doctoral degree in psychology, and be licensed or certified, on the basis of the doctoral degree in psychology, by the state in which he or she practices, at the independent practice level of psychology, to furnish diagnostic, assessment, preventive, and therapeutic services directly to individuals

2. Psychologists Billing Independently

NOTE: CMS requires that independently practicing psychologists have a more limited benefit under the Medicare program than clinical psychologists. With a degree starting at the master's level of psychology, independently practicing psychologists are authorized to bill the program directly solely for diagnostic psychological and neuropsychological tests that have been ordered by a physician, clinical psychologist or non-physician practitioner who is authorized to order diagnostic tests. Independently practicing psychologists are not authorized to supervise diagnostic psychological and neuropsychological tests. Any tests performed by an independently practicing psychologist must fall under the psychologist's state scope of practice. Additional information can be found in Pub. 100-02, the Medicare Benefits Policy Manual,

a.	Do you render services of your own responsibility free from the administrative control of an employer such as a physician, institution, or agency?	□YES	□NO
Ь.	Do you treat your own patients?	☐ YES	□NO
c.	Do you have the right to bill directly, and to collect and retain the fee for your services?	□YES	□NO
d.	Is your private practice located in an institution or other facility?	☐ YES	□NO
	If YES to question (d) above, answer questions 1 and 2 below. 1. If your private practice is located in an institution or other facility, is your office confined to a separately identified part of the institution/facility that is used solely as your office and cannot be construed as extending throughout the entire institution/facility?	□ YES	□NO
	2. If your private practice is located in an institution/facility, do you also render	☐ YES	

services to patients from outside the institution or facility where your office is


J: Psychologist Information

- Complete all questions for psychologists billing independently
- This section does not apply if reassigning all benefits

Private Practice








- K: Physical /Occupational Therapist Information
 - Complete all questions for physical/occupational therapists in private practice
 - This section does not apply if reassigning all benefits

Private Practice







- L: Clinical Nurse /Nurse
 Practitioner Information
 - Select "yes" or "no"
 - If yes, furnish the facility information





Section 3: Final Adverse Legal Actions

SECTION 3: FINAL ADVERSE LEGAL ACTIONS

This section captures information regarding final adverse legal actions, such as convictions, exclusions, license revocations and license suspensions. All applicable final adverse legal actions must be reported, regardless of whether any records were expunged or any appeals are pending.

NOTE: To satisfy the reporting requirement, section 3 must be filled out in its entirety, and all applicable attachments must be included.

A. CONVICTIONS (AS DEFINED IN 42 C.F.R. SECTION 1001.2) WITHIN THE PRECEDING 10 YEARS

- 1. Any federal or state felony conviction(s).
- Any misdemeanor conviction, under federal or state law, related to: (a) the delivery of an item or service under Medicare or a state health care program, or (b) the abuse or neglect of a patient in connection with the delivery of a health care item or service.
- Any misdemeanor conviction, under federal or state law, related to the theft, fraud, embezzlement, breach of fiduciary duty, or other financial misconduct in connection with the delivery of a health care item or service.
- Any misdemeanor conviction, under federal or state law, related to the interference with or obstruction of any investigation into any criminal offence described in 42 C.F.R. section 1001.101 or 1001.201.
- Any misdemeanor conviction, under federal or state law, related to the unlawful manufacture, distribution, prescription, or dispensing of a controlled substance.

B. EXCLUSIONS, REVOCATIONS OR SUSPENSIONS

- Any current or past revocation or suspension of medical license.
- 2. Any current or past revocation or suspension of accreditation.
- Any current or past suspension or exclusion imposed by the U.S. Department of Health and Human Service's Office of Inspector General (OIG).
- Any current or past debarment from participation in any Federal Executive Branch procurement or nonprocurement program.
- 5. Any other current or past Federal Sanctions.
- 6. Any Medicaid exclusion, revocation, or termination of any billing number.

C. FINAL ADVERSE LEGAL ACTION HISTORY

- 1. Have you, under any current or former name, ever had a final adverse legal action listed above imposed against you?
- ☐ YES continue below
- □ NO skip to section 4
- If yes, report each final adverse legal action, when it occurred, and the federal or state agency or the court/ administrative body that imposed the action.

FINAL ADVERSE LEGAL ACTION	DATE	ACTION TAKEN BY

MS-855I (12/18)

11

- A: Convictions
 - Within preceding 10 years
- B: Exclusions, Revocations and Suspensions
 - Current or past





Section 3: Final Adverse Legal Actions

SECTION 3: FINAL ADVERSE LEGAL ACTIONS

This section captures information regarding final adverse legal actions, such as convictions, exclusions, license revocations and license suspensions. All applicable final adverse legal actions must be reported, regardless of whether any records were expunged or any appeals are pending.

NOTE: To satisfy the reporting requirement, section 3 must be filled out in its entirety, and all applicable attachments must be included.

A. CONVICTIONS (AS DEFINED IN 42 C.F.R. SECTION 1001.2) WITHIN THE PRECEDING 10 YEARS

- 1. Any federal or state felony conviction(s).
- 2. Any misdemeanor conviction, under federal or state law, related to: (a) the delivery of an item or service under Medicare or a state health care program, or (b) the abuse or neglect of a patient in connection with the delivery of a health care item or service.
- 3. Any misdemeanor conviction, under federal or state law, related to the theft, fraud, embezzlement, breach of fiduciary duty, or other financial misconduct in connection with the delivery of a health care item or
- 4. Any misdemeanor conviction, under federal or state law, related to the interference with or obstruction of any investigation into any criminal offence described in 42 C.F.R. section 1001.101 or 1001.201.
- 5. Any misdemeanor conviction, under federal or state law, related to the unlawful manufacture, distribution, prescription, or dispensing of a controlled substance.

B. EXCLUSIONS, REVOCATIONS OR SUSPENSIONS

- Any current or past revocation or suspension of medical license.
- 2. Any current or past revocation or suspension of accreditation.
- 3. Any current or past suspension or exclusion imposed by the U.S. Department of Health and Human Service's Office of Inspector General (OIG).
- 4. Any current or past debarment from participation in any Federal Executive Branch procurement or nonprocurement program
- 5. Any other current or past Federal Sanctions.
- 6. Any Medicaid exclusion, revocation, or termination of any billing number.

C. FINAL ADVERSE LEGAL ACTION HISTORY

1. Have you, under any current or former name, ever had a final adverse legal action listed above imposed against you?

☐ YES – continue below

■ NO – skip to section 4

2. If yes, report each final adverse legal action, when it occurred, and the federal or state agency or the court/ administrative body that imposed the action.

FINAL ADVERSE LEGAL ACTION	DATE	ACTION TAKEN BY

C: Final Adverse Legal **Action History**

- If no adverse legal action, check "No"
- If any, check "Yes", then list details in section C2 and attach final adverse legal action documentation and/or resolutions





SECTION 4: BUSINESS INFORMATION

- If you do NOT have a private practice but you reassign ALL of your benefits to an entity, check this box and only complete section 4F.
 - NOTE: You will also need to complete a CMS-855R (Reassignment of Medicare Benefits) for each entity that you reassign benefits.
- ☐ If you DO have a private practice and you also reassign ANY of your benefits to an entity, check this box and complete sections 4A 4F.
- ☐ If you DO have a private practice and ONLY render services in your own private practice, check this box and complete sections 4A 4E.

NOTE: For the purposes of this section of this application, an entity is defined as an individual, private practice, group/clinic, or any organization to which you will reassign your Medicare benefits.

A. PRIVATE PRACTICE BUSINESS INFORMATION

Business Structure Information

Identify how your business is registered with the IRS.

□ Proprietary □ Non-Profit (Submit IRS Form 501(c)(3) □ Disregarded Entity (Submit IRS Form 8832)

For the purposes of section 4A, if you are a:

- Professional Corporation, complete 4A1 and 4A2
- · Professional Association, complete 4A1 and 4A2
- . Limited Liability Company (LLC), including a single member LLC, complete 4A1 and 4A2
- · Sole proprietor/Sole proprietorship, complete 4A3

NOTE: If you fill out section 4A1, you must also fill out section 4F to reassign your individual benefits to your private practice.

1. Corporations, Associations and Limited Liability Company (LLC)

If your private practice is established as a professional corporation, professional association or limited liability company, including single member LLCs and you are the sole owner and will bill Medicare through this business entity, complete this section with information about your business entity.

NOTE: If you are filling out section 4A, you do not need to complete a form CMS-855R to reassign your benefits as a practitioner to your business entity.

Legal Business Name as Reported to the Internal Revenue Service	Tax Identification Number
Medicare Identification Number (PTAN) (if issued)	NPI (Type 2 – Organization)

 Check applicable box for additional instructions

- Individual reassigning all benefits, 4F only
- Sole Owner reassigning benefits, 4A – 4F
- Sole Proprietor with private practice, not reassigning benefits, 4A – 4E



CMS-8551 (12/18)



SECTION 4: BUSINESS INFORMATION

- If you do NOT have a private practice but you reassign ALL of your benefits to an entity, check this box and only complete section 4F.
- NOTE: You will also need to complete a CMS-855R (Reassignment of Medicare Benefits) for each entity that you reassign benefits.
- ☐ If you **DO** have a private practice and you also reassign **ANY** of your benefits to an entity, check this box and complete sections 4A 4F.
- If you DO have a private practice and ONLY render services in your own private practice, check this box and complete sections 4A 4E.

NOTE: For the purposes of this section of this application, an entity is defined as an individual, private practice, group/clinic, or any organization to which you will reassign your Medicare benefits.

A. PRIVATE PRACTICE BUSINESS INFORMATION

Business Structure Information

Identify how your business is registered with the IRS.

□ Proprietary □ Non-Profit (Submit IRS Form 501(c)(3) □ Disregarded Entity (Submit IRS Form 8832)

For the purposes of section 4A, if you are a:

- Professional Corporation, complete 4A1 and 4A2
- Professional Association, complete 4A1 and 4A2
- Limited Liability Company (LLC), including a single member LLC, complete 4A1 and 4A2
- Sole proprietor/Sole proprietorship, complete 4A3

NOTE: If you fill out section 4A1, you must also fill out section 4F to reassign your individual benefits to your private practice.

1. Corporations, Associations and Limited Liability Company (LLC)

If your private practice is established as a professional corporation, professional association or limited liability company, including single member LLCs and you are the sole owner and will bill Medicare through this business entity, complete this section with information about your business entity.

NOTE: If you are filling out section 4A, you do not need to complete a form CMS-855R to reassign your benefits as a practitioner to your business entity.

Legal Business Name as Reported to the Internal Revenue Service	Tax Identification Number
Medicare Identification Number (PTAN) (if issued)	NPI (Type 2 – Organization)

CMS-8551 (12/18)

A: Private Practice Business Information

Identify business structure

Private Practice





Part R

SECTION 4: BUSINESS INFORMATION

- If you do NOT have a private practice but you reassign ALL of your benefits to an entity, check this box and only complete section 4F.
 - NOTE: You will also need to complete a CMS-855R (Reassignment of Medicare Benefits) for each entity that you reassign benefits.
- ☐ If you DO have a private practice and you also reassign ANY of your benefits to an entity, check this box and complete sections 4A 4F.
- ☐ If you DO have a private practice and ONLY render services in your own private practice, check this box and complete sections 4A 4E.

NOTE: For the purposes of this section of this application, an entity is defined as an individual, private practice, group/clinic, or any organization to which you will reassign your Medicare benefits.

A. PRIVATE PRACTICE BUSINESS INFORMATION

Business Structure Information

Identify how your business is registered with the IRS.

☐ Proprietary ☐ Non-Profit (Submit IRS Form 501(c)(3) ☐ Disregarded Entity (Submit IRS Form 8832)

For the purposes of section 4A, if you are a:

- Professional Corporation, complete 4A1 and 4A2
- Professional Association, complete 4A1 and 4A2
- . Limited Liability Company (LLC), including a single member LLC, complete 4A1 and 4A2
- Sole proprietor/Sole proprietorship, complete 4A3

NOTE: If you fill out section 4A1, you must also fill out section 4F to reassign your individual benefits to your private practice.

1. Corporations, Associations and Limited Liability Company (LLC)

If your private practice is established as a professional corporation, professional association or limited liability company, including single member LLCs and you are the sole owner and will bill Medicare through this business entity, complete this section with information about your business entity.

NOTE: If you are filling out section 4A, you do not need to complete a form CMS-855R to reassign your benefits as a practitioner to your business entity.

Legal Business Name as Reported to the Internal Revenue Service	Tax Identification Number
Medicare Identification Number (PTAN) (if issued)	NPI (Type 2 - Organization)

CMS-855I (12/18)

A: Private Practice Business Information

- Sole Owner: PC, PA or LLC complete sections 4A1 and 4A2 (4F)
- Sole Proprietor complete section 4A3

Private Practice





SECTION 4: BUSINESS INFORMATION

- If you do NOT have a private practice but you reassign ALL of your benefits to an entity, check this box and only complete section 4F.
- NOTE: You will also need to complete a CMS-855R (Reassignment of Medicare Benefits) for each entity that you reassign benefits.
- ☐ If you DO have a private practice and you also reassign ANY of your benefits to an entity, check this box and complete sections 4A 4F.
- ☐ If you DO have a private practice and ONLY render services in your own private practice, check this box and complete sections 4A 4E.

NOTE: For the purposes of this section of this application, an entity is defined as an individual, private practice, group/clinic, or any organization to which you will reassign your Medicare benefits.

A. PRIVATE PRACTICE BUSINESS INFORMATION

Business Structure Information

Identify how your business is registered with the IRS.

☐ Proprietary ☐ Non-Profit (Submit IRS Form 501(c)(3) ☐ Disregarded Entity (Submit IRS Form 8832)

For the purposes of section 4A, if you are a:

- Professional Corporation, complete 4A1 and 4A2
- · Professional Association, complete 4A1 and 4A2
- . Limited Liability Company (LLC), including a single member LLC, complete 4A1 and 4A2
- Sole proprietor/Sole proprietorship, complete 4A3

NOTE: If you fill out section 4A1, you must also fill out section 4F to reassign your individual benefits to your private practice.

1. Corporations, Associations and Limited Liability Company (LLC)

If your private practice is established as a professional corporation, professional association or limited liability company, including single member LLCs and you are the sole owner and will bill Medicare through this business entity, complete this section with information about your business entity.

NOTE: If you are filling out section 4A, you do not need to complete a form CMS-855R to reassign your benefits as a practitioner to your business entity.

Legal Business Name as Reported to the Internal Revenue Service	Tax Identification Number
Medicare Identification Number (PTAN) (if issued)	NPI (Type 2 - Organization)

CMS-8551 (12/18)

A: Private Practice Business Information

- 1. Corporations,
 Associations and Limited
 Liability Company (LLC)
 - Sole Owner
 - Indicate Type 2 NPI
 - Indicate legal business name and TIN as it appears on the IRS document

Private Practice





SECTION 4: BUSINESS INFORMATION (Continued)

2. Final Adverse Legal Action History

Complete this section for your business as reported in section 4A1 above. If you need additional information regarding what to report, please refer to section 3 of this application.

NOTE: This section not required for Sole Proprietor/Sole Proprietorships.

a. Has your business, under any current or former name or business identity, ever had a final adverse legal action listed in section 3 of this application imposed against it?

☐ YES - continue below

□ NO - skip to section 4

b. If yes, report each final adverse legal action, when it occurred, and the federal or state agency or the court/ administrative body that imposed the action.

NOTE: To satisfy the reporting requirement, section 4A2 must be filled out in its entirety, and all applicable attachments must be included.

FINAL ADVERSE LEGAL ACTION	DATE	ACTION TAKEN BY

3. Sole Proprietor/Sole Proprietorship

To qualify for this payment arrangement, you:

- Must be a sole proprietor;
- · You must use either your EIN or SSN for all Medicare payments;
- · Cannot be reassigning all of your Medicare payments, and
- . Must submit a copy of your IRS for CP-575 showing the Legal Business Name (LBN) and EIN, if applicable.

☐ If you want your Medicare payments to be paid under your SSN, check this box and continue to section 4B.

☐ If you are a sole proprietor and you want Medicare payments to be paid under your EIN, please check this box and fill in the EIN information below. Continue to section 4B.

Employer Identification Number (EIN)

A: Private Practice **Business Information**

- 2. Final Adverse Legal Action History
 - Indicate any final adverse legal action history on the entity identified in this section
 - If no adverse legal action, check "No"
 - If any, check "Yes", then list details in section C2 and attach final adverse legal action documentation and/or resolutions





SECTION 4: BUSINESS INFORMATION (Continued)

2. Final Adverse Legal Action History

Complete this section for your business as reported in section 4A1 above. If you need additional information regarding what to report, please refer to section 3 of this application.

NOTE: This section not required for Sole Proprietor/Sole Proprietorships.

a. Has your business, under any current or former name or business identity, ever had a final adverse legal action listed in section 3 of this application imposed against it?

☐ YES - continue below

□ NO - skip to section 4

b. If yes, report each final adverse legal action, when it occurred, and the federal or state agency or the court/ administrative body that imposed the action.

NOTE: To satisfy the reporting requirement, section 4A2 must be filled out in its entirety, and all applicable attachments must be included.

FINAL ADVERSE LEGAL ACTION	DATE	ACTION TAKEN BY

3. Sole Proprietor/Sole Proprietorship

To qualify for this payment arrangement, you:

- Must be a sole proprietor;
- · You must use either your EIN or SSN for all Medicare payments;
- · Cannot be reassigning all of your Medicare payments, and
- . Must submit a copy of your IRS for CP-575 showing the Legal Business Name (LBN) and EIN, if applicable.

If you want your Medicare payments to be paid under your SSN, check this box and continue to section 4B.

☐ If you are a sole proprietor and you want Medicare payments to be paid under your EIN, please check this box and fill in the EIN information below. Continue to section 4B.

Employer Identification Number (EIN)

CM5-855I (12/18)

A: Private Practice Business Information

- 3.Sole Proprietor /Sole Proprietorship
 - Select if payments are to be reported via SSN or EIN
 - If EIN, identify number





SECTION 4: BUSINESS INFORMATION (Continued) B. PRACTICE LOCATION INFORMATION Note: You do not need to complete this section if you are reassigning 100% of your Medicare benefits. Complete this section for each of your practice locations where you render services to Medicare beneficiaries. This includes all locations you will disclose on claims forms for reimbursement. If you have and see patients at more than one private practice location or health care facility, copy and complete this section for each. All reported practice location addresses must be a specific street address as recorded by the United States Postal Service. Your practice location must be the physical location where you render services to Medicare beneficiaries. Your practice location address cannot be a Post Office (P.O.) Box. If you render services in a hospital, retirement or assisted living community, and/or other health care facilities, furnish the name, address and telephone number for those facilities. If you only render services in patients' homes (house calls only), you may supply your home address in this section if you do not have a separate office. In section 4E3 explain that this address is for administrative purposes only and that all services are rendered in patients' homes. You must then also complete section 4E1 as Only report those practice locations that are within the jurisdiction of the designated MAC to which you will be submitting this application. If you have to report practice locations outside the jurisdiction of the designated MAC to which you are submitting this application you must submit a separate CMS-855I Enrollment Application to the MAC that has jurisdiction for those locations. if you are changing information about a currently reported practice location or adding or removing practic location information, check the applicable box, furnish the effective date, and complete the appropriate fields ☐ Change ☐ Add ☐ Remove Effective Date (mm/dd/yyyy): Practice Location Name ("Doing Business As" Name) Practice Location Street Address Line 1 (Street Name and Number - NOT a P.O. Box) Practice Location Street Address Line 2 (Suite, Room, Apt. #, etc.) City/Town 7IP Code + 4 Telephone Number Fax Number (if applicable) E-mail Address (if applicable) Medicare Identification Number for Is this your primary practice location Date you saw or will see your first Medicare patient at this location - PTAN (if issued) this practice location (mmlddlyyyy) ☐Yes ☐No is your private practice location reported above located in a: Ambulatory Surgical Center Other Health Care Facility ☐ Home/Business Office for Administrative Use Only Retirement or Assisted Living Community ☐ Hospital Skilled Nursing Facility or Other Nursing ☐ Indian Health Services (IHS) or Tribal Facility

- 4B Practice Location Information
 - Instructions on how and who should complete this section
 - Report all practice locations including:
 - Ambulatory Surgical Centers
 - Hospital
 - Retirement or Assisted Living Community
 - Skilled Nursing Facility or Other Nursing Facility
 - Other health care facilities
 - Administrative Office when performing house calls, which could be home address





SECTION 4: BUSINESS INFORMATION (Continued) B. PRACTICE LOCATION INFORMATION Note: You do not need to complete this section if you are reassigning 100% of your Medicare benefits. Complete this section for each of your practice locations where you render services to Medicare beneficiaries. This includes all locations you will disclose on claims forms for reimbursement. If you have and see patients at more than one private practice location or health care facility, copy and complete this section for each. All reported practice location addresses must be a specific street address as recorded by the United States Postal Service. Your practice location must be the physical location where you render services to Medicare beneficiaries. Your practice location address cannot be a Post Office (P.O.) Box. If you render services in a hospital, retirement or assisted living community, and/or other health care facilities, furnish the name, address and telephone number for those facilities. If you only render services in patients' homes (house calls only), you may supply your home address in this section if you do not have a separate office. In section 4E3 explain that this address is for administrative purposes only and that all services are rendered in patients' homes. You must then also complete section 4E1 as Only report those practice locations that are within the jurisdiction of the designated MAC to which you will be submitting this application. If you have to report practice locations outside the jurisdiction of the designated MAC to which you are submitting this application you must submit a separate CMS-855I Enrollment Application to the MAC that has jurisdiction for those locations. If you are changing information about a currently reported practice location or adding or removing practice location information, check the applicable box, furnish the effective date, and complete the appropriate fields ☐ Change ☐ Add ☐ Remove Effective Date (mm/dd/yyyy): Practice Location Name ("Doing Business As" Name) Practice Location Street Address Line 1 (Street Name and Number - NOT a P.O. Box) Practice Location Street Address Line 2 (Suite, Room, Apt. #, etc.) 7IP Code + 4 Telephone Number Fax Number (if applicable) E-mail Address (if applicable Is this your primary practice location Date you saw or will see your first Medicare patient at this location - PTAN (if issued) □Yes □No is your private practice location reported above located in a: Ambulatory Surgical Center Other Health Care Facility ☐ Home/Business Office for Administrative Use Only Retirement or Assisted Living Community ☐ Hospital Skilled Nursing Facility or Other Nursing ☐ Indian Health Services (IHS) or Tribal Facility CMS-8551 (12/18)

- B: Practice Location Information
 - Copy and complete section for each practice location where services are rendered
 - List all NPIs and PTANs associated
 - Indicate if primary practice location
 - If change, add or remove, furnish effective date
 - Add new location, supply date first saw Medicare patient





SECTION 4: BUSINESS INFORMATION (Continued) C. REMITTANCE NOTICES/SPECIAL PAYMENTS MAILING ADDRESS Furnish an address where remittance notices and special payments should be sent for services rendered at the practice location(s) reported in section 4B. Please note that payments will be made in your name or, if a business is reported in section 4A, payments will be made in the name of the business. Medicare will issue all routine payments via electronic funds transfer (EFT). Since payments will be made by EFT, the special payments address below should indicate where all other payment information (e.g., remittance notices, non-routine special payments) should be sent, OR, ☐ Check here if your Remittance Notice/Special Payments should be mailed to your Practice Location Address in section 4B and skip this section, OR ☐ Check here if your Remittance Notice/Special Payments should be mailed to your Correspondence Address in section 2D and skip this section. If you are reporting a change to your Remittance Notice/Special Payments Mailing Address, check the box below and furnish the effective date. ☐ Change Effective Date (mm/dd/yyyy): Special Payments Address Line 1 (P.O. Box or Street Name and Number) Special Payments Address Line 2 (Suite, Room, Apt. #, etc.) ZIP Code + 4 D. MEDICARE BENEFICIARY MEDICAL RECORDS STORAGE ADDRESS If your Medicare beneficiaries' medical records are stored at a location other than the Practice Location Address shown in section 4B complete this section with the name and address of the storage location. This includes the records for both current and former Medicare beneficiaries. Post office boxes and drop boxes are not acceptable as a physical address where Medicare beneficiaries' records are maintained. The records must be your records and not the records of another practitioner. If all records are stored at the Practice Location reported in section 4B, check the box below and skip this section. ☐ Records are stored at the Practice Location reported in section 4B. If you are adding or removing a storage location, check the applicable box below and furnish the effective □ Add Effective Date (mm/dd/yyyy): 1. Paper Storage Name of Storage Facility Storage Facility Address Line 1 (Street Name and Number) Storage Facility Address Line 2 (Suite, Room, Apt. #, etc.) ZIP Code + 4 2. Electronic Storage Do you store your patient medical records electronically? If yes, identify where/how these records are stored below. This can be a website, URL, in-house software program, online service, vendor, etc. This must be a site that can be accessed by CMS or its designees if

- C: Remittance Notices / Special Payments
 Mailing Address
 - Check the appropriate "special payments" box and follow instructions
 - If change, furnish effective date and special payment address





	IG ADDRESS	
Furnish an address where remittance notices and spec the practice location(s) reported in section 4B. Please business is reported in section 4A, payments will be m	note that payments v	vill be made in your name or, if a
Medicare will issue all routine payments via electroni by EFT, the special payments address below should in emittance notices, non-routine special payments) sho	dicate where all othe	
Check here if your Remittance Notice/Special Payme section 4B and skip this section, OR	ents should be mailed	to your Practice Location Address in
 Check here if your Remittance Notice/Special Payme section 2D and skip this section. 	ents should be mailed	to your Correspondence Address in
f you are reporting a change to your Remittance Not below and furnish the effective date.	tice/Special Payments	Mailing Address, check the box
☐ Change Effective Date (mm/dd/yyyy):		
Special Payments Address Line 1 (P.O. Box or Street Name and Nun	nber)	
Special Payments Address Line 2 (Suite, Room, Apt. #, etc.)		
City/Town	State	ZIP Code + 4
D. MEDICARE BENEFICIARY MEDICAL RECORDS STOR	AGE ADDRESS	
f your Medicare beneficiaries' medical records are sto Address shown in section 48 complete this section wit ncludes the records for both current and former Med	th the name and addr	
Post office boxes and drop boxes are not acceptable a records are maintained. The records must be your rec records are stored at the Practice Location reported in	ords and not the reco	ords of another practitioner. If all
 Records are stored at the Practice Location reporte if you are adding or removing a storage location, che date. 		below and furnish the effective
☐ Add ☐ Remove Effective Date (mm/dd/)	yyyy):	
1. Paper Storage		
Name of Storage Facility		
Storage Facility Address Line 1 (Street Name and Number)		
Storage Facility Address Line 2 (Suite, Room, Apt. #, etc.)		
City/Town	State	ZIP Code + 4
2. Electronic Storage		<u> </u>
Do you store your patient medical records electronicall	ly?	□YES □NO
f yes, identify where/how these records are stored bel program, online service, vendor, etc. This must be a sit becessary. Site where electronic records are stored		
site where electronic records are stored		

- D: Medicare Beneficiary Medical Records Storage Address
 - Check box if stored at practice location
 - Paper Storage
 - Address cannot be P.O. Box/Drop Box
 - Electronic Storage
 - Example: EPIC
 - If add or remove, furnish effective date





E. RENDERING SERVICES IN F List the city/town, county, st		cations where you render health	care services in nationts'
		er render health care services in p	
I. Initial Reporting and/or A	dditions		
f you are reporting or addir	g an entire state, check	the box below and specify the st	ate.
☐ Entire State of			
f services are only provided	in selected cities/towns	or counties, provide the locations	below. Only list ZIP
odes if you are not servicing			
CITY/TOWN	COUNTY	STATE/TERRITORY	ZIP CODE
		+	
		 	
2. Deletions f you are deleting an entire	state, check the box bel	ow and specify the state.	
f you are deleting an entire Entire State of f services are no longer pro-	vided in selected cities/to	wns or counties, provide the loca	ttions below. Only list ZIP
f you are deleting an entire ☐ Entire State of	vided in selected cities/to	wns or counties, provide the loca	ations below. Only list ZIP
f you are deleting an entire I Entire State of f services are no longer pro- codes if you are not deleting	vided in selected cities/to service in the entire cit	wns or counties, provide the loca /town or county.	
f you are deleting an entire I Entire State of f services are no longer pro- codes if you are not deleting	vided in selected cities/to service in the entire cit	wns or counties, provide the loca /town or county.	
f you are deleting an entire I Entire State of f services are no longer pro- codes if you are not deleting	vided in selected cities/to service in the entire cit	wns or counties, provide the loca /town or county.	
f you are deleting an entire I Entire State of f services are no longer pro- codes if you are not deleting	vided in selected cities/to service in the entire cit	wns or counties, provide the loca /town or county.	
f you are deleting an entire I Entire State of f services are no longer pro- codes if you are not deleting	vided in selected cities/to service in the entire cit	wns or counties, provide the loca /town or county.	
f you are deleting an entire Entire State of f services are no longer pro- rodes if you are not deleting CITY/TOWN B. Comments/Special Circum	vided in selected cities/to y service in the entire city COUNTY stances	wns or counties, provide the local/flown or county. STATE/TERRITORY actice location(s) or the method	ZIP CODE
f you are deleting an entire Intire State of f services are no longer pro- rodes if you are not deleting CITY/TOWN B. Comments/Special Circums Explain any unique circumsts	vided in selected cities/to y service in the entire city COUNTY stances	wns or counties, provide the local/flown or county. STATE/TERRITORY actice location(s) or the method	ZIP CODE
f you are deleting an entire Intire State of f services are no longer pro- rodes if you are not deleting CITY/TOWN B. Comments/Special Circums Explain any unique circumsts	vided in selected cities/to y service in the entire city COUNTY stances	wns or counties, provide the local/flown or county. STATE/TERRITORY actice location(s) or the method	ZIP CODE
f you are deleting an entire Intire State of f services are no longer pro- rodes if you are not deleting CITY/TOWN B. Comments/Special Circums Explain any unique circumsts	vided in selected cities/to y service in the entire city COUNTY stances	wns or counties, provide the local/flown or county. STATE/TERRITORY actice location(s) or the method	ZIP CODE
f you are deleting an entire Intire State of f services are no longer pro- rodes if you are not deleting CITY/TOWN B. Comments/Special Circums Explain any unique circumsts	vided in selected cities/to y service in the entire city COUNTY stances	wns or counties, provide the local/flown or county. STATE/TERRITORY actice location(s) or the method	ZIP CODE
f you are deleting an entire Intire State of f services are no longer pro- rodes if you are not deleting CITY/TOWN B. Comments/Special Circums Explain any unique circumsts	vided in selected cities/to y service in the entire city COUNTY stances	wns or counties, provide the local/flown or county. STATE/TERRITORY actice location(s) or the method	ZIP CODE
f you are deleting an entire Intire State of f services are no longer pro- rodes if you are not deleting CITY/TOWN B. Comments/Special Circums Explain any unique circumsts	vided in selected cities/to y service in the entire city COUNTY stances	wns or counties, provide the local/flown or county. STATE/TERRITORY actice location(s) or the method	ZIP CODE
f you are deleting an entire Intire State of f services are no longer pro- rodes if you are not deleting CITY/TOWN B. Comments/Special Circums Explain any unique circumsts	vided in selected cities/to y service in the entire city COUNTY stances	wns or counties, provide the local/flown or county. STATE/TERRITORY actice location(s) or the method	ZIP CODE

- E: Rendering Services in Patients' Homes
 - 1. Initial Reporting and/or Additions
 - Indicate entire state or city/town, county and/or zip codes
 - 2. Deletions
 - Indicate areas deleting from existing enrollment





☐ Entire State of	nes.
1. Initial Reporting and/or Additions If you are reporting or adding an entire state, check the box below and specify the state. ☐ Entire State of	y list ZIP
If you are reporting or adding an entire state, check the box below and specify the state. If services are only provided in selected cities/towns or counties, provide the locations below. Only codes if you are not servicing the entire city/town or county.	
☐ Entire State of	
If services are only provided in selected cities/towns or counties, provide the locations below. Only codes if you are not servicing the entire city/town or county.	
codes if you are not servicing the entire city/town or county.	
CITY/TOWN COUNTY STATE/TERRITORY ZIR	CODE
Entire State of	. Only list ZIP
CITY/TOWN COUNTY STATE/TERRITORY ZIP	CODE

- E: Rendering Services in Patients' Homes
 - 3. Comments/Special Circumstances
 - Explain any unique circumstances concerning your practice location or the method by which you render health care services (e.g., house calls only)





SECTION 4: BUSINESS INFORMATION (Continued)

F. INDIVIDUAL REASSIGNMENT/AFFILIATION INFORMATION

Complete this section with information about all entities to whom you will be reassigning any or all of your Medicare benefits. For the purposes of this section of this application, an entity is defined as an individual, private practice, group/clinic, or any organization to which you will reassign your Medicare benefits. Reassigning benefits means that you are authorizing the entity to bill and receive payment from Medicare for the services you have rendered at the entity's practice location. Furnish the requested information about each entity to which you will reassign your Medicare benefits. In addition, either you or the entity reported in this section must complete and submit a CMS-85SR(s) (individual Reassignment of Benefits) with this application.

If you are the sole owner of a professional corporation, a professional association, or a limited liability company, and will bill Medicare through this business entity, you do not need to complete a CMS-855R that reassigns your benefits to the business entity.

NOTE: Each new reassignment or termination with an entity requires you to submit a new CMS-855R. You do not need to submit an updated CMS-855I. Submission of the CMS-855R will ensure reassignments are properly maintained and current.

a. Name of Entity	Medicare Identification Number (if issued)	National Provider Identifier
b. Name of Entity	Medicare Identification Number (if issued)	National Provider Identifier
. Name of Entity	Medicare Identification Number (if issued)	National Provider Identifier
d. Name of Entity	Medicare Identification Number (if issued)	National Provider Identifier
e. Name of Entity	Medicare Identification Number (if issued)	National Provider Identifier

SECTION 5: THIS SECTION INTENTIONALLY LEFT BLANK

- F: Individual Reassignment/Affiliation Information
 - Complete with all entities to whom you reassign any or all of your Medicare benefits
 - If reassigning all benefits, proceed to Section 12





Section 6: Managing Employee Information

individual who furnishes opera day operations for your private	ational or ma	anagerial se		or indirectly	conducts the day-to-
NOTE: You do not need to con					_
All managing employees at all If there is more than one man					
NOTE: If you completed section must report at least one mana					
I am the managing employe	e. Skip to se	ction 8.			
A. MANAGING EMPLOYEE IDE	NTIFYING IN	FORMATIO	N		
If you are changing information employee, check the applicable section.					
☐ Change ☐ Add ☐ Re	emove I	Effective Da	ate (mm/dd/yyyy):		
First Name	Middle Initial	Last Name			Jr., Sr., M.D., etc.
Social Security Number			Date of Birth (mm/dd/yyyy)	
Medicare Identification Number (If Iss	sued)		NPI (If Issued)		
action listed in section 3 of ☐ YES – continue below ☐ NO – skip to section 8. 2. If yes, report each final add	verse legal a that imposed	ction, wher I the action	n it occurred, and the		
court/administrative body NOTE: To satisfy the reporting attachments must be included.		, section of	sz mást be mied odt i		
NOTE: To satisfy the reporting			DATE	ACTI	ON TAKEN BY
NOTE: To satisfy the reporting attachments must be included.				ACTI	
NOTE: To satisfy the reporting attachments must be included.				ACTI	
NOTE: To satisfy the reporting attachments must be included.				ACTI	
NOTE: To satisfy the reporting attachments must be included.				АСТІ	
NOTE: To satisfy the reporting attachments must be included. FINAL ADVERSE L	EGAL ACTIO	N	DATE	ACTI	
NOTE: To satisfy the reporting attachments must be included.	EGAL ACTIO	N	DATE	ACTI	
NOTE: To satisfy the reporting attachments must be included. FINAL ADVERSE L	EGAL ACTIO	N	DATE	ACTI	
NOTE: To satisfy the reporting attachments must be included. FINAL ADVERSE L	EGAL ACTIO	N	DATE	ACTI	

- Check the appropriate box if you are the managing employee for your Sole
 Owned entity or Sole
 Proprietorship
- A: Managing Employee Identifying Information
 - Complete for each managing employee from each of your practice locations
 - If add or remove, furnish effective date





Section 6: Managing Employee Information

SECTION 6: MANAGING EMPLOYEE INFORMATION

This section captures information about your managing employees. A managing employee means an individual who furnishes operational or managerial services, or who directly or indirectly conducts the day-today operations for your private practice, either as an employee or through some other arrangement.

NOTE: You do not need to complete this section if you are reassigning 100% of your Medicare benefits.

All managing employees at all of your practice locations reported in section 4 must be reported in this section. If there is more than one managing employee, copy and complete this section as needed.

NOTE: If you completed section 4 reporting that your private practice is established as a business entity, you must report at least one managing employee in accordance with Medicare policy for enrolling a business entity.

☐ I am the managing employee. Skip to section 8.

A. MANAGING EMPLOYEE IDENTIFYING INFORMATION

If you are changing information about your current managing employee or adding or removing a managing employee, check the applicable box, furnish the effective date, and complete the appropriate fields in this section.

☐ Change	☐ Add	Remove	Effective Da	ate (mm/dd/yyyy):	
First Name		Middle Initi	Last Name		Jr., Sr., M.D., etc.
Social Security		·		Date of Birth (mm/dd/yyyy)	
Medicare Ident	ification Numb	er (if issued)		NPI (if issued)	

B. FINAL ADVERSE LEGAL ACTION HISTORY

Complete this section for the individual reported in section 6A above. If you need additional information regarding what to report, please refer to section 3 of this application.

- Has this individual in section 6A above, under any current or former name, ever had a final adverse legal
 action listed in section 3 of this application imposed against him/her?
 - ☐ YES continue below
 - □ NO skip to section 8.
- If yes, report each final adverse legal action, when it occurred, and the federal or state agency or the court/administrative body that imposed the action.

NOTE: To satisfy the reporting requirement, section 682 must be filled out in its entirety, and all applicable attachments must be included.

FINAL ADVERSE LEGAL ACTION	DATE	ACTION TAKEN BY

SECTION 7: THIS SECTION INTENTIONALLY LEFT BLANK

CMS-855I (12/18)


B: Final Adverse Legal Action History

- If no adverse legal action, check "No"
- If any, check "Yes", then list details in section B2 and attach final adverse legal action documentation and/or resolutions





Section 8: Billing Agency Information



- Check box if section does not apply, otherwise furnish billing agency information
- If add or remove, furnish effective date

Note: Entities using a billing agency are responsible for claims submitted on their behalf



Section 12: Supporting Documentation Information

SECTION 12: SUPPORTING DOCUMENTATION INFORMATION

This section lists the documents that, if applicable, must be submitted with this completed enrollment application. If you are enrolling for the first time, or reactivating or revalidating your enrollment you must submit applicable documents. When reporting a change of information, only submit documents that applicable the change reported. Your designated Medicare Administrative Contractor (MAC) may request, at any time during the enrollment process, documentation to support or validate information reported on this application. In addition, your designated MAC may also request documents from you other than those identified in this section as are necessary to ensure correct billing of Medicare.

- □ Completed Form CMS-855R, Individual Reassignment of Medicare Benefits, if you render services in a group/clinic or other health care organization setting, or for individual practitioners to whom you will be reassigning benefits.
- □ Copy(s) of all final adverse legal action documentation (e.g., notifications, resolutions, and reinstatement letters).
- ☐ Completed Form CMS-460, Medicare Participating Physician or Supplier Agreement.
- NOTE: The CMS-460 must be submitted for all initial enrollments or reactivations only if you want to be a Participating Practitioner in Medicare.
- Completed Form CMS-588, Electronic Funds Transfer Authorization Agreement. Include a voided check or bank letter.

NOTE: If you currently receive payments electronically and are not making a change to your banking information, the CMS-588 is not required. Physicians and non-physician practitioners who are reassigning all of their payments to a group/clinic or other health care organization are not required to submit the CMS-588.

- ☐ If Medicare payments due to you are being sent to a bank (or similar financial institution) where you have a lending relationship (that is, any type of loan), you must provide a statement in writing from the bank (which must be in the loan agreement) that the bank has agreed to waive its right of offset for Medicare rereivables.
- Written confirmation from the IRS confirming your Tax Identification Number and Legal Business Name provided in section 4A (e.g., IRS form CP-575).

NOTE: This information is needed if the applicant is enrolling their professional corporation, professional association, or limited liability corporation with this application or enrolling as a sole proprietor using an Employer Identification Number.

NOTE: Government-owned entities do not need to provide an IRS Form 501(c)(3).

- □ Written confirmation from the IRS if your business is registered as a Limited Liability Company (LLC), including single member LLCs, confirming your LLC is automatically classified as a Disregarded Entity (e.g., IRS Form 8832).
- **NOTE**: A Disregarded Entity is an eligible entity that is not treated as a separate entity from its single owner for income tax purposes.
- Copy of IRS Determination Letter if you are registered with the IRS as non-profit (e.g., IRS Form 501(c)(3)).
 NOTE: Government-owned entities do not need to provide an IRS Form 501(c)(3).


CMS-855I (12/18)

Required documentation





Section 13: Contact Person Information




Check the appropriate box if individual listed in section 2A is the designated contact person





Section 13: Contact Person Information



- Copy and complete section for each contact person
 - If add or remove, furnish effective date
 - Contact will be authorized to discuss issues concerning enrollment only
 - First contact person listed will receive acknowledge notice and be notified if any additional information is needed by email



Section 14: Penalties for Falsifying Information on this Application

SECTION 14: PENALTIES FOR FALSIFYING INFORMATION ON THIS APPLICATION

This section explains the penalties for deliberately furnishing false information in this application to gain or maintain enrollment in the Medicare program.

- 1. 18 U.S.C. section 1001 authorizes criminal penalties against an individual who, in any matter within the jurisdiction of any department or agency of the United States, knowingly and willfully falsifies, conceals or covers up by any trick, scheme or device a material fact, or makes any false, fictitious, or fraudulent statements or representations, or makes any false writing or document knowing the same to contain any false, fictitious or fraudulent statement or entry. Individual offenders are subject to fines of up to \$250,000 and imprisonment for up to five years. Offenders that are organizations are subject to fines of up to \$500,000 (18 U.S.C. section 3571). section 3571(d) also authorizes fines of up to twice the gross gain derived by the offender if it is greater than the amount specifically authorized by the sentencing statute.
- 2. Section 11288(a)(1) of the Social Security Act authorizes criminal penalties against any individual who, "knowingly and willfully," makes or causes to be made any false statement or representation of a material fact in any application for any benefit or payment under a federal health care program. The offender is subject to fines of up to \$25,000 and/or imprisonment for up to five years.
- 3. The Civil False Claims Act, 31 U.S.C. § 3729, imposes civil liability, in part, on any person who, with actual knowledge, deliberate ignorance or reckless disregard of truth or falsity (a) presents or causes to be presented to the United States Government or its contractor or agent a false or fraudulent claim for payment or approval; (b) uses or causes to be used a false record or statement material either to a false or fraudulent claim or to an obligation to pay the Government; (c) conceals or improperly avoids or decreases an obligation to pay or transmit money or property to the Government; or (d) conspires to violate any provision of the False Claims Act. The False Claims Act imposes a civil penalty of between \$5,000 and \$10,000 per violation, as adjusted for inflation by the Federal Civil Penalties Inflation Adjustment Act, 28 U.S.C. 2461, plus three times the amount of damages sustained by the Government.
- 4. Section 1128A(a)(1) of the Social Security Act imposes civil liability, in part, on any person (including an organization, agency or other entity) that knowingly presents or causes to be presented to an officer, employee, or agent of the United States, or of any department or agency thereof, or of any state agency...a claim...that the Secretary determines is for a medical or other item or service that the person knows or should know:

a) was not provided as claimed; and/or
 b) the claim is false or fraudulent.

This provision authorizes a civil monetary penalty of up to \$10,000 for each item or service, an assessment of up to three times the amount claimed, and exclusion from participation in the Medicare program and state health care programs.

- 5. 18 U.S.C. 1035 authorizes criminal penalties against individuals in any matter involving a health care benefit program who knowingly and willfully falsifies, conceals or covers up by any trick, scheme, or device a material fact; or makes any materially false, fictitious, or fraudulent statements or representations, or makes or uses any materially false fictitious, or fraudulent statement or entry, in connection with the delivery of or payment for health care benefits, items or services. The individual shall be fined or imprisoned up to 5 years or both.
- 6. 18 U.S.C. 1347 authorizes criminal penalties against individuals who knowing and willfully execute, or attempt, to executive a scheme or artifice to defraud any health care benefit program, or to obtain, by means of false or fraudulent pretenses, representations, or promises, any of the money or property owned by or under the control of any, health care benefit program in connection with the delivery of or payment for health care benefits, items, or services. Individuals shall be fined or imprisoned up to 10 years or both. If the violation results in serious bodily injury, an individual will be fined or imprisoned up to 20 years, or both. If the violation results in death, the individual shall be fined or imprisoned for any term of years or for life or both.
- The United States Government may assert common law claims such as "common law fraud," "money paid by mistake," and "unjust enrichment."

Remedies include compensatory and punitive damages, restitution, and recovery of the amount of the unjust profit.

CMS-855I (12/18)

 Explains penalties for deliberately falsifying information on this application to gain or maintain enrollment in the Medicare Program





Section 15: Certification Statement and Signature

SECTION 15: CERTIFICATION STATEMENT AND SIGNATURE

As an individual practitioner, you are the only person who can sign this application. The authority to sign the application on your behalf may not be delegated to any other person.

The Certification Statement contains certain standards that must be met for initial and continuous enrollment in the Medicare program. Review these requirements carefully.

By signing this Certification Statement, you agree to adhere to all of the requirements listed therein and acknowledge that you may be denied entry into or have your billing privileges revoked from the Medicare program if any requirements are not met.

A. CERTIFICATION STATEMENT

You MUST SIGN AND DATE the certification statement below in order to be enrolled in the Medicare program. In doing so, you are attesting to meeting and maintaining the Medicare requirements stated below.

Under the penalty of perjury, I, the undersigned, certify to the following:

- 1. I have read the contents of this application, and the information contained herein is true, correct, and complete. If I become aware that any information in this application is not true, correct or complete, I agree to notify my designated Medicare Administrative Contractor of this fact in accordance with the time frames established in 42 C.F.R. section 424.516.
- 2. I authorize the Medicare Administrative Contractor to verify the information contained herein. I agree to notify the Medicare Administrative Contractor of any change in practice location, final adverse legal action, or any other changes to the information in this form in accordance with the timeframes established in 42 C.F.R. section 424.516. I understand that any change to my status as an individual practitioner may require the submission of a new application. I understand that any change in the business structure of my private practice may require the submission of a new application.
- 3. I have read and understand the Penalties for Falsifying Information, as printed in this application. I understand that any deliberate omission, misrepresentation, or falsification of any information contained in this application or contained in any deliberate alteration of any text on this application, may be punishable by criminal, civil, or administrative penalties including, but not limited to, the denial or revocation of Medicare billing privileges, and/or the imposition of fines, civil damages, and/or imprisonment.
- 4. I agree to abide by the Medicare laws, regulations and program instructions that apply to me or to the organization listed in section 4A of this application. The Medicare laws, regulations, and program instructions are available through the Medicare Administrative Contractor. I understand that payment of a claim by Medicare is conditioned upon the claim and the underlying transaction complying with such laws, regulations and program instructions (including, but not limited to, the Federal Anti-Kickback Statute, 42 U.S.C. section 1320a-7b(b) (section 11288(b) of the Social Security Act) and the Physician Self-Referral Law (Stark Law), 42 U.S.C. section 1395nn (section 1877 of the Social Security Act).
- 5. Neither I, nor any managing employee reported in this application, is currently sanctioned, suspended, debarred or excluded by Medicare or a State Health Care Program (e.g., Medicaid program), or any other Federal program, or is otherwise prohibited from providing services to Medicare or other federal program beneficiaries.
- I agree that any existing or future overpayment made to me, or to my business as reported in section 4A, by the Medicare program, may be recouped by Medicare through the withholding of future payments.
- 7. I understand that the Medicare identification number (PTAN) issued to me can only be used by me or by a Medicare enrolled provider or supplier to whom I have reassigned my benefits under current Medicare regulations when billing for services rendered by me.
- I will not knowingly present or cause to be presented a false or fraudulent claim for payment by Medicare and will not submit claims with deliberate ignorance or reckless disregard of their truth or falsity.
- I further certify that I am the individual practitioner who is applying for Medicare billing privileges and the signature below is my signature.

B. SIGNATURE AND DATE

First Name (Print)	Middle Initial	Last Name (Print)		Jr., Sr., M.D., etc.		
Practitioner Signature (First, Middle, Last Name, Jr	, Sr., M.D., etc.)		Date Signed (mmlddlyyyy	j		
In order to process this application it MUST be signed and dated.						

A: Certification Statement

- Medicare requirements providers must meet and maintain in order to bill Medicare
- By signing the form the individual provider agrees to adhere to the requirements listed





Section 15: Certification Statement and Signature

SECTION 15: CERTIFICATION STATEMENT AND SIGNATURE

As an individual practitioner, you are the only person who can sign this application. The authority to sign the application on your behalf may not be delegated to any other person.

The Certification Statement contains certain standards that must be met for initial and continuous enrollment in the Medicare program. Review these requirements carefully.

By signing this Certification Statement, you agree to adhere to all of the requirements listed therein and acknowledge that you may be denied entry into or have your billing privileges revoked from the Medicare program if any requirements are not met.

A. CERTIFICATION STATEMENT

You MUST SIGN AND DATE the certification statement below in order to be enrolled in the Medicare program. In doing so, you are attesting to meeting and maintaining the Medicare requirements stated below.

Under the penalty of perjury, I, the undersigned, certify to the following:

- I have read the contents of this application, and the information contained herein is true, correct, and complete. If I become aware that any information in this application is not true, correct or complete, I agree to notify my designated Medicare Administrative Contractor of this fact in accordance with the time frames established in 42 C.F.R. section 42.4.516.
- 2. I authorize the Medicare Administrative Contractor to verify the information contained herein. I agree to notify the Medicare Administrative Contractor of any change in practice location, final adverse legal action, or any other changes to the information in this form in accordance with the timeframes established in 42 C.F.R. section 424.516. I understand that any change to my status as an individual practitioner may require the submission of a new application. I understand that any change in the business structure of my private practice may require the submission of a new application.
- 3. I have read and understand the Penalties for Falsifying Information, as printed in this application. I understand that any deliberate omission, misrepresentation, or falsification of any information contained in this application or contained in any communication supplying information to Medicare, or any deliberate alteration of any text on this application, may be punishable by criminal, civil, or administrative penalties including, but not limited to, the denial or revocation of Medicare billing privileges, and/or the imposition of fines, civil damages, and/or imprisonment.
- 4. I agree to abide by the Medicare laws, regulations and program instructions that apply to me or to the organization listed in section 4A of this application. The Medicare laws, regulations, and program instructions are available through the Medicare Administrative Contractor. I understand that payment of a claim by Medicare is conditioned upon the claim and the underlying transaction complying with such laws, regulations and program instructions (including, but not limited to, the Federal Anti-Kickback statute, 42 U.S.C. section 1320a-7b(b) (section 11288(b) of the Social Security Act) and the Physician Self-Referral Law (Stark Law), 42 U.S.C. section 1395nn (section 1877 of the Social Security Act).
- 5. Neither I, nor any managing employee reported in this application, is currently sanctioned, suspended, debarred or excluded by Medicare or a State Health Care Program (e.g., Medicaid program), or any other Federal program, or is otherwise prohibited from providing services to Medicare or other federal program beneficiaries.
- I agree that any existing or future overpayment made to me, or to my business as reported in section 4A, by the Medicare program, may be recouped by Medicare through the withholding of future payments.
- I understand that the Medicare identification number (PTAN) issued to me can only be used by me or by a Medicare enrolled provider or supplier to whom I have reassigned my benefits under current Medicare regulations when billing for services rendered by me.
- I will not knowingly present or cause to be presented a false or fraudulent claim for payment by Medicare and will not submit claims with deliberate ignorance or reckless disregard of their truth or falsity.
- I further certify that I am the individual practitioner who is applying for Medicare billing privileges and the signature below is my signature.

B. SIGNATURE AND DATE					
First Name (Print)	Middle Initial	Last Name (Print))	Jr., Sr., M.D., etc.	
Practitioner Signature (First, Middle, Last Name, Jr	Sr., M.D., etc.)		Date Signed (mmlddlyyyy))	
In order to proce	ss this applicat	ion it MUST be	signed and dated.		
CMS-8551 (12/18)				23	

B: Signature and Date

- Signed only by the Individual provider
- Must be original signature in ink
- Stamped signatures are not acceptable





MEDICARE SUPPLIER ENROLLMENT APPLICATION PRIVACY ACT STATEMENT

The Authority for maintenance of the system is given under provisions of sections 1102(a) (Title 42 U.S.C. 1302(a)), 1128 (42 U.S.C. 1320a-7), 1814(a)) (42 U.S.C. 1395f(a)(1), 1815(a) (42 U.S.C. 1395g(a)), 1833(e) (42 U.S.C. 1395l(3)), 1871 (42 U.S.C. 1395hh), and 1886(d)(5)(F), (42 U.S.C. 1395ww(d)(5)(F) of the Social Security Act; 1842(r) (42 U.S.C. 1395u(r)); section 1124(a)(1) (42 U.S.C. 1320a-3(a)(1), and 1124A (42 U.S.C. 1320a-3a), section 4313, as amended, of the BBA of 1997; and section 31001(i) (31 U.S.C. 7701) of the DCIA (Pub. L. 104-134), as amended.

The Information collected here will be entered into the Provider Enrollment, Chain and Ownership System (PECOS).

PECOS will collect information provided by an applicant related to identity, qualifications, practice locations, ownership, billing agency information, reassignment of benefits, electronic funds transfer, the NPI and related organizations, PECOS will also maintain information on business owners, chain home offices and provider/chain associations, managing/ directing employees, partners, authorized and delegated officials, supervising physicians of the supplier, ambulance vehicle information, and/or interpreting physicians and related technicians. This system of records will contain the names, social security numbers (SSN), date of birth (DOB), and employer identification numbers (EIN) and NPI's for each disclosing entity, owners with 5 percent or more ownership or control interest, as well as managing/directing employees, Managing/ directing employees include general manager, business managers, administrators, directors, and other individuals who exercise operational or managerial control over the provider/ supplier. The system will also contain Medicare identification numbers (i.e., CCN, PTAN and the NPI), demographic data, professional data, past and present history as well as information regarding any adverse legal actions such as exclusions, sanctions, and felonious behavior.

The Privacy Act permits CMS to disclose information without an individual's consent if the information is to be used for a purpose that is compatible with the purpose(s) for which the information was collected. Any such disclosure of data is known as a "routine use." The CMS will only release PECOS information that can be associated with an individual as provided for under Section III "Proposed Routine Use Disclosures of Data in the System." Both identifiable and nonidentifiable data may be disclosed under a routine use. CMS will only collect the minimum personal data necessary to achieve the purpose of PECOS. Below is an abbreviated summary of the six routine uses. To view the routine uses in their entirety go to: https://www.cms.gov/Research-Statistics-Data-and-Systems/Computer-Data-and-Systems/Privacy/ Downloads/0532-PECOS.pdf.

- 1. To support CMS contractors, consultants, or grantees, who have been engaged by CMS to assist in the performance of a service related to this collection and who need to have access to the records in order to perform the activity.
- 2. To assist another Federal or state agency, agency of a state government or its fiscal agent to:
 - Contribute to the accuracy of CMS's proper payment of Medicare benefits,
 - b. Enable such agency to administer a Federal health benefits program that implements a health benefits program funded in whole or in part with federal funds, and/or
 - c. Evaluate and monitor the quality of home health care and contribute to the accuracy of health insurance
- 3. To assist an individual or organization for research, evaluation or epidemiological projects related to the prevention of disease or disability, or the restoration or maintenance of health, and for payment related projects.
- 4. To support the Department of Justice (DOJ), court or adjudicatory body when:
 - a. The agency or any component thereof, or
 - b. Any employee of the agency in his or her official capacity, or
 - c. Any employee of the agency in his or her individual capacity where the DOJ has agreed to represent the employee,
 - d. The United States Government, is a party to litigation and that the use of such records by the DOJ, court or adjudicatory body is compatible with the purpose for which CMS collected the records.
- 5. To assist a CMS contractor that assists in the administration of a CMS administered health benefits program, or to combat fraud, waste, or abuse in such program.
- 6. To assist another Federal agency to investigate potential fraud, waste, or abuse in, a health benefits program funded In whole or In part by Federal funds.

The applicant should be aware that the Computer Matching and Privacy Protection Act of 1988 (P.L. 100-503) amended the Privacy Act, 5 U.S.C. section 552a, to permit the government to verify information through computer matching.

PRA Disclosure Statement

According to the Paperwork Reduction Act of 1995, no persons are required to respond to a collection of information unless it displays a valid OMB control number. The valid OMB control number for this information collection is 0938-1355 (Expires 12/2021). The time required to complete this information collection is estimated to average 0.5 - 3 hours per response, including the time to review instructions, search existing data resources, gather the data needed, and complete and review the information collection. If you have comments concerning the accuracy of the time estimate(s) or suggestions for improving this form, please write to: CMS, 7500 Security Boulevard, Attn: PRA Reports Clearance Officer, Mail Stop C4-26-05, Baltimore, Maryland 21244-1850

****CMS Disclosure**** Please do not send applications, claims, payments, medical records or any documents containing sensitive information to the PRA Reports Clearance Office. Please note that any correspondence not pertaining to the information collection burden approved under the associated OMB control number listed on this form will not be reviewed, forwarded, or retained. If you have questions or concerns regarding where to submit your documents, please visit http://www.cms.gov/MedicareProviderSupEnroll.

CMS-8551 (12/18)



Supporting Documentation





Supporting Documentation

- The following key documents are required when applicable
 - CMS-588 Electronic Funds Transfer Authorization
 Agreement and voided check or bank letter
 - IRS CP-575, IRS 147C or other written IRS document with legal business name and TIN or EIN confirmation
 - National certification
 - Final adverse legal action documentation and resolution





Process After Submission





Process After Submission

- Contact person on application will receive by email
 - Acknowledgement Notice
 - Add to safe sender list
 - NGS-PE-Communications@anthem.com
 - Development requests for additional information
 - Respond within 30 days
 - Response letter
 - Deactivation for incomplete/no response to development request
 - Approval





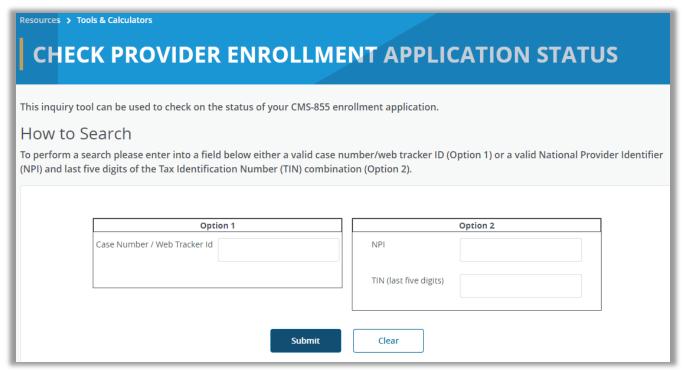
Check Application Status





Check Application Status

Go to our website > Resources > Tools & Calculators > Check Provider Enrollment **Application Status**







Check Application Status

- IVR system
 - Our website > Resources > Contact Us > Interactive Voice Response System
 - IVR will request following information after selecting Provider Enrollment
 - Case number/web tracker ID; or
 - National Provider Identifier (NPI) and Tax Identification Number (TIN of group) or Social Security Number (SSN of individual)



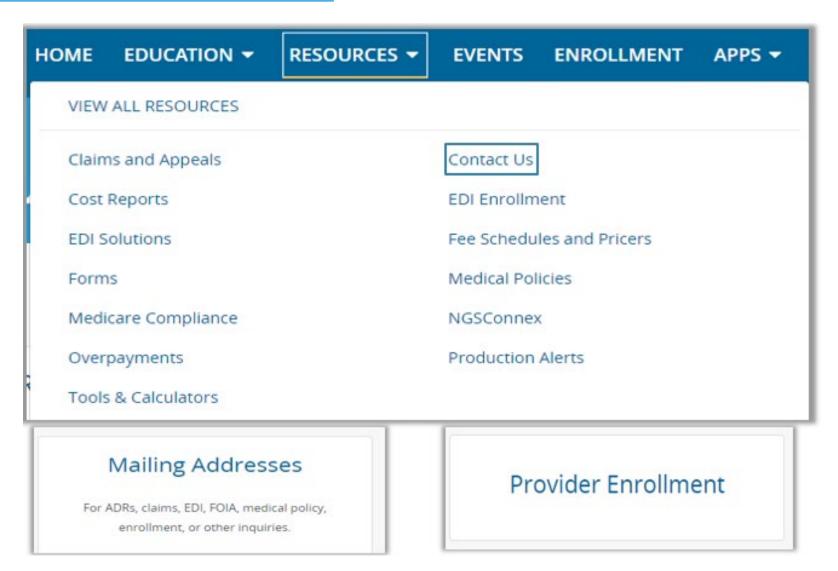


Resources





NGSMedicare.com







Resources

- Prevent Revalidation Processing Delays
- Supporting Documentation Required for Enrollment Revalidations





Thank You!

- Follow-up email
 - Attendees will be provided a Medicare University Course Code
- Questions?





