




Submitting Revalidation via CMS-855B Paper Application for Part B Providers

3/7/2023



CENTERS FOR MEDICARE & MEDICAID SERVICES

1966_0323




Disclaimer

National Government Services, Inc. has produced this material as an informational reference for providers furnishing services in our contract jurisdiction. National Government Services employees, agents, and staff make no representation, warranty, or guarantee that this compilation of Medicare information is error-free and will bear no responsibility or liability for the results or consequences of the use of this material. Although every reasonable effort has been made to assure the accuracy of the information within these pages at the time of publication, the Medicare Program is constantly changing, and it is the responsibility of each provider to remain abreast of the Medicare Program requirements. Any regulations, policies and/or guidelines cited in this publication are subject to change without further notice. Current Medicare regulations can be found on the <u>CMS website</u>.







No Recording

Attendees/providers are **never** permitted to record (tape record or **any** other method) our educational events. This applies to webinars, teleconferences, live events and any other type of National Government Services educational events.





Today's Presenters: Laura Brown, CPC and Susan Stafford PMP, COA, AMR

AGENDA

Completing Each Section and Tips to Avoid Processing Delays

Supporting Documentation

Process After Submission

Check Application Status

Resources








CMS-855B Paper Application










Who Should Complete This Application

 Group practices, clinics and suppliers such as independent laboratories, ambulance suppliers, portable X-ray suppliers, ambulatory surgical centers, etc.







Additional Instructions

BILLING NUMBER AND NATIONAL PROVIDER IDENTIFIER INFORMATION

The Provider Transaction Access Number (PTAN), often referred to as a Medicare Supplier Number or Medicare Billing Number, is a generic term for any number other than the National Provider Identifier (NPI) that is used by a supplier bill the Medicare program.

The NPI is the standard unique health identifier for health care providers and suppliers and is assigned by the National Plan and Provider Enumeration System (NPPES). To enroll in Medicare, you must obtain an NPI and furnish it on this application prior to enrolling in Medicare or when submitting a change to your existing Medicare enrollment information. Applying for the NPI is a process separate from Medicare enrollment. As a supplier, it is your responsibility to determine if you have "subparts." A subpart is a component of an organization (supplier) that furnishes healthcare and is not itself a legal entity. If you do have subparts. you must determine if they should obtain their own unique NPIs. Before you complete this enrollment application, you need to make those determinations and obtain NPI(s) accordingly. To obtain an NPI, you may apply online at https://NPPES.cms.hhs.gov. For more information about NPI enumeration, visit www.cms.gov/Regulations-and-Guidance/Administrative-Simplification/NationalProvIdentStand/enumeration.

NOTE: The Legal Business Name (LBN) and Tax Identification Number (TIN) that you furnish in section 2A must be the same LBN and TIN you used to obtain your NPI. Once this information is entered into PECOS from this application, your LBN, TIN and NPI must match exactly in both PECOS and NPPES.

Organizational Health Care Providers (Entity Type 2): Organizational health care providers are eligible for an Entity Type 2 NPI (Organizations). Organizational health care providers may have a single employee or thousands of employees. Examples of organizational providers include hospitals, home health agencies, groups/clinics, nursing homes, ambulance companies, health care provider corporations formed by groups/ individuals, and single member LLCs with an EIN, not individual health care providers.

Important: For NPI purposes, sole proprietors and sole proprietorships are considered to be "Type 1" providers. Organizations (e.g., corporations, partnerships) are treated as "Type 2" entities. When reporting the NPI of a sole proprietor on this application, therefore, the individual's Type 1 NPI should be reported; for organizations, the Type 2 NPI should be furnished.

To obtain an NPI, you may apply online at https://NPPES.cms.hhs.gov.

INSTRUCTIONS FOR COMPLETING AND SUBMITTING THIS APPLICATION

All information on this form is required with the exception of those fields specifically marked as "optional." Any field marked as optional is not required to be completed nor does it need to be updated or reported as a "change of information" as required in 42 C.F.R. section 424.516. However, it is highly recommended that if reported, these fields be kept up-to-date.

- This form must be typed. It may not be handwritten. If portions of this form are handwritten, the application may be returned to you by your MAC.
- · When necessary to report additional information, copy and complete the applicable section as needed. Attach all required supporting documentation.

CMS-8558 (Rev. 03/2021)

· Keep a copy of your completed Medicare enrollment package for your own records.

TIPS TO AVOID DELAYS IN YOUR ENROLLMENT

- To avoid delays in the enrollment process, you should:
- Complete all required sections, as shown in section 1.
- . Ensure that the legal business name shown in section 2 matches the name on the tax documents.
- · Ensure that the correspondence address shown in section 2 is the supplier's address.
- Enter your NPI(s) in the applicable section(s).
- · Include the Electronic Funds Transfer (EFT) Authorization Agreement (when applicable) with your enrollment application with a voided check or bank letter.
- Sign and date section 15.
- · Ensure all supporting documents are sent to your designated MAC.
- · The supplier pays the required application fee (via https://pecos.cms.hhs.gov/pecos/feePaymentWelcome.do) upon initial enrollment, the addition of a new business location, revalidation and, if requested, reactivation PRIOR to completing and submitting this application to the MAC.

ADDITIONAL INFORMATION

- You may visit our website to learn more about the enrollment process via the Internet-Based Provider Enrollment Chain and Ownership System (PECOS) at: https://www.cms.gov/Medicare/Provider-Enrollmentand-Certification/MedicareProviderSupEnroll/InternetbasedPECOS.html. Also, all of the CMS-855 applications are all located on the CMS webpage: https://www.cms.gov/medicare/cms-forms/cms-forms/ cms-forms-list.html. Simply enter "855" in the "Filter On:" box on this page and only the application forms will be displayed to choose from.
- · The MAC may request additional documentation to support and validate information reported on this application. You are responsible for providing this documentation within 30 days of the request per 42 C.F.R. section 424.525(a)(1).
- The information you provide on this form is protected under 5 U.S.C. section 552(b)(4) and/or (b)(6), respectively. For more information, see the last page of this application to read the Privacy Act Statement.

ACRONYMS COMMONLY USED IN THIS APPLICATION

C.F.R.: Code of Federal Regulations	NPI: National Provider Identifier
EFT: Electronic Funds Transfer	NPPES: National Plan and Provider Enumeration
EIN: Employer Identification Number	System
IHS: Indian Health Service	OTP: Opioid Treatment Program
IRS: Internal Revenue Service	PTAN: Provider Transaction Access Number also
LBN: Legal Business Name	referred to as the Medicare Identification Numbe
LLC: Limited Liability Corporation	SSN: Social Security Number
MAC: Medicare Administrative Contractor	TIN: Tax Identification Number

DEFINITIONS

NOTE: For the purposes of this CMS-855B application, the following definitions apply:

- Add: You are adding additional enrollment information to your existing information (e.g. practice) locations).
- · Change: You are replacing existing information with new information (e.g. billing agency, managing employee) or updating existing information (e.g. change in suite #, telephone #).
- Remove: You are removing existing enrollment information.

WHERE TO MAIL YOUR APPLICATION

Send this completed application with original signatures and all required documentation to your designated MAC. The MAC that services your State is responsible for processing your enrollment application. To locate the mailing address for your designated MAC, go to www.cms.gov/MedicareProviderSupEnroll.

CMS-8558 (Rev. 03/2021)





Section 1: Basic Information A.

- A: Reason for Submitting this Application
 - Select "You are revalidating your Medicare enrollment"

SECTION 1: BASIC INFORMATION

ALL APPLICANTS MUST COMPLETE THIS SECTION

A. REASON FOR SUBMITTING THIS APPLICATION

Check one box and complete the required sections of this application as indicated.

You are a new enrollee in Medicare	Complete all applicable sections
	Ambulance suppliers must complete Attachment 1
	IDTF suppliers must complete Attachme
	OTPs must complete Attachment 3
You are enrolling with another Medicare Administrative	Complete all applicable sections
Contractor (MAC)	Ambulance suppliers must complete Attachment 1
	IDTF suppliers must complete Attachme
	OTPs must complete Attachment 3
You are revalidating your Medicare enrollment	Complete all applicable sections
	Ambulance suppliers must complete Attachment 1
	IDTF suppliers must complete Attachme
	OTPs must complete Attachment 3
You are reactivating your Medicare enrollment	Complete all applicable sections
	Ambulance suppliers must complete Attachment 1
	IDTF suppliers must complete Attachme
	OTPs must complete Attachment 3
You are reporting a change to your Medicare enrollment information	Go to section 1B below
□ You are voluntarily terminating your Medicare enrollment	Section 1, 2A1, 13 (optional), and 15
Effective date of termination (mm/dd/yyyy):	Employers terminating Physician Assistant must complete sections 1, 2A1, 2F, 13 (actional) and 15
Medicare Identification Number:	(optional), and 15





Section 1: Basic Information B.

- B: What Information is Changing?
 - Optional during revalidation
 - Check all that apply

SECTION 1: BASIC INFORMATION (Continued)

B. WHAT INFORMATION IS CHANGING?

Check all that apply and complete the required sections.

Please note: When reporting ANY information, sections 1, 2A1, 3, and 15 MUST always be completed in addition to the information that is changing within the required section.

Changing Information	Required Sections
Business Identifying Information	1, 2A1, 3, 12, 13 (optional) and 15 and 6 for the signer if that authorized or delegated official has not been established for this supplier
☐ Final Adverse Legal Actions	1, 2A1, 3, 12, 13 (optional) and 15 and 6 for the signer if that authorized or delegated official has not been established for this supplier
Medical Specialty Information	1, 2A, 2B, 3, 4, 12, 13 (optional), and 15 and 6 for the signer if that authorized or delegated official has not been established for this supplier
Supplier Specific Information	1, 2A1, 2A2-2A4, 2B-2F (as applicable), 3, 12,13 (optional), and 15 and 6 for the signer that authorized or delegated official has not been established for this supplier
Physician Assistant Employment Terminations	 2A1, 2F, 3, 13 (optional) and 15 and 6 for the signer if that authorized or delegated official has not been established for this supplier
Private Practice Business Information	 2A, 3, 4A, 12, 13 (optional) and 15 and 6 for the signer if that authorized or delegated official has not been established for this supplier
Change of Ownership (Hospitals, Hospital Departments, Portable X-Ray Suppliers and Ambulatory Surgical Centers Only)	Complete all sections and provide a copy of the sales agreement
Ownership Interest and/or Managing Control Information (Organizations)	1, 2A1, 3, 5, 13, and 15, and 6 for the signer i that authorized or delegated official has not been established for this supplier
Ownership Interest and/or Managing Control Information (Individuals)	 2A1, 3, 6, 13, and 15, and another 6 for the signer if that authorized or delegated official has not been established for this supplier
Managing Employee Information	1, 2A1, 3, 6, 12, 13 (optional), and 15 and 6 for the signer if that authorized or delegated official has not been established for this supplier

CMS-855B (Rev. 03/2021)





Section 1: Basic Information B.

Changing Information	Required Sections
Address Information Correspondence Mailing Address Medicare Beneficiary Medical Records Storage Address Practice Location Address Remittance Notices/Special Payment Mailing Address Base of Operations Address for Mobile or Portable Suppliers (location of Business Office or Dispatcher/ Scheduler)	 2A, 3, 12, 13 (optional) and 15 AND sections 2A3, 2A4, 4A, 4B, 4C, end/or 4E as applicable for the address that is being changed and 6 for the signer if that authorized or delegated official has not been established for this supplier
Billing Agency Information	1, 2A1, 3, 8, 13 (optional) and 15 and 6 for the signer if that authorized or delegated official has not been established for this supplier
Authorized Official(s) and/or Delegated Official(s)	 2A1, 3, 13, 15A1 (if you are an Authorized Official) or 15B1 (if you are a delegated official), and another 6 for the signer if that authorized or delegated official has not been established for this supplier
Any other information not specified above	 2A1, 3, 12 (if applicable), 13 (optional) and 15 and the applicable section or sub-section that is changing and 6 for the signer if that authorized or delegated official has not been established for this supplier
	established for this supplier
ATTACHMENT 1: AMBULANCE SERVICE SUPPLIERS (ONLY)	
ATTACHMENT 1: AMBULANCE SERVICE SUPPLIERS (ONLY) Changing Information Ambulance Supplier Transport Type	Required Sections 1, 2A, 3, 12, 13 (optional) and 15 and 6 for the signer if that authorized or delegated official has not been established for this supplier
Changing Information	Required Sections 1, 2A, 3, 12, 13 (optional) and 15 and 6 for the signer if that authorized or delegated official has not been established for this supplier Attachment 1(A) 1, 2A, 3, 12, 13 (optional) and 15 and 6 for the signer if that authorized or delegated official
Changing Information Ambulance Supplier Transport Type	Required Sections 1, 2A, 3, 12, 13 (optional) and 15 and 6 for the signer if that authorized or delegated official has not been established for this supplier Attachment 1(A) 1, 2A, 3, 12, 13 (optional) and 15 and 6 for the
Changing Information Ambulance Supplier Transport Type	Required Sections 1, 2A, 3, 12, 13 (optional) and 15 and 6 for the signer if that authorized or delegated official has not been established for this supplier Attachment 1(A) 1, 2A, 3, 12, 13 (optional) and 15 and 6 for the signer if that authorized or delegated official has not been established for this supplier
Changing Information Ambulance Supplier Transport Type Geographic Area State License Information	Required Sections 1, 2A, 3, 12, 13 (optional) and 15 and 6 for the signer if that authorized or delegated official has not been established for this supplier Attachment 1(A) 1, 2A, 3, 12, 13 (optional) and 15 and 6 for the signer if that authorized or delegated official has not been established for this supplier Attachment 1(B) 1, 2A, 3, 12, 13 (optional) and 15 and 6 for the signer if that authorized or delegated official has not been established for this supplier Attachment 1(C)
Changing Information Ambulance Supplier Transport Type Geographic Area	Required Sections 1, 2A, 3, 12, 13 (optional) and 15 and 6 for the signer if that authorized or delegated official has not been established for this supplier Attachment 1(A) 1, 2A, 3, 12, 13 (optional) and 15 and 6 for the signer if that authorized or delegated official has not been established for this supplier Attachment 1(B) 1, 2A, 3, 12, 13 (optional) and 15 and 6 for the signer if that authorized or delegated official has not been established for this supplier

Changing Information	Required Sections
CPT-4 and HCPCS Codes	 2A, 3, 12, 13 (optional) and 15 and 6 for the signer if that authorized or delegated official has not been established for this supplier
	Attachment 2(B)
Interpreting Physician Information	 2A, 3, 12, 13 (optional) and 15 and 6 for the signer if that authorized or delegated official has not been established for this supplier
	Attachment 2(C)
Personnel (Technicians) Who Perform Tests	1, 2A, 3, 12, 13 (optional) and 15 and 6 for the signer if that authorized or delegated official

has not been established for this supplier
Attachment 2(D)
 1, 2A, 3, 12, 13 (optional) and 15 and 6 for the signer if that authorized or delegated official has not been established for this supplier
Attachment 2(E)

ATTACHMENT 3: OPIOID TREATMENT PROGRAMS (ONLY)

SECTION 1: BASIC INFORMATION (Continued)

Changing Information	Required Sections
Opioid Treatment Program Personnel – Ordering Personnel Identification	1, 2A1, 3, 12, 13 (optional) and 15 and 6 fo the signer if that authorized or delegated official has not been established for this supplier
	Attachment 3A
 Opioid Treatment Program Personnel – Dispensing Personnel Identification 	1, 2A1, 3, 12, 13 (optional) and 15 and 6 for the signer if that authorized or delegated official has not been established for this supplier
	Attachment 3B



ationa

government

SERVICES

6

CMS-855B (Rev. 03/2021)



Section 2: Identifying Information A1.A2.

- A: Supplier Identification Information
 - 1. Business Information
 - ✓ Indicate legal business name and TIN as it appears on the IRS document
 - ✓ Indicate other name and identify the type of business structure
 - 2. License/Certification/ Registration Information
 - ✓ Provide state license information

	ION INFORMATION		
1. BUSINESS INFORMATION			
Legal Business Name as Reported	to the Internal Revenue Service		Tax Identification Number (TIN)
Medicare Identification Number (i	PTAN) (if issued)	National Provider Identif	ier (NPI)
Other Name (if applicable)			
Other Name (IT applicable)			
Type of Other Name (if app	licable). Check box indicat	ing Type of Other Nan	ne:
Former Legal Business Na	ame		
Doing Business As Name			
Other (Describe):			
government supplier, indica provide an IRS Form 501(c)(Proprietary Non-Profit (Submit IRS Fo Disregarded Entity (Subm	3)). rm 501(c)(3)	auaruon, government-	owned entities do not need to
NOTE: If a checkbox identif be defaulted to "Proprietar		gistered with the IRS i	s not completed, the supplier wil
Identify the type of organiz	ational structure of this su	pplier: (Check one)	
Corporation			
Limited Liability Company	y		
Partnership			
Sole Proprietor			
Other (Specify):		_	
Is this supplier an Indian He	alth Service (IHS) Facility?		
2. LICENSE/CERTIFICATION/			will see at in contine DD. If an
			will report in section 2B. If no formation is not applicable.
a. Active License Informatio	'n		
License Not Applicable			
License Number	Effective Date (mm/dd	(уууу)	State Where Issued
License Number			





Section 2: Identifying Information A2.A3.A4.

- A: Supplier Identification Information (continued)
 - 2. License/Certification/ Registration Information
 - 3. Correspondence Mailing Address
 - ✓ Cannot be a billing agency address
 - ✓ If change, furnish effective date
 - 4. Medical Record Correspondence Address
 - ✓ Check box if same as correspondence address
 - ✓ Cannot be a billing agency address

SECTION 2: IDENTIFYING INFORMATION (Continued) b. Active Certification Information Complete the appropriate subsection(s) below for your supplier type as you will report in section 28. If no subsection is associated with your supplier type, check the box stating the information is not applicable. "If you are certified by a national entity, put the word "all" in the "State Where issued" data field. Certification Not Applicable Certification Number Effective Date (mm/dd/yyyy) State Where Issued" Certifying Entity (Specialty Board, State, Other) State address where correspondence will be sent to the supplier listed in section 2A1 by your designated MAC. This address on the a billing agent or agency's address or a medical management company address. If you are reporting a change to your Correspondence Mailing Address, check the box below. This will replace any current Correspondence Mailing Address on file. Change Effective Date (mm/dd/yyyy): Attention (optional) Correspondence Mailing Address Line 1 (P.O. Box or Street Name and Number) Correspondence Mailing Address Line 2 (Suite, Room, Apt. #, etc.) E-mail Address (Ff applicable) Chyfrown State Telephone Number (if applicable) Fax Number (if applicable) E-mail Address where the medical record correspondence will be sent to the supplier listed in section 2A1 by your designated MAC. This information would be used for any medical record review requests.
Certification Number Effective Date (mm/dd/yyyy) State Where Issued* Certifying Entity (Specialty Board, State, Other) State Where Issued* 3. CORRESPONDENCE MAILING ADDRESS This is the address where correspondence will be sent to the supplier listed in section 2A1 by your designated MAC. This address cannot be a billing agent or agency's address or a medical management company address. If you are reporting a change to your Correspondence Mailing Address, check the box below. This will replace any current Correspondence Mailing Address on file. Change Effective Date (mm/dd/yyyy): Attention (optional) Correspondence Mailing Address Line 1 (P.O. Box or Street Name and Number) Correspondence Mailing Address Line 2 (Suite, Room, Apt. #, etc.) City/Town State ZIP Code + 4 Telephone Number (If applicable) Fax Number (If applicable) Fax Number (If applicable) Fax Number (If applicable) Linis is the address where the medical record correspondence will be sent to the supplier listed in section 2A1 by your designated MAC. This information would be used for any medical record review requests. Check here if your Medical Record Correspondence Address should be mailed to your Correspondence Address to your Medical Record Correspondence Address should be mailed to your Correspondence Address where the box below. This will
Certifying Entity (Specialty Board, State, Other) 3. CORRESPONDENCE MAILING ADDRESS This is the address where correspondence will be sent to the supplier listed in section 2A1 by your designated MAC. This address cannot be a billing agent or agency's address or a medical management company address. If you are reporting a change to your Correspondence Mailing Address on file. Change Effective Date (mmidd/yyyy): Attention (optional) Correspondence Mailing Address tine 1 (P.O. Box or Street Name and Number) Correspondence Mailing Address Line 1 (P.O. Box or Street Name and Number) Correspondence Mailing Address Line 2 (Suite, Room, Apt. #, etc.) CitryTown State ZIP Code + 4 Telephone Number (if applicable) Fax Number (if applicable) E-mail Address (if applicable) A MEDICAL RECORD CORRESPONDENCE ADDRESS This is the address where the medical record correspondence will be sent to the supplier listed in section 2A1 by your designated MAC. This information would be used for any medical record review requests. Check here if your Medical Record Correspondence Address should be mailed to your Correspondence Address in section 2A3 (above) and skip this section. If you are reporting a change to your Medical Record Correspondence Address, check the box below. This will
3. CORRESPONDENCE MAILING ADDRESS This is the address where correspondence will be sent to the supplier listed in section 2A1 by your designated MAC. This address cannot be a billing agent or agency's address or a medical management company address. If you are reporting a change to your Correspondence Mailing Address, check the box below. This will replace any current Correspondence Mailing Address on file. □ change Effective Date (mm/dd/yyyy): Attention (optional) Correspondence Mailing Address Line 1 (P.O. Box or Street Name and Number) Correspondence Mailing Address Line 2 (Suite, Room, Apt. #, etc.) City/Town City/Town State ZIP Code + 4 Telephone Number (If applicable) Fax Number (If applicable) E-mail Address (If applicable) 4. MEDICAL RECORD CORRESPONDENCE ADDRESS This is the address where the medical record correspondence will be sent to the supplier listed in section 2A1 by your designated MAC. This information would be used for any medical record review requests. □ Check here if your Medical Record Correspondence Address should be mailed to your Correspondence Address should be mailed to your Correspondence Address should be mailed to your Correspondence Address to your Medical Record Correspondence Address should be mailed to your Correspondence Address in section 2A3 (above) and skip this section.
This is the address where correspondence will be sent to the supplier listed in section 2A1 by your designated MAC. This address cannot be a billing agent or agency's address or a medical management company address. If you are reporting a change to your Correspondence Mailing Address on file. Change Effective Date (mm/dd/yyyy): Attention (optional) Correspondence Mailing Address Line 1 (P.O. Box or Street Name and Number) Correspondence Mailing Address Line 2 (Suite, Room, Apt. #, etc.) CitryTown State ZIP Code + 4 Telephone Number (If applicable) Fax Number (If applicable) E-mail Address (If applicable) 4. MEDICAL RECORD CORRESPONDENCE ADDRESS This is the address where the medical record correspondence will be sent to the supplier listed in section 2A1 by your designated MAC. This information would be used for any medical record review requests. Chack here if your Medical Record Correspondence Address should be mailed to your Correspondence Address insection 2A3 (above) and skip this section.
MAC. This address cannot be a billing agent or agency's address or a medical management company address. If you are reporting a change to your Correspondence Mailing Address, check the box below. This will replace any current Correspondence Mailing Address on file. Change Effective Date (mm/dd/yyyy): Attention (optional) Correspondence Mailing Address Line 1 (P.O. Box or Street Name and Number) Correspondence Mailing Address Line 1 (P.O. Box or Street Name and Number) Correspondence Mailing Address Line 2 (Suite, Room, Apt. #, etc.) City/Town State ZIP Code + 4 Telephone Number (if applicable) Fax Number (if applicable) E-mail Address (if applicable) Attention correspondence Address on Correspondence will be sent to the supplier listed in section 2A1 by your designated MAC. This information would be used for any medical record review requests. Check here if your Medical Record Correspondence Address should be mailed to your Correspondence Address in section 2A3 (above) and skip this section.
any current Correspondence Mailing Address on file. Change Effective Date (mm/dd/yyyy): Attention (optional) Correspondence Mailing Address Line 1 (P.O. Box or Street Name and Number) Correspondence Mailing Address Line 2 (Suite, Room, Apt. #, etc.) City/Town State ZIP Code + 4 Telephone Number (if applicable) Fax Number (if applicable) E-mail Address (if applicable) 4. MEDICAL RECORD CORRESPONDENCE ADDRESS This is the address where the medical record correspondence will be sent to the supplier listed in section 2A1 by your designated MA2. This information would be used for any medical record review requests. Check here if your Medical Record Correspondence Address should be mailed to your Correspondence Address in section 2A3 (above) and skip this section.
Attention (optional) Correspondence Mailing Address Line 1 (P.O. Box or Street Name and Number) Correspondence Mailing Address Line 2 (Suite, Room, Apt. #, etc.) Citry/Town State Telephone Number (If applicable) Fax Number (If applicable) Email Address (If applicable) Fax Number (If applicable) Email Address (If applicable) Check here if your Medical Record Correspondence will be sent to the supplier listed in section 2A1 by your designated MAC. This information would be used for any medical record review requests. Check here if your Medical Record Correspondence Address should be mailed to your Correspondence Address should be mailed to your Correspondence Address in section 2A3 (above) and skip this section. If you are reporting a change to your Medical Record Correspondence Address, check the box below. This will
Correspondence Mailing Address Line 1 (P.O. Box or Street Name and Number) Correspondence Mailing Address Line 2 (Suite, Room, Apt. #, etc.) Citry/Town State ZIP Code + 4 Telephone Number (If applicable) Fax Number (If applicable) E-mail Address (If applicable) 4. MEDICAL RECORD CORRESPONDENCE ADDRESS This is the address where the medical record correspondence will be sent to the supplier listed in section 2A1 by your designated MA2. This information would be used for any medical record review requests. Check here if your Medical Record Correspondence Address should be mailed to your Correspondence Address should be mailed to your Correspondence Address in section 2A3 (above) and skip this section. If you are reporting a change to your Medical Record Correspondence Address, check the box below. This will
Correspondence Mailing Address Line 2 (Suite, Room, Apt. #, etc.) Citry/Town State ZIP Code + 4 Telephone Number (if applicable) Fax Number (if applicable) Email Address (if applicable) 4. MEDICAL RECORD CORRESPONDENCE ADDRESS This is the address where the medical record correspondence will be sent to the supplier listed in section 2A1 by your designated MAC. This information would be used for any medical record review requests. □ Check here if your Medical Record Correspondence Address should be mailed to your Correspondence Address in section 2A3 (above) and skip this section. If you are reporting a change to your Medical Record Correspondence Address, check the box below. This will
City/Town State ZIP Code + 4 Telephone Number (if applicable) Fax Number (if applicable) E-mail Address (if applicable) 4. MEDICAL RECORD CORRESPONDENCE ADDRESS E-mail Address (if applicable) E-mail Address (if applicable) This is the address where the medical record correspondence will be sent to the supplier listed in section 2A1 by your designated MAC. This information would be used for any medical record review requests. Check here if your Medical Record Correspondence Address should be mailed to your Correspondence Address in section 2A3 (above) and skip this section. If you are reporting a change to your Medical Record Correspondence Address, check the box below. This will
Telephone Number (if applicable) Fax Number (if applicable) E-mail Address (if applicable) 4. MEDICAL RECORD CORRESPONDENCE ADDRESS E-mail Address (if applicable) It is is the address where the medical record correspondence will be sent to the supplier listed in section 2A1 by your designated MAC. This information would be used for any medical record review requests. Check here if your Medical Record Correspondence Address should be mailed to your Correspondence Address in section 2A3 (above) and skip this section. If you are reporting a change to your Medical Record Correspondence Address, check the box below. This will
MEDICAL RECORD CORRESPONDENCE ADDRESS This is the address where the medical record correspondence will be sent to the supplier listed in section 2A1 by your designated MAC. This information would be used for any medical record review requests. Check here if your Medical Record Correspondence Address should be mailed to your Correspondence Address in section 2A3 (above) and skip this section. If you are reporting a change to your Medical Record Correspondence Address, check the box below. This will
This is the address where the medical record correspondence will be sent to the supplier listed in section 2A1 by your designated MAC. This information would be used for any medical record review requests. Check here if your Medical Record Correspondence Address should be mailed to your Correspondence Address in section 2A3 (above) and skip this section. If you are reporting a change to your Medical Record Correspondence Address, check the box below. This will
by your designated MAC. This information would be used for any medical record review requests. Check here if your Medical Record Correspondence Address should be mailed to your Correspondence Address in section 2A3 (above) and skip this section. If you are reporting a change to your Medical Record Correspondence Address, check the box below. This will
Address in section 2A3 (above) and skip this section. If you are reporting a change to your Medical Record Correspondence Address, check the box below. This will
replace any carrent measure record correspondence Address on me.
Change Effective Date (mm/dd/yyyy):
Attention (optional)
Medical Record Correspondence Mailing Address Line 1 (P.O. Box or Street Name and Number)
Medical Record Correspondence Mailing Address Line 2 (Suite, Room, Apt. #, etc.)
City/Town State ZIP Code + 4
Telephone Number (if applicable) Fax Number (if applicable) E-mail Address (if applicable)
CM5-8558 (Rev. 03/2021) 9





Section 2: Identifying Information B.C.

- B: Type of Supplier
- C: Hospitals Only
 - 1. Answer question then follow instructions
 - 2. List each hospital department if billing separately along with PTANs and NPIs

SECTION 2: IDENTIFYING INFORMATION (Continued)

B. TYPE OF SUPPLIER

Check the appropriate box to identify the type of supplier you are enrolling as with Medicare. If you are more than one type of supplier, submit a separate application for each type. If you change the type of service that you provide (i.e., become a different supplier type), submit a new application.

Your organization must meet all Federal and State requirements for the type of supplier checked below.

Type of Supplier: (Check one only)

Mass Immunization (Roster Biller On
Opioid Treatment Program
Pharmacy
Physical/Occupational Therapy Group
Practice
Portable X-ray Supplier
Radiation Therapy Center
Other (Specify):

Note: Only use "other" checkbox if your supplier type is eligible to enroll and bill the Medicare program but is not reflected in the list of suppliers. If you are unsure if you are eligible to enroll contact your designated MAC before you submit this application.

C. HOSPITALS ONLY

This section should only be completed by hospitals that are currently enrolled or enrolling with a MAC (the Part A Medicare contractor), and will be billing a MAC for Medicare Part B services, as follows:

- · Hospitals requiring a Part B billing number to provide pathology services.
- · Hospitals requiring a Medicare Part B billing number to provide purchased tests to other Medicare Part B hillers
- · If the hospital requires more than one departmental Part B billing number to bill for Part B practitioner services, list each department needing a number.

If your organization is not a hospital, and believes it will need a Part B billing number, contact the designated MAC to determine if this form should be submitted

NOTE: Only complete this section if the clinic/hospital department is located within the hospital. If your hospital is enrolling a clinic that is not located within the hospital, do not complete this section.

Check "Clinic/Group Practice" in section 2B and complete this entire application for the clinic/group practice. 1. Are you going to:

□ bill for the entire hospital with one billing number? (If yes, continue to section 2D.) separately bill for each hospital department? (If yes, answer question 2.)

2. List the hospital departments for which you plan to bill separately

DEPARTMENT	MEDICARE IDENTIFICATION NUMBER	NPI
-		

CMS-855B (Rev. 03/2021





in Private

Section 2: Identifying Information D.E.F.

- D: PT/OT Groups Only
 - PT/OT in group setting
 - Complete all Yes/No questions
- E: Accreditation for Ambulatory Surgical Centers
 - Check accredited or not accredited
 - Name of accredited organization and accredited effective date or expiration date
- F: Employer Terminating Physician Assistants Only
 - If a physician assistant is no longer active with your group/clinic: identify termination date, name, PTAN and NPI


D. PHYSICAL THERAPY (PT)	AND OCCUPATIONAL	THERAPY (OT) GROUPS O	NIY
1. Does this group ONLY rend			
 Does this group maintain p 			
 Does this group own, lease 			
4. Is this private office space (
5. Does this group provide PT	/OT services outside of it	ts office and/or patients' hom	nes?OYes ONo
If you responded YES to quest that gives the group exclusive			py of any written agreemen
E. ACCREDITATION FOR AM	BULATORY SURGICAL	CENTERS (ASCs) ONLY	
NOTE: Copy and complete this	s section if more than or	ne accreditation needs to be	reported.
Check one of the following ar	is accredited.		
The enrolling ASC supplier	is not accredited (includ	es exempt suppliers).	
Name of Accrediting Organization			
Effective Date of Current Accreditati	on (mm/dd/yyyy)	Expiration of Current Accreditation	on (mm/dd/yyyy)
ASSISTANTS Complete this section if you a arrangement of a PA(s). Healt	re a health care provide	r corporation and you are dis	scontinuing the employment
E EMPLOYER TERMINATING ASSISTANTS Complete this section if you a arrangement of a PA(s). Healt organizational information. PA'S NAME	re a health care provide h care provider corporat	r corporation and you are dis tions must also complete sect	scontinuing the employment
ASSISTANTS Complete this section if you a arrangement of a PA(s). Healt organizational information.	re a health care provide h care provider corporat EFFECTIVE DATE	r corporation and you are dis tions must also complete sect PA'S MEDICARE	scontinuing the employment tion 2A1 with your
ASSISTANTS Complete this section if you a arrangement of a PA(s). Healt organizational information.	re a health care provide h care provider corporat EFFECTIVE DATE	r corporation and you are dis tions must also complete sect PA'S MEDICARE	scontinuing the employment tion 2A1 with your
ASSISTANTS Complete this section if you a arrangement of a PA(s). Healt organizational information.	re a health care provide h care provider corporat EFFECTIVE DATE	r corporation and you are dis tions must also complete sect PA'S MEDICARE	scontinuing the employment tion 2A1 with your
ASSISTANTS Complete this section if you a arrangement of a PA(s). Healt organizational information.	re a health care provide h care provider corporat EFFECTIVE DATE	r corporation and you are dis tions must also complete sect PA'S MEDICARE	scontinuing the employment tion 2A1 with your
ASSISTANTS Complete this section if you a arrangement of a PA(s). Healt organizational information.	re a health care provide h care provider corporat EFFECTIVE DATE	r corporation and you are dis tions must also complete sect PA'S MEDICARE	scontinuing the employment tion 2A1 with your
ASSISTANTS Complete this section if you a arrangement of a PA(s). Healt organizational information.	re a health care provide h care provider corporat EFFECTIVE DATE	r corporation and you are dis tions must also complete sect PA'S MEDICARE	scontinuing the employment tion 2A1 with your
ASSISTANTS Complete this section if you a arrangement of a PA(s). Healt organizational information.	re a health care provide h care provider corporat EFFECTIVE DATE	r corporation and you are dis tions must also complete sect PA'S MEDICARE	scontinuing the employment tion 2A1 with your
ASSISTANTS Complete this section if you a arrangement of a PA(s). Healt organizational information.	re a health care provide h care provider corporat EFFECTIVE DATE	r corporation and you are dis tions must also complete sect PA'S MEDICARE	scontinuing the employment tion 2A1 with your
ASSISTANTS Complete this section if you a arrangement of a PA(s). Healt organizational information.	re a health care provide h care provider corporat EFFECTIVE DATE	r corporation and you are dis tions must also complete sect PA'S MEDICARE	scontinuing the employment tion 2A1 with your
ASSISTANTS Complete this section if you a arrangement of a PA(s). Healt organizational information.	re a health care provide h care provider corporat EFFECTIVE DATE	r corporation and you are dis tions must also complete sect PA'S MEDICARE	scontinuing the employment tion 2A1 with your
ASSISTANTS Complete this section if you a arrangement of a PA(s). Healt organizational information.	re a health care provide h care provider corporat EFFECTIVE DATE	r corporation and you are dis tions must also complete sect PA'S MEDICARE	scontinuing the employment tion 2A1 with your
ASSISTANTS Complete this section if you a arrangement of a PA(s). Healt organizational information.	re a health care provide h care provider corporat EFFECTIVE DATE	r corporation and you are dis tions must also complete sect PA'S MEDICARE	scontinuing the employment tion 2A1 with your
ASSISTANTS Complete this section if you a arrangement of a PA(s). Healt organizational information.	re a health care provide h care provider corporat EFFECTIVE DATE	r corporation and you are dis tions must also complete sect PA'S MEDICARE	scontinuing the employment tion 2A1 with your
ASSISTANTS Complete this section if you a arrangement of a PA(s). Healt organizational information.	re a health care provide h care provider corporat EFFECTIVE DATE	r corporation and you are dis tions must also complete sect PA'S MEDICARE	scontinuing the employment tion 2A1 with your
ASSISTANTS Complete this section if you a arrangement of a PA(s). Healt organizational information.	re a health care provide h care provider corporat EFFECTIVE DATE	r corporation and you are dis tions must also complete sect PA'S MEDICARE	scontinuing the employment tion 2A1 with your





Section 3: Final Adverse Legal Actions

- A: Federal and State Convictions
- B: Exclusions, Revocations or Suspensions
- C: Final, Adverse Legal Action History
 - · If no adverse legal action, check "No"
 - If any, check "Yes", then list details in section C2 and attach final adverse legal action documentation and/or resolutions







Section 4: Practice Location Information

- Instructions on reporting practice locations in this section
- Report all practice locations including
 - Ambulatory Surgical Centers
 - Hospital
 - Retirement or Assisted Living Community
 - Skilled Nursing Facility or Other Nursing Facility
 - Other health care facilities
 - Administrative Office when performing house calls, which could be home address

SECTION 4: PRACTICE LOCATION INFORMATION

INSTRUCTIONS

This section captures information about the physical location(s) where you currently provide health care services. If you operate a mobile facility or portable unit, provide the address for the "Base of Operations," as well as vehicle information and the geographic area serviced by these facilities or units.

MOBILE FACILITY AND/OR PORTABLE UNIT

A "mobile facility" is generally a mobile home, trailer, or other large vehicle that has been converted, equipped, and licensed to render health care services. These vehicles usually travel to local shopping centers or community centers to see and treat patients inside the vehicle.

A "portable unit" is when the supplier transports medical equipment to a fixed location (e.g., physician's office, nursing home) to render services to the patient.

The most common types of mobile facilities/portable units are mobile IDTFs, portable X-ray suppliers, portable mammography, and mobile clinics. Physicians and non-physician practitioners (e.g., nurse practitioners, physician assistants) who perform services at multiple locations (e.g., house calls, assisted living facilities) are not considered to be mobile facilities/portable units.

A. PRACTICE LOCATION INFORMATION

Complete this section for each of your practice locations where you render services to Medicare beneficiaries. This includes all locations you will disclose on claims forms for reimbursement. If you have and see patients at more than one private practice location or health care facility, **copy and complete this section for each location**.

All reported practice location addresses must be a specific street address as recorded by the United States Postal Service. Your practice location must be the physical location where you render services to Medicare beneficiaries. Your practice location address cannot be a Post Office (PO.) Box.

If you render services in a hospital, retirement or assisted living community, and/or other health care facilities, furnish the name, address and telephone number for those facilities.

If you only render services in patients' homes (house calls only), you may supply your home address in this section if you do not have a separate office. In section 403 explain that this address is for administrative purposes only and that all services are rendered in patients' homes. You must then also complete section 4D1 as appropriate.

Only report those practice locations that are within the jurisdiction of the designated MAC to which you will be submitting this application. If you have to report practice locations outside the jurisdiction of the designated MAC to which you are submitting this application you must submit a separate CMS-855B Enrollment Application to the MAC that has jurisdiction for those locations. If you are enrolling for the first time, or if you are adding a new practice location, the date you provide should be the date you saw your first Medicare patient at this location.

CMS-855B (Rev. 03/2021)





Section 4: Practice Location Information A.

- A: Practice location information
 - Copy and complete section for each practice location where services are rendered
 - \checkmark List all NPIs and PTANs associated
 - Indicate primary practice location
 - If add or remove, furnish effective date
 - Add new location, supply date first saw Medicare patient

A. PRACTICE LOCATION INFORM	ATION (Conti	nued)		
If you are changing information ab location information, check the app in this section.				
Change Add Remov	e Effec	tive Date (mm/dd/yyyy):	
Practice Location Name ("Doing Business As			~	
Practice Location Street Address Line 1 (Stre	et Name and Num	ber – NOT a P.O. Box)		
Practice Location Street Address Line 2 (Suit	e Room Ant # et			
Tractice Excelsion Street Address Ene 2 (Sur	e, noom, spc *, e	(ha.)		
City/Town		State		ZIP Code + 4
Telephone Number (if applicable)	Fax Number (if a	pplicable)	E-mail Address (i	if applicable)
Medicare Identification Number for this loc	ation – PTAN (if iss	ued) National Provider Ide	ntifier (NPI)	
Is this your primary practice location?	Date you saw or w	ill see your first Medicare p	atient at this pract	ice location (mm/dd/yyyy)
O Yes ○ No				
Is your private practice location rep	orted above lo	cated in a:		
Ambulatory Surgical Center				
Group Practice Office/Clinic				
 Home/Business Office for Admin 	istrative Use Or	ılv		
 Hospital or Hospital Department 		,		
Indian Health Services (IHS) or Tr		nmunity		
Retirement or Assisted Living	ibar racincy cor	initiality .		
Skilled Nursing Facility or Other	Nursing Facility			
Other Health Care Facility (Speci				
CLIA Number for this location (if applicable				
CLIA Number for this location (ir appricable	,			
Attack a serie of the most surrout CUA and				_
Attach a copy of the most current CLIA cert FDA/Radiology (Mammography) Certification			on this applicatio	n.
5. 5 1.				
Attach a copy of the most current FDA cert	fications for each r	practice location(s) reported	on this applicatio	n.





Section 4: Practice Location Information B.C.

- B: Remittance notices/ special payments
 - Check the appropriate "special payments" box and follow instructions
 - If change, furnish effective date and special payment address
- C: Medicare Beneficiary Medical Records Storage Address
 - Check box if stored at practice location
 - Paper Storage
 - ✓ Address cannot be P.O. Box/Drop Box
 - Electronic Storage
 - ✓ Example: EPIC
 - If add or remove, furnish effective date

B. REMITTANCE NOTICES/SPECIAL	CATION INFORMATION (Continued	<i>u</i> /
	nce notices and special payments should	he sent for services rendered at
the practice location(s) reported in	n section 4A. Please note that payments , payments will be made in the name of t	will be made in your name or, if a
	ments via electronic funds transfer (EFT) below should indicate where all other p ents) should be sent.	
Check here if your Remittance I Address in section 4A above an	Notice/Special Payments should be maile nd skip this section, OR	d to your Primary Practice Location
Check here if your Remittance I section 2A3 and skip this sectio	Notice/Special Payments should be maile on.	d to your Correspondence Address in
If you are reporting a change to y below and furnish the effective da	your Remittance Notice/Special Payments ate.	Mailing Address, check the box
Change Effective Date ((mm/dd/yyyy):	
Special Payments Address Line 1 (P.O. Box	or Street Name and Number)	
Constal Deservate Address Line 2.45, 11, 12	and Ant. B. stal	
Special Payments Address Line 2 (Suite, Ro	oom, Apt. #, etc.)	
City/Town	State	ZIP Code + 4
C. MEDICARE BENEFICIARY MEDIC	CAL RECORDS STORAGE ADDRESS	
If your Medicare beneficiaries' me	edical records are stored at a location oth	er than the Practice Location
	plete this section with the name and add	ress of the storage location. This
includes the records for both curre	ent and former Medicare beneficiaries.	-
includes the records for both curre Post office boxes and drop boxes a records are maintained. The record IDTFs and mobile facilities/portabl		where Medicare beneficiaries' ords of another practitioner. For ist be under the supplier's control.
includes the records for both curve Post office boxes and drop boxes a records are maintained. The recor IDTFs and mobile facilities/portabl If all records are stored at the Prace section.	ent and former Medicare beneficiaries. are not acceptable as a physical address rds must be your records and not the reco le units, the patients' medical records mu	where Medicare beneficiaries' ords of another practitioner. For ist be under the supplier's control.
includes the records for both curre Post office boxes and drop boxes : records are maintained. The recorr IDTFs and mobile facilities/portabl If all records are stored at the Practi- section. Records are stored at the Practi- If you are adding or removing a st	ent and former Medicare beneficiaries. are not acceptable as a physical address of must be your records and not the reco le units, the patients' medical records mu ctice Location reported in section 4A, cho	where Medicare beneficiaries' ords of another practitioner. For Ist be under the supplier's control. eck the box below and skip this
includes the records for both curre Post office boxes and drop boxe records are maintained. The recor IDTFs and mobile facilities/portable if all records are stored at the Prace section. Records are stored at the Practi If you are adding or removing a st date.	ent and former Medicare beneficiaries. are not acceptable as a physical address of smust be your records and not the recc le units, the patients' medical records mu ctice Location reported in section 4A, che ice Location reported in section 4A. torage location, check the applicable box	where Medicare beneficiaries' ords of another practitioner. For ist be under the supplier's control. eck the box below and skip this
Includes the records for both curre Post office boxes and drop boxes records are maintained. The record IDTFs and mobile facilities/portable if all records are stored at the Praction. Records are stored at the Praction if you are adding or removing a st date. Add Remove Effective	ent and former Medicare beneficiaries. are not acceptable as a physical address of must be your records and not the rec le units, the patients' medical records mu ctice Location reported in section 4A, che ice Location reported in section 4A.	where Medicare beneficiaries' ords of another practitioner. For Ist be under the supplier's control. eck the box below and skip this
Includes the records for both curre Post office boxes and drop boxes is records are maintained. The record IDTFs and mobile facilities/portable If all records are stored at the Practi If you are adding or removing a st date. Add Remove Effect 1. Paper Storage	ent and former Medicare beneficiaries. are not acceptable as a physical address of smust be your records and not the recc le units, the patients' medical records mu ctice Location reported in section 4A, che ice Location reported in section 4A. torage location, check the applicable box	where Medicare beneficiaries' ords of another practitioner. For Ist be under the supplier's control. eck the box below and skip this
Includes the records for both curre Post office boxes and drop boxes records are maintained. The record IDTFs and mobile facilities/portable if all records are stored at the Praction. Records are stored at the Praction if you are adding or removing a st date. Add Remove Effective	ent and former Medicare beneficiaries. are not acceptable as a physical address of smust be your records and not the recc le units, the patients' medical records mu ctice Location reported in section 4A, che ice Location reported in section 4A. torage location, check the applicable box	where Medicare beneficiaries' ords of another practitioner. For Ist be under the supplier's control. eck the box below and skip this
Includes the records for both curre Post office boxes and drop boxes is records are maintained. The record IDTFs and mobile facilities/portable If all records are stored at the Practi If you are adding or removing a st date. Add Remove Effect 1. Paper Storage	ent and former Medicare beneficiaries. are not acceptable as a physical address of smust be your records and not the rec- le units, the patients' medical records mu- ctice Location reported in section 4A, chr ice Location reported in section 4A. torage location, check the applicable box ective Date (mm/dd/yyyy):	where Medicare beneficiaries' ords of another practitioner. For Ist be under the supplier's control. eck the box below and skip this
Includes the records for both curre Post office boxes and drop boxes records are maintained. The recor IDTFs and mobile facilities/portable if all records are stored at the Practi If you are adding or removing a st date. Add Remove Effe 1. Paper Storage Name of Storage Facility Storage Facility Address Line 1 (Street Nam	ent and former Medicare beneficiaries. are not acceptable as a physical address of must be your records and not the reco- le units, the patients' medical records mu- ctice Location reported in section 4A, che ice Location reported in section 4A. torage location, check the applicable box ective Date (mm/dd/yyyy):	where Medicare beneficiaries' ords of another practitioner. For Ist be under the supplier's control. eck the box below and skip this
Includes the records for both curre Post office boxes and drop boxes is records are maintained. The record IDTFs and mobile facilities/portable If all records are stored at the Practi If you are adding or removing a st date. Add Remove Effect 1. Paper Storage Name of Storage Facility	ent and former Medicare beneficiaries. are not acceptable as a physical address of must be your records and not the reco- le units, the patients' medical records mu- ctice Location reported in section 4A, che ice Location reported in section 4A. torage location, check the applicable box ective Date (mm/dd/yyyy):	where Medicare beneficiaries' ords of another practitioner. For ist be under the supplier's control. eck the box below and skip this
Includes the records for both curre Post office boxes and drop boxes i a records are maintained. The record IDTFs and mobile facilities/portable if all records are stored at the Practi If you are adding or removing a st date. Add Remove Effe 1. Paper Storage Name of Storage Facility Storage Facility Address Line 1 (Street Name)	ent and former Medicare beneficiaries. are not acceptable as a physical address of must be your records and not the reco- le units, the patients' medical records mu- ctice Location reported in section 4A, che ice Location reported in section 4A. torage location, check the applicable box ective Date (mm/dd/yyyy):	where Medicare beneficiaries' ords of another practitioner. For ist be under the supplier's control. eck the box below and skip this
Includes the records for both curre Post office boxes and drop boxes records are maintained. The recor IDTFs and mobile facilities/portable fall records are stored at the Practi if you are adding or removing a st date. Add Remove Effe 1. Paper Storage Name of Storage Facility Storage Facility Address Line 1 (Street Nam Storage Facility Address Line 2 (Suite, Roo	ent and former Medicare beneficiaries. are not acceptable as a physical address ds must be your records and not the reco le units, the patients' medical records mu- ctice Location reported in section 4A, chu- ice Location reported in section 4A. torage location, check the applicable box active Date (mm/dd/yyyy):	where Medicare beneficiaries' ords of another practitioner. For ist be under the supplier's control. eck the box below and skip this x below and furnish the effective
includes the records for both curre Post office boxes and drop boxes records are maintained. The recor IDTFs and mobile facilities/portable fall records are stored at the Practi if you are adding or removing a st date. 1 Aaport Storage Name of Storage Facility Storage Facility Address Line 1 (Street Nam Storage Facility Address Line 2 (Suite, Roo City/Town 2. Electronic Storage	ent and former Medicare beneficiaries. are not acceptable as a physical address ds must be your records and not the reco le units, the patients' medical records mu- citice Location reported in section 4A, chu- ice Location reported in section 4A. torage location, check the applicable box active Date (mmldd/yyyy):	where Medicare beneficiaries' ords of another practitioner. For ist be under the supplier's control. eck the box below and skip this x below and furnish the effective
Includes the records for both curre Post office boxes and drop boxes is records are maintained. The record IDTFs and mobile facilities/portable If all records are stored at the Practi- If you are adding or removing a st date. Add Remove Effe 1. Paper Storage Name of Storage Facility Storage Facility Address Line 1 (Street Nam Storage Facility Address Line 2 (Suite, Roo City/Town 2. Electronic Storage Do you store your patient medical if yes, identify where/how these re	ent and former Medicare beneficiaries. are not acceptable as a physical address ds must be your records and not the reco le units, the patients' medical records mu- ctice Location reported in section 4A, chu- ice Location reported in section 4A. torage location, check the applicable box active Date (mm/dd/yyyy):	Vere Medicare beneficiaries' ords of another practitioner. For ist be under the supplier's control. eck the box below and skip this k below and furnish the effective





Section 4: Practice Location Information D.

- D: Rendering Services in Patients' Homes
 - 1. Initial Reporting and/or Additions
 - ✓ Indicate entire state or city/town, county and/or zip codes
 - 2. Deletions
 - ✓ Indicate areas deleting from existing enrollment
 - 3. Comments/Special Circumstances
 - Explain any unique circumstances concerning your practice location or the method by which you render health care services (e.g., house calls only)

	N INFORMATION (Conti	indedy	
D. RENDERING SERVICES IN PATIENTS' HO			
List the city/town, county, state/territory, patients' homes or, if previously reported			
If you provide health care services in mor different MACs, complete a separate CMS			
 Initial Reporting and/or Additions If you are reporting or adding an entire s 	tate/territory, check the box	below and specify the state	territory.
Entire State/Territory of			
If services are only provided in selected ci if you are not servicing the entire city/tow		ide the locations below. Onl	y list ZIP co
CITY/TOWN	COUNTY	STATE/ TERRITORY	ZIP COD
2. Deletions If you are deleting an entire state/territor Entire State/Territory of fservices are no longer provided in selec codes if you are not deleting service in th CITY/TOWN	ted cities/towns or counties,	provide the locations below	v. Only list
3. Comments/Special Circumstances Explain any unique circumstances concerr health care services (e.g., practice on cert) or the method by which yo	ou render
Explain any unique circumstances concern) or the method by which yo	ou re

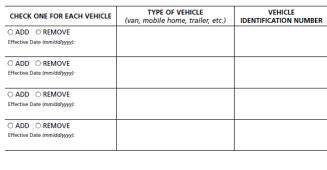




Section 4: Practice Location Information E.F.

- E: Base of Operation Address for Mobile or Portable Suppliers
 - Check box if address is the same as the practice location, otherwise furnish address of business office or dispatcher/scheduler
 - If add or remove, furnish effective date
- F: Vehicle Information
 - If add or remove, furnish effective date

SECTION 4: PRACTICE LOCATION INFORMATION (Continued) F. Base of Operations Address for Mobile or Portable Suppliers (Location of Business Office or Dispatche Schodulor) The base of operations is the location from where personnel are dispatched, where mobile/portable equipment is stored, and when applicable, where vehicles are parked when not in use NOTE: When necessary to report more than one base of operations, copy and complete this section for eac hase of operations If you are changing information about currently reported information, check the applicable box, furnish the effective date, and complete the appropriate fields in this section Change Add Remove Effective Date (mm/dd/vvvv) Check here and skip to section 4F if the "Base of Operations" address is the same as the "Practice Location listed in section 4A. Rase of Operations Street Address Line 1 (Street Name and Number Base of Operations Street Address Line 2 (Suite, Room, etc. IP Code + 4 Telephone Number (if applicab Fax Number (if applicable mail Address (if applicable F. Vehicle Information If the mobile health care services are rendered inside a vehicle, such as a mobile home or trailer, furnish the following vehicle information below. Do not provide information about vehicles that are used only to transport medical equipment (e.g., when the equipment is transported in a van but is used in a fixed setting such as a doctor's office) or ambulance vehicles. If more than four vehicles are used, copy and complete this section as needed. For each vehicle, submit a copy of all health care related permits/licenses/registrations If you are adding or removing information, check the applicable box, furnish the effective date, and complete the appropriate fields in this section TYPE OF VEHICLE VEHICLE CHECK ONE FOR EACH VEHICLE IDENTIFICATION NUMBER (van. mobile home, trailer, etc.)



CMS-8558 (Rev. 03/2021)





Section 4: Practice Location Information G.

- G: Geographic Location for Mobile or Portable Suppliers
 - 1. Initial Reporting and/or Additional
 - ✓ Indicate entire state or city/town, county and/or zip codes
 - 2. Deletions
 - ✓ Indicate areas deleting from existing enrollment

SECTION 4: PRACTICE LOCATION	N INFORMATION (Conti	nued)	
G. Geographic Location for Mobile OR Po Renders Services Provide the city/town, county, state/territ services are rendered.			
NOTE: If you provide mobile or portable territories are serviced by different MACs MAC's jurisdiction.			
 Initial Reporting and/or Additions If you are reporting or adding an entire 	tate/territory, check the box	below and specify the state	/territor
Entire State/Territory of			
If services are only provided in selected c codes if you are not servicing the entire of		de the locations below. Onl	y list ZIP
CITY/TOWN	COUNTY	STATE/ TERRITORY	ZIP CO
Deletions If you are deleting an entire state/territo □Entire State/Territory of	ry, check the box below and a	specify the state/territory.	
If services are no longer provided in selec codes if you are not deleting service in th	e entire city/town or county.		-
CITY/TOWN	COUNTY	STATE/ TERRITORY	ZIP CC
	1]	1





Section 5: Ownership Interest and/or Managing Control Information (Organizations)

- Instructions on organizations to report in this section
- Individuals report in Section 6

SECTION 5: OWNERSHIP INTEREST AND/OR MANAGING CONTROL INFORMATION (ORGANIZATIONS)

NOTE: Only report organizations in this section. Individuals must be reported in section 6

Complete this section with information about all organizations that have 5 percent or more (direct or indirect) ownership interest of, any partnership interest in, and/or managing control of, the supplier identified in Section 2, as well as information on any adverse legal actions that have been imposed against that organization. For examples of organizations that should be reported here, visit our Web site: <u>www.cms.hhs.gov/MedicareProviderSupEnrol</u>]. If there is more than one organization that should be reported, copy and complete this section for each.

NOTE: It is not necessary for the organization reported in 2A1 to report itself in this section.

The supplier must submit an organizational structure diagram/flowchart identifying all the entities listed in section 5 and their relationships with the supplier and each other.

MANAGING CONTROL (ORGANIZATIONS)

Any organization that exercises operational or managerial control over the supplier, or conducts the day-today operations of the supplier, is a managing organization and must be reported. The organization need not have an ownership interest in the supplier in order to qualify as a managing organization.

Report the entity under the role of "managing control" if, for instance, an entity:

- a. has direct responsibility for the performance of your organization AND
- b. is capable of changing the leadership, allocation of resources, or other processes of your organization to improve performance.

Suppliers should also report any managing relationship with a management services organization under contract with the supplier to furnish management services for the business.

Faculty practice plans, university-based health systems, hospital outpatient departments, medical foundations, and groups that primarily treat enrollees of group model HMOs should review this definition of managing control (organizations) carefully to determine if it applies

SPECIAL TYPES OF ORGANIZATIONS

Governmental/Tribal Organizations

If a federal, state, county, city or other level of government, or an Indian tribe, will be legally and financially responsible for Medicare payments received (including any potential overpayments), the name of that government or Indian tribe should be reported as an owner. The supplier must submit a letter on the letterhead of the responsible government (e.g., government agency) or tribal organization that attests that the government or tribal organization will be legally and financially responsible in the event that there is any outstanding debt owed to CMS. This letter must be signed by an appointed or elected official of the government or tribal organization who has the authority to legally and financially bind the government or tribal organization to the laws, regulations, and program instructions of the Medicare program.

Non-Profit, Charitable and Religious Organizations

Many non-profit organizations are charitable or religious in nature, and are operated and/or managed by a board of trustees or other governing body. The actual name of the board of trustees or other governing body should be reported in this section. While the organization should be listed in section 5, individual board members should be listed in section 6. Each non-profit organization should submit a copy of a 501(c)(3) document verifying its non-profit status.

CMS-855B (Rev. 03/2021)





Section 5: Ownership Interest and/or Managing Control Information (Organizations) A.

- A: Organization Identifying Information
 - · Check the box "not applicable"
 - Complete entire section for each organization
 - ✓ Five percent or more ownership
 - ✓ Managing control
 - ✓ Partnership interest
 - If add or remove, furnish effective date

II organizations that have any o 5 percent or more ownership Managing control of the supp		must also complete	section 5B.	
	of the following n	nust be reported in s	ection 5:	
Managing control of the supp	of the supplier,			
A partnership interest in the s				
A management services organ the business	ization under cor	tract with the suppl	lier to furnish m	anagement services for
wning/Managing organizations Corporations (including non-p			/pes:	
Partnerships and Limited Partr				
Limited Liability Companies				
Charitable and/or Religious or	ganizations			
Governmental and/or Tribal or	ganizations			
. ORGANIZATION WITH OWNER	SHIP INTEREST AI	D/OR MANAGING	CONTROL-IDEN	TIFICATION
Not Applicable				
you are changing information a or this organization, check the a				
this section.				
Change 🗌 Add 🗌 Rem	ove Effec	tive Date (mm/dd/yy	yy):	
heck all that apply:				
5 Percent or More Ownership I	nterest 🗆 Part	ner Managing	Control	
egal Business Name as Reported to the				
Doing Business As" Name (if applicable))			
ddress Line 1 (Street Name and Numbe	e)			
dures chie i (street name and number	<i>.</i>			
ddress Line 2 (Suite, Room, etc.)				
ddress Line 2 (Suite, Room, etc.) ity/Town		State		ZIP Code + 4
	Fax Number (if a		E-mail Address	
ity/Town	-		Medicare Identi	(if applicable)
ity/Town elephone Number (if applicable)	-	pplicable)		(if applicable)
ity/Town elephone Number (if applicable) ational Provider Identifier (NPI) rhat is the effective date this owner acc	Tax Identification	pplicable) n Number (Required)	Medicare Identi location – PTAN	(if applicable) fication Number for this (if issued)
ity/Town elephone Number (if applicable) ational Provider Identifier (NPI)	Tax Identification	pplicable) n Number (Required)	Medicare Identi location – PTAN	(if applicable) fication Number for this (if issued)
ity/Town elephone Number (if applicable) ational Provider Identifier (NPI) rhat is the effective date this owner acc	Tax Identification	pplicable) n Number (Required) ne supplier identified in s	Medicare Identi location – PTAN section 2A1 of this a	if applicable) fication Number for this (if issued) oplication?
ity/Town alephone Number (<i>if applicable</i>) ational Provider Identifier (NPI) that is the effective date this owner acc amiddlyyyy) that is the effective date this organizati	Tax Identification	pplicable) n Number (Required) ne supplier identified in s	Medicare Identi location – PTAN section 2A1 of this a	if applicable) fication Number for this (if issued) oplication?





Section 5: Ownership Interest and/or Managing Control Information (Organizations) B.

- B: Final Adverse Legal Action History
 - If no adverse legal action, check "No"
 - If any, check "Yes", then list details in section B2 and attach final adverse legal action documentation and/or resolutions

B. FINAL ADVERSE LEGAL ACTION HISTORY		
Complete this section for the organization reported i regarding what to report, please refer to section 3 of		If you need additional information
NOTE: If reporting more than one organization, copy reported.	and complete sectio	ns 5A and 5B for each organizatio
 Has this organization in section 5A above, under a had a final adverse legal action listed in section 3 		
○ YES – continue below ○ NO – skip to sect		
If yes, report each final adverse legal action, whe court/administrative body that imposed the action		e federal or state agency or the
NOTE: To satisfy the reporting requirement, section 5 attachments must be included.		in its entirety, and all applicable
FINAL ADVERSE LEGAL ACTION	DATE	ACTION TAKEN BY
CM5-8558 (Rev. 032021)		





Section 6: Ownership Interest and/or Managing Control Information (Individuals)

- Instructions on individuals to report in this section
- Organizations report in Section 5

SECTION 6: OWNERSHIP INTEREST AND/OR MANAGING CONTROL INFORMATION (INDIVIDUALS)

NOTE: Only report individuals in this section. Organizations must be reported in section 5

NOTE: A supplier MUST have at least ONE organizational or individual owner, ONE managing employee and ONE Authorized Official. In addition, all Authorized Officials and/or Delegated Officials must complete this section, as well as the individuals listed below.

The following individuals must be reported in section 6A:

- All persons who have a 5 percent or greater direct or indirect ownership interest in the supplier (For more
 information on "direct" and "indirect" owners, go to <u>www.cms.hhs.gov/MedicareProviderSupEnroll</u>.);
- If (and only if) the supplier is a corporation (whether for-profit or non-profit), all officers and directors of the supplier;
- All managing employees of the supplier;
- All individuals with a partnership interest in the supplier, regardless of the percentage of ownership the
 partner has; and
- Authorized and delegated officials. All Authorized Officials must identify one other relationship of 5%
 or greater direct/indirect owner, Partner or Director/Officer. All Delegated Officials must identify one
 other relationship but can select managing employee as other relationship. NOTE: If you need additional
 information regarding who to report, please refer to section 15 of this application.

Example: A supplier is 100 percent owned by Company C, which itself is 100 percent owned by Individual D. Assume that Company C is reported in section 5A as an owner of the supplier. Assume further that Individual D, as an indirect owner of the supplier, is reported in section 6A. Based on this example, the supplier would check the "5 percent or Greater Direct/Indirect Owner" box in section 6A.

NOTE: All partners within a partnership must be reported on this application. This applies to both "General" and "Limited" partnerships. For instance, if a limited partnership has several limited partners and each of them only has a 1 percent interest in the supplier, each limited partner must be reported on this application, even though each owns less than 5 percent. The 5 percent threshold primarily applies to corporations and other organizations that are not partnerships.

Non-Profit, Charitable or Religious Organizations: If you are a non-profit charitable or religious organization that has no organizational or individual owners (only board members, directors or managers), you should complete this section and submit a 5016()3) document verifying non-profit status with your application.

For purposes of this application, the terms "officer," "director," and "managing employee" are defined as follows:

- Officer is any person whose position is listed as being that of an officer in the supplier's "articles of
 incorporation" or "corporate bylaws," or anyone who is appointed by the board of directors as an officer in
 accordance with the supplier's corporate bylaws.
- Director is a member of the supplier's "board of directors." It does not necessarily include a person who
 may have the word "director" in his/her job title (e.g., departmental director, director of operations).
 Moreover, where a supplier has a governing body that does not use the term "board of directors," the
 members of that governing body will still be considered "directors." Thus, if the supplier has a governing
 body titled "board of trustees" (as opposed to "board of directors"), the individual trustees are considered
 "directors" for Medicare enrollment purposes.
- Managing Employee means a general manager, business manager, administrator, director, or other individual who exercises operational or managerial control over, or who directly or indirectly conducts, the day-to-day operations of the supplier, either under contract or through some other arrangement, regardless of whether the individual is a W-2 employee of the supplier.

NOTE: If a governmental or tribal organization will be legally and financially responsible for Medicare payments received (per the instructions for Governmental/Tribal Organizations in section 5), the supplier is only required to report its managing employees in section 6. Owners, partners, officers, and directors do not need to be reported, except those who are listed as authorized or delegated officials on this application.

Any information on final adverse actions that have been imposed against the individuals reported in section 6A must be furnished. If there is more than one individual, copy and complete this section for each individual.

CMS-855B (Rev. 03/2021)





Section 6: Ownership Interest and/or Managing Control Information (Individuals) A.

- A: Individuals Identifying Information
 - Complete entire section for each individual
 - ✓ Five percent or more ownership
 - ✓ Managing control
 - ✓ Partnership interest
 - ✓ Director/Officer
 - Relationship to provider (select all that apply)
 - If add or remove, furnish effective date

(INDIVIDUALS) (HIP INTEREST	AND/OR MANAGING CO	ONTROL—I	DENTIFICATION
			ent ownership interest and/ ish the effective date, and		
🗌 Change 🛛 🗋 Add	l 🗌 Remov	re Effecti	ve Date (mm/dd/yyyy):		
individual's informati Numbers (ITINs) to fo	ion as listed w reign nationa otain a Social S	ith the Social S Is and others w ecurity Numbe	per of each person listed in Security Administration. IRS who have federal tax report er (SSN) from the Social Sec	issues Indiv ting or filing	idual Tax Identificatior g requirements and
First Name		Middle Initial	Last Name		Jr., Sr.,M.D., etc.
Title				Date of	Birth (mmlddlyyyy)
Social Security Number (S	SN) or Individual 1	ax Identification M	Number (ITIN)		
Authorized Official Delegated Official Partner What is the effective	date this own		Director/Officer Contracted Managin W-2 Managing Empl vnership of the supplier ide	loyee	
Authorized Official Delegated Official Partner What is the effective application? (mm/dd/ What is the effective	date this own (yyyy) date this indiv	er acquired ov	Contracted Managin W-2 Managing Empl	entified in se	ection 2A1 of this
Authorized Official Delegated Official Partner What is the effective application? (mm/dd) What is the effective of this application? (i	date this own (yyyy) date this india mm/dd/yyyy)	er acquired ov vidual acquirec	Contracted Managin	entified in se	ection 2A1 of this
application? (mm/dd/	date this own (yyyy) date this india mm/dd/yyyy)	er acquired ov vidual acquirec	Contracted Managin	entified in se	ection 2A1 of this
Authorized Official Delegated Official Partner What is the effective application? (mm/dd) What is the effective of this application? (date this own (yyyy) date this india mm/dd/yyyy)	er acquired ov vidual acquirec	Contracted Managin	entified in se	ection 2A1 of this
Authorized Official Delegated Official Partner What is the effective application? (mm/dd) What is the effective of this application? (date this own (yyyy) date this india mm/dd/yyyy)	er acquired ov vidual acquirec	Contracted Managin	entified in se	ection 2A1 of this
Authorized Official Delegated Official Partner What is the effective application? (mm/dd) What is the effective of this application? (i	date this own (yyyy) date this india mm/dd/yyyy)	er acquired ov vidual acquirec	Contracted Managin	entified in se	ection 2A1 of this
Authorized Official Delegated Official Partner What is the effective application? (mm/dd) What is the effective of this application? (i	date this own (yyyy) date this india mm/dd/yyyy)	er acquired ov vidual acquirec	Contracted Managin	entified in se	ection 2A1 of this
Authorized Official Delegated Official Partner What is the effective application? (<i>mm/dd</i>) What is the effective of this application? (<i>i</i>	date this own (yyyy) date this india mm/dd/yyyy)	er acquired ov vidual acquirec	Contracted Managin	entified in se	ection 2A1 of this
Authorized Official Delegated Official Partner What is the effective application? (<i>mm/dd</i>) What is the effective of this application? (<i>i</i>	date this own (yyyy) date this india mm/dd/yyyy)	er acquired ov vidual acquirec	Contracted Managin	entified in se	ection 2A1 of this
Authorized Official Delegated Official Partner What is the effective application? (<i>mm/dd</i>) What is the effective of this application? (<i>i</i>	date this own (yyyy) date this india mm/dd/yyyy)	er acquired ov vidual acquirec	Contracted Managin	entified in se	ection 2A1 of this
Authorized Official Delegated Official Partner What is the effective application? (<i>mm/dd</i>) What is the effective of this application? (<i>i</i>	date this own (yyyy) date this india mm/dd/yyyy)	er acquired ov vidual acquirec	Contracted Managin	entified in se	ection 2A1 of this
Authorized Official Delegated Official Partner What is the effective application? (mm/dd) What is the effective of this application? (i	date this own (yyyy) date this india mm/dd/yyyy)	er acquired ov vidual acquirec	Contracted Managin	entified in se	ection 2A1 of this





Section 6: Ownership Interest and/or Managing Control Information (Individuals) B.

- B: Final Adverse Legal Action History
 - If no adverse legal action, check "No"
 - If any, check "Yes", then list details in section B2 and attach final adverse legal action documentation and/or resolutions

regarding what to report, please refer to section 3 of this ap		vou need additional information
	lication.	
NOTE: If reporting more than one individual, copy and comp reported.	ete sections	6A and 6B for each individual
 Has the individual in section 6A above, under any current final adverse legal action listed in section 3 of this applic 		
○ YES - continue below ○ NO - skip to section 8		
If yes, report each final adverse legal action, when it occu court/administrative body that imposed the action.	rred, and th	le federal or state agency or the
NOTE: To satisfy the reporting requirement, section 6B2 must attachments must be included.	be filled ou	t in its entirety, and all applicable
FINAL ADVERSE LEGAL ACTION	DATE	ACTION TAKEN BY
SECTION 7: THIS SECTION INTENTIONALLY LEFT	BLANK	
SECTION 7: THIS SECTION INTENTIONALLY LEFT	BLANK	
SECTION 7: THIS SECTION INTENTIONALLY LEFT	BLANK	
SECTION 7: THIS SECTION INTENTIONALLY LEFT	BLANK	
SECTION 7: THIS SECTION INTENTIONALLY LEFT	BLANK	
SECTION 7: THIS SECTION INTENTIONALLY LEFT	BLANK	
SECTION 7: THIS SECTION INTENTIONALLY LEFT	BLANK	





Section 8: Billing Agency/Agent Information

- Check box if section does not apply, otherwise furnish billing agency information
- If add or remove, furnish effective date

Note: Entities using a billing agency are responsible for claims submitted on their behalf

If you use a billing age	ency/agent you must co		ith to prepare and submit your clain if you use a billing agency/agent, yo ehalf.	
NOTE: The billing age 2A3 of this application		ot be the correspondence	e mailing address completed in section	on
Check here if this see	ection does not apply ar	nd skip to section 12.		
			ent or adding or removing billing ag e, and complete the appropriate fiel	
Change Add	Remove Ef	ffective Date (mm/dd/yyyy	/):	
BILLING AGENCY/AGE	NT NAME AND ADDRE	ss		
Legal Business as reported	to the Internal Revenue Serv	ice or Individual Name as Repor	ted to the Social Security Administration	
If Billing Agent: Date of Bi	th (mm/dd/yyyy)			
Billing Agency Tax Identific	ation Number or Billing Age	nt Social Security Number (requi	ired)	
Billing Agency/Agent "Doir	ng Business As" Name (if app	licable)		
Billing Agency/Agent Addr	ess Line 1 (Street Name and I	Number)		
Billing Agency/Agent Addr	ess Line 2 (Suite, Room, Apt.	#, etc.)		
City/Town		State	ZIP Code + 4	
Telephone Number	Fax Number (if appli	cable) E-mail Address (if	applicable)	
SECTION & THIS		ONALLY LEFT BLANK	x	
SECTION 9. THIS	SECTION INTENTION	JNALLI LEFI BLANK	x	
SECTION 10: THIS	SECTION INTENT	IONALLY LEFT BLAN	IK	
			IK	
SECTION 11: THIS	SECTION INTENT	IONALLY LEFT BLAN		
SECTION 11: THIS	SECTION INTENT	IONALLY LEFT BLAN		
SECTION 11: THIS	SECTION INTENT	IONALLY LEFT BLAN		
SECTION 11: THIS	SECTION INTENT	IONALLY LEFT BLAN		
SECTION 11: THIS	SECTION INTENT	IONALLY LEFT BLAN		
SECTION 11: THIS	SECTION INTENT	IONALLY LEFT BLAN		
SECTION 11: THIS	SECTION INTENT	IONALLY LEFT BLAN		
SECTION 11: THIS	SECTION INTENT	IONALLY LEFT BLAN		





Section 12: Supporting Documentation Information

Required documentation

SECTION 12: SUPPORTING DOCUMENTATION INFORMATION

This section lists the documents that, if applicable, must be submitted with this completed enrollment application. If you are enrolling for the first time, or resultivating or revalidating your enrollment you must submit applicable documents. When reporting a change of information, only submit documents that apply to the change reported. Your designated Medicare Administrative Contractor (MAC) may request, at any time during the enrollment process, documentation to support or validate information reported on this application. In addition, your designated MAC may also request documents from you other than those identified in this section as are necessary to ensure correct billing of Medicare.

- □ Completed Form CMS-855R, Individual Reassignment of Medicare Benefits, for the individual practitioner(s) if you will be submitting claims and receiving payments for the individual practitioner(s) who will be rendering services as part of your group/clinic or other health care organization. A CMS-855I is necessary if the individual practitioner does not have a current Medicare enrollment in the state.
- Copy(s) of all final adverse legal action documentation (e.g., notifications, resolutions, and reinstatement letters).
- Completed Form CMS-460, Medicare Participating Physician or Supplier Agreement.
- NOTE: The CMS-460 must be submitted for all initial enrollments or reactivations only if you want to be a participating supplier in Medicare.
- Completed Form CMS-588, Electronic Funds Transfer Authorization Agreement. Include a voided check or bank letter.
- NOTE: If you currently receive payments electronically and are not making a change to your banking information, the CMS-588 is not required.
- □ If Medicare payments due to you are being sent to a bank (or similar financial institution) where you have a lending relationship (that is, any type of loan), you must provide a statement in writing from the bank (which must be in the loan agreement) that the bank has agreed to waive its right of offset for Medicare receivables.
- Written confirmation from the IRS confirming your Tax Identification Number and Legal Business Name provided in section 2A (e.g., IRS form CP-575).
- NOTE: This information is needed if the applicant is enrolling their professional corporation, professional association, or limited liability corporation with this application or enrolling as a sole proprietor using an Employer Identification Number.
- Written confirmation from the IRS if your business is registered as a Limited Liability Company (LLC), including single member LLCs, confirming your LLC is automatically classified as a Disregarded Entity (e.g., IRS Form 8832).
- NOTE: A Disregarded Entity is an eligible entity that is not treated as a separate entity from its single owner for income tax purposes.
- □ Copy of IRS Determination Letter if you are registered with the IRS as non-profit (e.g., IRS Form 501(c)(3)). NOTE: Government-owned entities do not need to provide an IRS Form 501(c)(3).
- The provider must submit an organizational structure diagram/flowchart identifying all of the entities listed in section 5 and their relationships with the provider and each other.
- Copy of an attestation for government entities and tribal organizations.
- Copy of all ambulances' licenses (NOTE: required for all application submissions, including a change of information).
- □ Copy of all mobile vehicle registrations (all mobile services including ambulance vehicles)
- Copy of FAA 135 Certificate (air ambulance suppliers).
- Copy(s) of comprehensive liability insurance policy (IDTFs only).
- Copy(s) of all documentation verifying IDTF Supervisory Physician(s) proficiency and/or state licenses or certifications for IDTF non-physician personnel.
- Copy(s) of all documentation verifying the state licenses or certifications of the laboratory Director or nonphysician practitioner personnel of an independent clinical laboratory.
- Copy of the Opioid Treatment Program approval letter.
- Copy of the Opioid Treatment Program's operating certificate

CMS-855B (Rev. 03/2021





Section 13: Contact Person

- Copy and complete section for each contact person
 - Contact will be authorized to discuss issues concerning enrollment only
 - If add or remove, furnish effective date
 - First contact person listed will receive acknowledge notice and be notified if any additional information is needed by email


If questions arise during reported below.	the processing of t	and applicati	on, your designat	CG INFAC WITT	contact the multi
Change Add	Remove	Effective Da	te (mm/dd/yyyy):		
First Name	Middle	Initial Last	t Name		Jr., Sr.,M.D., etc.
Contact Person Address Line 1	(Street Name and Num	nber)			
Contact Person Address Line 2	(Suite, Room, etc.)				
City/Town			State	ZIF	Code + 4
Telephone Number	Fax Number (if app	plicable)	E-mail Address (if ap	plicable)	





Section 14: Penalties for Falsifying Information

 Explains penalties for deliberately falsifying information on this application to gain or maintain enrollment in the Medicare Program



N national government SERVICES



Section 15: Certification Statement

- Definition of an authorized and delegated official
 - Authorized official is an appointed official
 - Delegated official is an individual delegated by an authorized official to report changes and updates

SECTION	15: CERTIFICATION STATEMENT
officer, ger legal autho in the Med	ized Official is defined as an appointed official (for example, chief executive officer, chief financial leral partner, chairman of the board, or direct owner) to whom the organization has granted the nirity to enroll it in the Medicare program, to make changes or updates to the organization's status licare program, and to commit the organization to fully abide by the statutes, regulations, and structions of the Medicare program.
report chai with an "o	d Official is defined as an individual who is delegated by an authorized official the authority to nges and updates to the supplier's enrollment record. A delegated official must be an individual wnership or control interest" in (as that term is defined in section 1124(a)(3) of the Social Security a W-2 managing employee of the supplier.
may delega delegated any such ch	officials may not delegate their authority to any other individual. Only an authorized official te the authority to make changes and/or updates to the supplier's Medicare status. Even when officials are reported in this application, an authorized official retains the authority to make hanges and/or updates by providing his or her printed name, signature, and date of signature as section 158.
on a previo	horized officials and delegated officials must be reported in section 6, either on this application or us application to this same MAC. If this is the first time an authorized and/or delegated official ha ted on the CMS-8558, you must complete section 6 for that individual and that individual must sig
Certificatio	ignature(s), an authorized official binds the supplier to all of the requirements listed in the n Statement and acknowledges that the supplier may be denied entry to or revoked from the orgarm if any requirements are not met.
supplier an of authorit	thorized official has the authority to sign (1) the initial enrollment application on behalf of the d (2) add or remove additional authorized officials and delegated officials. Once the delegation y has been established all other enrollment application submissions can be signed by either an official or delegated official.
furnished o signature, the supplie	this application, an authorized official agrees to immediately notify the MAC if any information on this application is not true, correct, or complete. In addition, an authorized official, by his/her agrees to notify the MAC of any future changes to the information contained in this form, after r is enrolled in Medicare, in accordance with the timeframes established in 42 C.F.R. 424.516. (IDTF information must be reported in accordance with 42 C.F.R. 410.33.)
	er can have as many authorized officials as it wants. If the supplier has more than two authorized should copy and complete this section as needed.
	EACH AUTHORIZED AND DELEGATED OFFICIAL MUST HAVE AND DISCLOSE HIS/HER SOCIAL SECURITY NUMBER.
CMS-855B (Rev	03/2021)





Section 15: Certification Statement A.

- A: Additional Requirements for Medicare Enrollment for Authorized Officials
 - Medicare requirements providers must meet and maintain in order to bill Medicare
 - By signing the form the authorized official agrees to adhere to the requirements listed

isher signature(s), the authorized official(s) named below and the delegated official(s) named in section agree to adhere to the following requirements stated in this Certification Statement: authorize the Medicare contractor to verify the information contained herein. I agree to notify the Medicare contractor of any future changes to the information contained in this application in scordance with the timeframes stabilised in 42 C.R. Section 424.S16. I understand that any change in the business structure of this supplier may require the submission of a new application. I have read and understand the Penalties for Falsifying Information, as printed in this application. I understand that any deliberate omission, misrepresentation, or falsification of any information are or any deliberate alteration of any text on this application form, may be punished by criminal, civil, or any deliberate alteration of any text on this application form, may be punished by criminal, civil, or any deliberate alteration of any text on this application form, may be punished by criminal, civil, are to abide by the Medicare laws, regulations and program instructions that apply to me or to the organization listed in section 2A1 of this application. The Medicare laws, regulations, and program nstructions are available through the Medicare Administrative Contractor. I understand that payment of ci alim by Medicare is conditioned upon the claim and the underlying transaction complying with such aws, regulations and program instructions and program instructions and program instructions and program instructions (including, but not limited to, the Federal Anti-Xickback are and by Medicare is conditioned upon the claim and the underlying transaction complying with such and by Medicare is conditioned upon the claim and the underlying transaction complying with such and the program instructions and program instructions and program instructions and program instructions.
he Medicare contractor of any future changes to the information contained in this application in accordance with the timeframe stabilished in 42 C.F.R. section 424.516. I understand that any change in the business structure of this supplier may require the submission of a new application. I understand that any deliberate omission, misrepresentation, or falsification of any information contained in this application or contained in any communication supplying information to Medicare, or any deliberate alteration of any text on this application form, may be punished by criminal, civil, or any deliberate alteration of any text on this application form, may be punished by criminal, civil, or administrative penalties including, but not limited to, the denial or revocation of Medicare billing orivileges, and/or the imposition of fines, civil damages, and/or imprisonment. agree to abide by the Medicare laws, regulations and program instructions that apply to me or to the organization listed in section 2A1 of this application. The Medicare laws, regulations, and program natructions are available through the Medicare Administrative Contractor. I understand that payment of a daim by Medicare is conditioned upon the claim and the underlying transaction complying with such aws, regulations and program instructions (including, but not limited to, the Federal Anti-Xickback
understand that any deliberate omission, mirrepresentation, or falsification of any information contained in this application or contained in any communication supplying information to Medicare, or any deliberate alteration of any text on this application form, may be punished by criminal, civil, or administrative penalties including, but not limited to, the denial or revocation of Medicare billing orivileges, and/or the imposition of fines, civil damages, and/or imprisonment. agree to abide by the Medicare laws, regulations and program instructions sthat apply to me or to the organization listed in section 2A1 of this application. The Medicare laws, regulations, and program nstructions are available through the Medicare Administrative Contractor. I understand that payment of a laws, regulations and program instructions and privily transaction complying with such aws, regulations and program instructions.
the organization listed in section 2A1 of this application. The Medicare laws, regulations, and program nstructions are available through the Medicare Administrative Contractor. I understand that payment of a claim by Medicare is conditioned upon the claim and the underlying transaction complying with such aws, regulations and program instructions (including, but not limited to, the Federal Anti-Kickback
Statute, 42 U.S.C. section 1320a-7b(b) (section 1128B(b) of the Social Security Act) and the Physician Self- Referral Law (Stark Law), 42 U.S.C. section 1395nn (Section 1877 of the Social Security Act)).
Veither this supplier, nor any five percent or greater owner, partner, officer, director, managing employee, authorized official, or delegated official thereof is currently sanctioned, suspended, debarred, or excluded by the Medicare or State Health Care Program, e.g., Medicaid program, or any other Federal orogram, or is otherwise prohibited from supplying services to Medicare or other Federal program peneficiaries.
agree that any existing or future overpayment made to the supplier by the Medicare program may be recouped by Medicare through the withholding of future payments.
will not knowingly present or cause to be presented a false or fraudulent claim for payment by Medicare, and I will not submit claims with deliberate ignorance or reckless disregard of their truth or faisity.
authorize any national accrediting body whose standards are recognized by the Secretary as meeting the Medicare program participation requirements, to release to any authorized representative, employee, or agent of the Centers for Medicare & Medicaid Services (CMS), a copy of my most recent accreditation survey, together with any information related to the survey that CMS may require including corrective action plans).

SECTION 15: CERTIFICATION STATEMENT (Continued)





Section 15: Certification Statement B.

- B: Authorized Official Signature(s)
 - Authorized official sign and date
 - Must be original signature in ink
 - Stamped signatures are not acceptable
 - Copy and complete section for each new authorized official added during revalidation

B. AUTHORIZED OFFI		STATEMENT (contandedy			
	ICIAL SIGNA	TURE(S)				
1. 1 ST AUTHORIZED OFF	FICIAL SIGNA	TURE				
I have read the content regulations, and progra contained herein is tru aware that any informa- this fact in accordance	am instruction e, correct, an ation in this a	ns of the Medicare d complete and I a application is not t	program. By my sig uthorize the MAC f rue, correct, or com	gnature, I certif to verify this inf plete, I agree to	y that the information ormation. If I become	
If you are adding or re complete the appropria			heck the applicable	e box, furnish th	e effective date, and	
Add Remove		e Date (mm/dd/yy)	y):			
Authorized Official's In	oformation ar	nd Signature				
First Name		Middle Initial	Last Name		Jr., Sr., M.D., etc.	
Telephone Number	Title/Posit	i				
relephone Number	Therosit	lion				
Authorized Official Signatur	re (First, Middle,	Last Name, Jr., Sr., M.D	., etc.)	Date S	Date Signed (mm/dd/yyyy)	
		al la ser l'est	ion it MUST be sig			
If you are adding or re complete the appropri	ate fields in t	uthorized official, o his section. •e Date (mm/dd/yy)		e box, furnish th	ne effective date, and	
Add Remove			y):			
Add Remove Authorized Official's In First Name		nd Signature Middle Initial	Last Name		Jr., Sr., M.D., etc.	
Authorized Official's In		Middle Initial	-		Jr., Sr., M.D., etc.	
Authorized Official's In First Name Telephone Number	nformation ar	Middle Initial	Last Name			
Authorized Official's In First Name	nformation ar	Middle Initial	Last Name	Date S	jr., Sr., M.D., etc. igned (mm/dd/yyyy)	
Authorized Official's In First Name Telephone Number Authorized Official Signatu	Title/Posit Title/Posit re (First, Middle,	Middle Initial tion Last Name, Jr., Sr., M.D	Last Name		igned (<i>mm/dd/yyyy</i>)	
Authorized Official's In First Name Telephone Number Authorized Official Signatu	Title/Posit Title/Posit re (First, Middle,	Middle Initial tion Last Name, Jr., Sr., M.D	Last Name		igned (<i>mm/dd/yyyy</i>)	
Authorized Official's In First Name Telephone Number Authorized Official Signatu	Title/Posit Title/Posit re (First, Middle,	Middle Initial tion Last Name, Jr., Sr., M.D	Last Name		igned (<i>mm/dd/yyyy</i>)	
Authorized Official's In First Name Telephone Number Authorized Official Signatu	Title/Posit Title/Posit re (First, Middle,	Middle Initial tion Last Name, Jr., Sr., M.D	Last Name		igned (<i>mm/dd/yyyy</i>)	
Authorized Official's In First Name Telephone Number Authorized Official Signatu	Title/Posit Title/Posit re (First, Middle,	Middle Initial tion Last Name, Jr., Sr., M.D	Last Name		igned (mm/dd/yyyy)	
Authorized Official's In First Name Telephone Number Authorized Official Signatu	Title/Posit Title/Posit re (First, Middle,	Middle Initial tion Last Name, Jr., Sr., M.D	Last Name		igned (mm/dd/yyyy)	
Authorized Official's In First Name Telephone Number Authorized Official Signatu	Title/Posit Title/Posit re (First, Middle,	Middle Initial tion Last Name, Jr., Sr., M.D	Last Name		igned (mm/dd/yyyy)	
Authorized Official's In First Name Telephone Number Authorized Official Signatu	Title/Posit Title/Posit re (First, Middle,	Middle Initial tion Last Name, Jr., Sr., M.D	Last Name		igned (mm/dd/yyyy)	
Authorized Official's In First Name Telephone Number Authorized Official Signatu	Title/Posit Title/Posit re (First, Middle,	Middle Initial tion Last Name, Jr., Sr., M.D	Last Name		igned (mm/dd/yyyy)	





Section 15: Certification Statement C.

- C: Additional Requirements for Medicare Enrollment for Delegated Officials
 - Medicare requirements providers must meet and maintain in order to bill Medicare
 - By signing the form the delegated official agrees to adhere to the requirements listed

	DTE: Delegated Officials are optional.
1.	You are not required to have a delegated official. However, if no delegated official is assigned, the authorized official(s) will be the only person(s) who can make changes and/or updates to the supplier's status in the Medicare program.
2.	The signature of a delegated official shall have the same force and effect as that of an authorized official, and shall legally and financially bind the supplier to the laws, regulations, and program instructions of the Medicare program. By his or her signature, the delegated official certifies that he or she has read the Certification Statement in section 15 and agrees to adhere to all of the stated requirements. A delegated official also certifies that hevine the definition or a delegated official. When making changes and/or updates to the supplier's enrollment information maintained by the Medicare program, a delegated offici- certifies that the information provided is true, correct, and complete.
з.	Delegated officials being removed do not have to sign or date this application.
4.	Independent contractors are not considered "employed" by the supplier, and therefore cannot be delegated officials.
5.	The signature(s) of an authorized official in section 15B constitutes a legal delegation of authority to all delegated official(s) assigned in section 15D.
6.	If there are more than two individuals, copy and complete this section for each individual.





Section 15: Certification Statement D.

- D: Delegated Official Signature(s)
 - Delegated official sign and date
 - Must be original signature in ink
 - Stamp signatures are not acceptable
 - Copy and complete section for each new delegated official added during revalidation
 - Authorized official signature is also required for new delegated officials

1. 1 ST DELEGATED OFFICIAL SI			
If you are adding or removing complete the appropriate fiel		ck the applicable box, furnish t	he effective date, and
	ffective Date (mm/dd/yyy	y):	
Delegated Official's Informati	2		
Delegated Official First Name	Middle Initial	Last Name	Jr., Sr., M.D., etc.
Delegated Official Signature (First, N	fiddle, Last Name, Jr., Sr., M.D.,	etc.)	Date Signed (mm/dd/yyyy)
Check here If Delegated Offic	ial Is a W-2 Employee	Telephone Number	1
Authorized Official's Signature Assig	ning this Delegation (First, Mid	dle, Last Name, Jr., Sr., M.D., etc.)	Date Signed (mm/dd/yyyy)
In orde	er to process this applicat	ion it MUST be signed and dat	ed.
omplete the appropriate fiel Add Remove E Delegated Official's Informati	ffective Date (mm/dd/yyy	y):	
Delegated Official First Name	Middle Initial	Last Name	Jr., Sr., M.D., etc.
Delegated Official Signature (First, N	liddle, Last Name, Jr., Sr., M.D.,	etc.)	Date Signed (mm/ddlyyyy)
Check here If Delegated Offic	ial Is a W-2 Employee	Telephone Number	
-	ning this Delegation (First Mid	dle, Last Name, Jr., Sr., M.D., etc.)	Date Signed (mm/dd/yyyy)
Authorized Official's Signature Assig	ing and belegator (inst ind		
Authorized Official's Signature Assig		ion it MUST be signed and dat	
In order According to the Paperwork Reductit valid OMB control number. The valid information collection is estimated to gather the data needed, and comple the time estimate(s) or suggestions (f Office, Battimore, Maryland 21244-11	er to process this applicat er to process this applicat of Act of 1995, no persons are OME control number for this in 0.5 to 3 hours per response, in te and review the information or improving this form, please v 850.	ion it MUST be signed and dat required to respond to a collection of i formation collection is 0938-1377. The culding the time to review instruction collection. If you have any comments co write to: CMS, 7500 Security Boulevard, atton to this address will significantly	nformation unless it displays a time required to complete this , search existing data resources, noteming the accuracy of Attm: PRA Reports Clearance





Attachment 1: Ambulance Service Suppliers A.B.

- A: Ambulance Suppler Transport Type
- B: Geographic Area
 - 1. Initial Reporting and/or Additions
 - 2. Deletions



All ambulance service suppliers enrolling in the Medicare program must complete this attachment.

A. AMBULANCE SUPPLIER TRANSPORT TYPE

This section is to be completed to indicate which ambulance service(s) you intend to provide. If you are reporting a change to your ambulance supplier transport type, check the box below. This will replace any ambulance supplier transport type currently on file.

Change Effective Date (mm/dd/yyyy):

Are you enrolling as a:

Non-Emergency Ambulance

Both a Non-Emergency Ambulance and an Emergency Ambulance

B. GEOGRAPHIC AREA

This section is to be completed with information about the geographic area in which this company provides ambulance services.

If you are changing, adding, or removing information, check the applicable box, furnish the effective date, and complete the appropriate fields in this section.

□ Change □ Add □ Remove Effective Date (mm/dd/yyyy):

Provide the city/town, and/or county, state/territory, and ZIP code for all locations where this ambulance company renders services.

NOTE: If the ambulance company has vehicles garaged within a different Medicare contractor's jurisdiction, a separate CMS-855B enrollment application must be submitted to that Medicare Administrative Contractor (MAC).

1. Initial Reporting and/or Additions

If services are provided in selected cities/towns, and/or counties, provide the locations below. List ZIP codes only if they are not within the entire city/town.

COUNTY	STATE/ TERRITORY	ZIP CODE
	COUNTY	COUNTY STATE/ TERRITORY

2. Deletions

If services are no longer provided in selected cities/towns, and/or counties, provide the locations below. List ZIP codes only if they are not within the entire city/town.





Attachment 1: Ambulance Service Suppliers C.

C: State License Information

you are changing, adding, or removing information, check the appropriate fields in this section. Change Add Remove Effective Date (mmiddlyyyy): The mode of the appropriate fields in this section. Section. Section. The mode of the appropriate fields in this section. Section. Section. The mode of the appropriate continuing education requirements in accordance with state and local I says. Evidence of re-certification must be retained with the employer in case it is required by the MAG is this ambulance company licensed in the state where services are rendered and billed for?O Yes f NO, explain why:	ocal licensing MAC.) Yes O No
frew members must complete continuing education requirements in accordance with state and local I aws. Evidence of re-certification must be retained with the employer in case it is required by the MAC s this ambulance company licensed in the state where services are rendered and billed for?O Yes f NO, explain why: f YES, provide the license information for the state where this ambulance service supplier will be ren ervices and billing Medicare. Attach a copy of the current state license. izense Number	MAC.) Yes () No e rendering
aws. Evidence of re-certification must be retained with the employer in case it is required by the MAC s this ambulance company licensed in the state where services are rendered and billed for?O Yes f NO, explain why:	MAC.) Yes () No e rendering
f NO, explain why: f YES, provide the license information for the state where this ambulance service supplier will be ren revices and billing Medicare. Attach a copy of the current state license. Jicense Number Issuing City/Town (if applicable) Issuing City/Town (if applicable)	e rendering
f YES, provide the license information for the state where this ambulance service supplier will be ren ervices and billing Medicare. Attach a copy of the current state license. License Number Issuing State (if applicable) Issuing CityTown (if applicable)	-
iervices and billing Medicare. Attach a copy of the current state license. icense Number [Issuing State (if applicable) [Issuing City/Town (if applicable)]	-
iervices and billing Medicare. Attach a copy of the current state license. icense Number [Issuing State (if applicable) [Issuing City/Town (if applicable)]	-
iervices and billing Medicare. Attach a copy of the current state license. icense Number [Issuing State (if applicable) [Issuing City/Town (if applicable)]	-
iervices and billing Medicare. Attach a copy of the current state license. icense Number [Issuing State (if applicable) [Issuing City/Town (if applicable)]	-
iervices and billing Medicare. Attach a copy of the current state license. icense Number [Issuing State (if applicable) [Issuing City/Town (if applicable)]	-
	applicable)
ffective Date (mm/ddlyyyy) Expiration Date (mm/ddlyyyy)	
MS-8558 (Rev. 03/2021)	





Attachment 1: Ambulance Service Suppliers D.

D: Vehicle Information

2. VEHICLE INFORMATION Complete this section with information about the vehicles used by this ambulance co hey provide. If there is more than one vehicle, copy and complete this section as ner- each vehicle registration. To qualify as an air ambulance supplier, it is required that the air ambulance supplier inrolling ambulance company, or the company leasing the air ambulance vehicle to 1 ompany, possesses a valid charter flight license (FAA 135 Certificate) for the aircraft in ambulance. If the enrolling ambulance company vons the aircraft, the owner's no certificate must be the same as the enrolling ambulance company is none (or the am sreported in sections 5 or 6) in this application. If the enrolling ambulance company nother company, a copy of the lease agreement must accompany this enrollment application.	eded. Attach a copy of has proof that the the enrolling ambulan
hey provide. If there is more than one vehicle, copy and complete this section as ner each vehicle registration. To qualify as an air ambulance supplier, it is required that the air ambulance supplier mrolling ambulance company, or the company leasing the air ambulance vehicle to i ompany, possesses a valid charter flight license (FAA 135 Certificate) for the aircraft is ambulance. If the enrolling ambulance company owns the aircraft, the owner's no certificate must be the same as the enrolling ambulance company's name (or the am scientificate must be the same as the enrolling ambulance company nother company, a copy of the lease agreement must accompany this enrollment ap	eded. Attach a copy of has proof that the the enrolling ambulan
nrolling ambulance company, or the company leasing the air ambulance vehicle to ompany, possesses a valid charter flight license (FAA 135 Certificate) for the aircraft in ambulance. If the enrolling ambulance company owns the aircraft, the owner's na certificate must be the same as the enrolling ambulance company's name (or the am s reported in sections 5 or 6) in this application. If the enrolling ambulance company nother company, a copy of the lease agreement must accompany this enrollment ap-	the enrolling ambulan
	ame on the FAA 135 bulance company owr y leases the aircraft fro
f you are changing, adding, or removing information, check the applicable box, furr ind complete the appropriate fields in this section.	ish the effective date,
Change Add Remove Effective Date (mm/dd/yyyy):	
Type (automobile, aircraft, boat, etc.) Vehicle Identification Number	
Make (e.g., Ford) Model (e.g., 350T) Year (уууу)
Does this vehicle provide:	
Advanced life support (Level 1) O YES O NO	
Advanced life support (Level 2) O YES O NO	
Basic life supportO YES O NO	
mergency runs O YES O NO	
lon-emergency runs O YES O NO	
pecialty care transport O YES O NO	
and ambulance YES ONO	
Air ambulance-fixed wing YES ONO	
Air ambulance-rotary wing O YES O NO	
Marine ambulance	





36

Attachment 2: IDTF

IDTF Performance Standards

ATTACHMENT 2: INDEPENDENT DIAGNOSTIC TESTING FACILITIES (IDTFS)

INDEPENDENT DIAGNOSTIC TESTING FACILITY (IDTF) PERFORMANCE STANDARDS

Below is a list of the performance standards that an IDTF must meet in order to obtain or maintain their Medicare billing privileges. These standards, in their entirety, can be found in 42 C.F.R section 410.33(g).

- Operate its business in compliance with all applicable Federal and State licensure and regulatory requirements for the health and safety of patients.
- Provides complete and accurate information on its enrollment application. Changes in ownership, changes of location, changes in general supervision, and adverse legal actions must be reported to the Medicare Administrative Contractor (MAC) on the Medicare enrollment application within 30 calendar days of the change. All other changes to the enrollment application must be reported within 90 calendar days.
- Maintain a physical facility on an appropriate site. For the purposes of this standard, a post office box, commercial mail box, hotel or motel is not considered an appropriate site.
- a. The physical facility, including mobile units, must contain space for equipment appropriate to the services designated on the enrollment application, facilities for hand washing, adequate patient privacy accommodations, and the storage of both business records and current medical records within the office setting of the IDTF, or IDTF home office, not within the actual mobile unit.
- b. IDTF suppliers that provide services remotely and do not see beneficiaries at their practice location are exempt from providing hand washing and adequate patient privacy accommodations.
- 4. Have all applicable diagnostic testing equipment available at the physical site excluding portable diagnostic testing equipment. A catalog of portable diagnostic equipment, including diagnostic testing equipment serial numbers, must be maintained at the physical site. In addition, portable diagnostic testing equipment must be available for inspection within two business days of a CMS inspection request. The IDT must maintain a current inventory of the diagnostic equipment, including serial and registration numbers, provide this information to the MAC upon request, and notify the MAC of any changes in equipment within 90 days.
- 5. Maintain a primary business phone under the name of the designated business. The primary business phone must be located at the designated site of the business, or within the home office of the mobile IDTF units. The telephone number or toll free numbers must be available in a local directory and through directory assistance.
- 6. Have a comprehensive liability insurance policy of at least \$300,000 per location that covers both the place of business and all customers and employees of the IDTF. The policy must be carried by a non-relative owned company. Failure to maintain required insurance at all times will result in revocation of the IDTF's billing privileges retroactive to the date the insurance lapsed. IDTF suppliers are responsible for providing the contact information for the issuing insurance agent and the underwriter. In addition, the IDTF must:
- a. Ensure that the insurance policy must remain in force at all times and provide coverage of at least \$300,000 per incident; and
- b. Notify the CMS designated contractor in writing of any policy changes or cancellations.
- 7. Agree not to directly solicit patients, which include, but is not limited to, a prohibition on telephone, computer, or in-person contacts. The IDTF must accept only those patients referred for diagnostic testing by an attending physician, who is furnishing a consultation or treating a beneficiary for a specific medical problem and who uses the results in the management of the beneficiary's specific medical problem. Non-physician practitioners may order tests as set forth in section 410.32(a)(3).
- Answer, document, and maintain documentation of a beneficiary's written clinical complaint at the physical site of the IDTF (for mobile IDTFs, this documentation would be stored at their home office.) This includes, but is not limited to, the following:
- a. The name, address, telephone number, and Medicare beneficiary identifier of the beneficiary.
- b. The date the complaint was received; the name of the person receiving the complaint; and a summary of actions taken to resolve the complaint.
- c. If an investigation was not conducted, the name of the person making the decision and the reason for the decision.

CM5-855B (Rev. 03/2021)





Attachment 2: IDTF

- Performance Standards
- Instructions
- Diagnostic Radiology

ATTACHMENT 2: INDEPENDENT DIAGNOSTIC TESTING FACILITIES (IDTFS) (Continued)

- 9. Openly post these standards for review by patients and the public.
- 10. Disclose to the government any person having ownership, financial, or control interest or any other legal interest in the supplier at the time of enrollment or within 30 days of a change.
- Have its testing equipment calibrated and maintained per equipment instructions and in compliance with applicable manufacturers suggested maintenance and calibration standards.
- 12. Have technical staff on duty with the appropriate credentials to perform tests. The IDTF must be able to produce the applicable federal or state licenses or certifications of the individuals performing these services.
- Have proper medical record storage and be able to retrieve medical records upon request from CMS or the MAC within 2 business days.
- 14. Permit CMS, including its agents, or its MACs, to conduct unannounced, on-site inspections to confirm the IDTF's compliance with these standards. The IDTF must be accessible during regular business hours to CMS and beneficiaries and must maintain a visible sign posting the normal business hours of the IDTF.
- With the exception of hospital-based and mobile IDTFs, a fixed base IDTF does not include the following:
- a. Sharing a practice location with another Medicare-enrolled individual or organization.
- b. Leasing or subleasing its operations or its practice location to another Medicare enrolled individual or organization.
- c. Sharing diagnostic testing equipment using in the initial diagnostic test with another Medicare enrolled individual or organization.
- 16. Enrolls in Medicare for any diagnostic testing services that it furnishes to a Medicare beneficiary, regardless of whether the service is furnished in a mobile or fixed base location.
- 17. Bills for all mobile diagnostic services that are furnished to a Medicare beneficiary, unless the mobile diagnostic service is part of a service provided under arrangement as described in section 1861(w)(1) of the Act.

INSTRUCTIONS

If you perform diagnostic tests, other than clinical laboratory or pathology tests, and are required to enroll as an IDTF, you must complete this attachment. CMS requires the information in this attachment to determine whether the enrolling supplier meets all IDTF standards including, but not limited to, those listed above on this application. Not all suppliers that perform diagnostic tests are required to enroll as an IDTF.

If the IDTF is deleting an Interpreting Physician, a Technician who performs tests, or a Supervising Physician with this IDTF, complete section F of this attachment (below). Mail this attachment with original signatures to your designated MAC (NOTE: Supervising Physicians must sign section F). The MAC that services your State is responsible for processing your enrollment application information. To locate the mailing address for your designated MAC, go to <u>www.cms.gov/MedicareProviderSupErroll</u>.

DIAGNOSTIC RADIOLOGY

Many diagnostic tests are radiological procedures that require the professional services of a radiologist. A radiologists practice is generally different from those of other physicians because radiologists usually do not bill E&M codes or treat a patient's medical condition on an ongoing basis. A radiologist or group practice of radiologists is not necessarily required to enroll as an IDTF. If enrolling as a diagnostic radiology group practice or clinic and billing for the technical component of diagnostic radiological tests without enrolling as an IDTF (if the entity is a free standing diagnostic facility), it should contact the carrier to determine that it does not need to enroll as an IDTF.

A mobile IDTF that provides X-ray services is not classified as a portable X-ray supplier. Regulations governing IDTFs can be found at 42 C.F.R. 410.33.

CMS-855B (Rev. 03/2021)





Attachment 2: IDTF A.B.

- A: Standards Qualifications
- B: CPT-4 and HCPCS Codes
 - CPT-4 or HCPCS
 - Modifier
 - Equipment
 - Model Number

ATTACHMENT 2: INDEPENDENT DIAGNOSTIC TESTING FACILITIES (IDTFS) (Continued)

CPT-4 AND HCPCS CODES

Report all CPT-4 and HCPCS codes for which this IDTF will bill Medicare. Include the following:

- Provide the CPT-4 or HCPCS codes for which this IDTF intends to bill Medicare,
- The name and type of equipment used to perform the reported procedure, and
- The model number of the reported equipment.

The IDTF should report all current Procedural Terminology, Version 4 (CPT-4) codes, Healthcare Common Procedural Coding System codes (HCPCS), and types of equipment (including the model number), for which it will perform tests, supervise, interpret, and/or bill. All codes reported must be for diagnostic tests that an IDTF is allowed to perform. Diagnostic tests that are clearly surgical in nature, which must be performed in a hospital or ambulatory surgical center, should not be reported.

Consistent with IDTF supplier standard 6 on page 37 of this application, all IDTFs enrolling in Medicare must have a comprehensive liability insurance policy of at least \$300,000 per location that covers both the place of business and all customers and employees of the IDTF. The policy must be carried by a non-relative owned company. Failure to maintain the required insurance at all times will result in revocation of the Medicare supplier billing number, retroactive to the date the insurance lapsed. Malpractice insurance policies do not demonstrate compliance with this requirement.

All IDTFs must submit a complete copy of the aforementioned liability insurance policy with this application.

A. STANDARDS QUALIFICATIONS

Provide the date this Independent Diagnostic Testing Facility met all current CMS standards (mm/dd/yyyy)

B. CPT-4 AND HCPCS CODES

If you are changing, adding, or removing information, check the applicable box, furnish the effective date, and complete the appropriate fields in this section.

Change Add Remove Effective Date (mm/dd/yyyy):

All codes and modifiers (if applicable) reported here must be for diagnostic tests that an IDTF is allowed to perform. Diagnostic tests that are clearly surgical in nature, which must be performed in a hospital or ambulatory surgical center, should not be reported. Clinical laboratory and pathology codes should not be reported. This page may be copied for additional codes or equipment.

	CPT-4 OR HCPCS CODE	MODIFIER (if applicable)	EQUIPMENT	MODEL NUMBER
1.				
2.				
3.				
4.				
5.				
6.				
7.				
B.				
9.				
0.				
1.				
2.				
3.				
5-85	5B (Rev. 03/2021)			



Attachment 2: IDTF C.

C: Interpreting Physician Information

ATTACHMENT 2: INDEPENDENT DIAGNOSTIC TESTING FACILITIES (IDTFS) (Continued)

C. INTERPRETING PHYSICIAN INFORMATION

Check here if this section does not apply because the interpreting physician is enrolled in Medicare as an individual and will bill separately from the IDTF.

When a mobile unit of the IDTF performs a technical component of a diagnostic test and the interpretive physician is the same physician who ordered the test, the IDTF cannot bill for the interpretation. Therefore, these interpreting physicians should not be reported since the interpretive physician must submit his/her own claims for these tests.

All physicians whose interpretations will be billed by this IDTF with the technical component (TC) of the test (i.e., global billing) must be listed in this section. If there are more than two physicians, copy and complete this section as needed. All interpreting physicians must be currently enrolled in the Medicare program.

If you are billing for purchased interpretations, all requirements for purchased interpretations must be met.

1st Interpreting Physician Information

If you are changing, adding, or deleting information, check the applicable box, furnish the effective date, and complete the appropriate fields in this section.

Change	Add	Remove	Effect	ive Date (mm/dd/yyyy):	
First Name		1	Middle Initial	Last Name	Jr., Sr.,M.D., etc.
Social Security	Number (SSN)			Date of Birth (mm/dd/yyyy) (Required)	
Medicare Ident	ification Numb	er (if issued)		NPI	

2nd Interpreting Physician Information

If you are changing, adding, or deleting information, check the applicable box, furnish the effective date, and complete the appropriate fields in this section.

Change Add Remove Effective Date (mm/dd/yyyy):

First Name	Middle Initial	Last Name	Jr., Sr.,M.D., etc.
Social Security Number (SSN)		Date of Birth (mm/dd/yyyy) (Required)	
Medicare Identification Number (if issued)		NPI	

CMS-855B (Rev. 03/2021)





40

Attachment 2: IDTF D.

 D: Personnel (Technicians) Who Perform Tests

Social Security Number (SSN) Date of Birth (mmlddlyyyy) (Required) Is this technician state licensed or state certified? (see instructions for clarification) License/Certification Number (if applicable) License/Certification Issue Date (mmlddlyyyy) (if applicable) Is this technician certified by a national credentialing organization?	on. ective Date (mm/dd/yyyy):
Social Security Number (SSN) Date of Birth (mm/ddlyyyy) (Required) Is this technician state licensed or state certified? (see instructions for clarification) License/Certification Issue Date (mm/ddlyyyy) (if applicable) License/Certification Number (if applicable) License/Certification Issue Date (mm/ddlyyyy) (if applicable) Is this technician certified by a national credentialing organization? Type of Credentials (if applicable) 2 nd Personnel (Technician) Information Type of Credentials (if applicable) 1 f you are changing, adding, or removing information, check the applicable box, furnish the and complete the appropriate fields in this section. Change Change Add Remove Effective Date (mm/ddlyyyy): First Name Middle Initial Last Name Ir.;	Date of Birth (mm/dd/yyyy) (Required) ? (see instructions for clarification)
Is this technician state licensed or state certified? (see instructions for clarification) License/Certification Number (if applicable) License/Certification Number (if applicable) Is this technician certified by a national credentialing organization? Name of credentialing organization (if applicable) Type of Credentials (if applicable) 2 nd Personnel (Technician) Information If you are changing, adding, or removing information, check the applicable box, furnish the and complete the appropriate fields in this section. Change Add Remove Effective Date (mm/dd/yyyy): First Name Middle Initial	? (see instructions for clarification)
License/Certification Number (If applicable) License/Certification Issue Date (mm/ddlyyyy) (If applicable) Is this technician certified by a national credentialing organization? Name of credentialing organization (If applicable) Type of Credentials (If applicable) Type of Credentials (If applicable) 2 nd Personnel (Technician) Information If you are changing, adding, or removing information, check the applicable box, furnish the and complete the appropriate fields in this section. Change Add Remove Effective Date (mm/ddlyyyy): First Name Middle Initial Last Name Ir.;	License/Certification Issue Date (mm/ddlyyyy) (if applicable ialing organization?
Is this technician certified by a national credentialing organization?	ialing organization?O Y Type of Credentials (if applicable) hation, check the applicable box, furnish the effect on. ective Date (mm/dd/yyyy): Last Name Ir, Sr.,M.D, Date of Birth (mm/dd/yyyy) (Required)
Name of credentialing organization (if applicable) Type of Credentialis (if applicable) 2 nd Personnel (Technician) Information If you are changing, adding, or removing information, check the applicable box, furnish the and complete the appropriate fields in this section. Change Add Remove Effective Date (mm/dd/yyyy): First Name Middle Initial Last Name Jr., 1	Type of Credentials (If applicable) Type of Credentials (If applicable) ation, check the applicable box, furnish the effect on. ective Date (mm/dd/yyyy):
Z ^{ard} Personnel (Technician) Information If you are changing, adding, or removing information, check the applicable box, furnish the and complete the appropriate fields in this section. Change Add Remove Effective Date (mm/dd/yyyy):	hation, check the applicable box, furnish the effect on. ective Date (mm/dd/yyyy): Last Name Date of Birth (mm/dd/yyyy) (Required)
If you are changing, adding, or removing information, check the applicable box, furnish the and complete the appropriate fields in this section. Change Add Remove Effective Date (mm/dd/yyyy): First Name Middle Initial Last Name Ir., 1	on. ective Date (mm/dd/yyyy):
	? (see instructions for clarification) Y
Is this technician state licensed or state certified? (see instructions for clarification)	
License/Certification Number (if applicable) License/Certification Issue Date (mm/dd/yyyy) (if ap	License/Certification Issue Date (mm/dd/yyyy) (if applicable
Is this technician certified by a national credentialing organization?	ialing organization?O Y
Name of credentialing organization (if applicable) Type of Credentials (if applicable)	Type of Credentials (if applicable)





Attachment 2: IDTF E.

- E: Supervising Physicians
 - Definitions of types of Supervision
 - Signature and Date
 - ✓ Must be original signature in ink
 - ✓ Stamp signatures are not acceptable
 - If add or remove, furnish effective date

ATTACHMENT 2: INDEPENDENT DIAGNOSTIC TESTING FACILITIES (IDTFS) (Continued)

E. SUPERVISING PHYSICIANS

Complete this section with identifying information about the physician(s) who supervise the operation of the IDTF and who provides the personal, direct, or general supervision per 42 C.F.R. 410.32(b)(3). The supervising physician must also attest to his/her supervising responsibilities for the enrolling IDTF.

Information concerning the type of supervision (personal, direct, or general) required for performance of specific IDTF tests can be obtained from your MAC. All IDTFs must report at least one supervisory physician, and at least one supervising physician must perform the supervision requirements stated in 42 C.F.R. 410.32(b) (3). All supervisory physician(s) must be currently enrolled in Medicare. Under 42 CFR section 410.33(b)(1), each supervising physician must be limited to providing general supervision at no more than three IDTF sites. This applies to both fixed sites and mobile units where three concurrent operations are capable of performing tests.

The type of supervision being performed by each physician who signs the attestation in this section of this application should be listed in this section.

NOTE: If there is more than one supervising physician, copy and complete this section for each.

Definitions of the types of supervision are as follows:

- Personal Supervision means a physician must be in attendance in the room during the performance of the
 procedure.
- Direct Supervision means the physician must be present in the office suite and immediately available to
 provide assistance and direction throughout the performance of the procedure. It does not mean that the
 physician must be present in the room when the procedure is performed.
- General Supervision means the procedure is provided under the physician's overall direction and control, but the physician's presence is not required during the performance of the procedure. General supervision also includes the responsibility that the non-physician personnel who perform the tests are qualified and properly trained and that the equipment is operated properly, maintained, calibrated and that necessary supplies are available.

If you are changing, adding, or removing information, check the applicable box, furnish the effective date, and complete the appropriate fields in this section.

		Middle Initial	Last Name		Suffix (e.g., Jr., Sr.)
mber (Required)			Date of Birth (mm/dd/y	yyy) (Required)	
ation Number (i	f issued)		NPI		
r	Fax Numbe	er (if applicable)	E-mail Address (in	applicable)	
		mber (Required) ation Number (if issued) r Fax Numbi	ation Number (if issued)	cation Number (if issued) NPI	ration Number (if issued) NPI





Attachment 2: IDTF E.

- E: Supervising Physicians
 - Type of Supervision Provided
 - Other Supervision Sites

ATTACHMENT 2: INDEPENDENT DIAGNOSTIC TESTING FACILITIES (IDTFS) (Continued)

TYPE OF SUPERVISION PROVIDED

Check the appropriate box below indicating the type of supervision provided by the physician reported above for the tests performed by the IDTF in accordance with 42 C.F.R. 410.32 (b)(3) (See instructions for definitions). Personal Supervision Direct Supervision

NOTE: Each supervising physician must be limited to providing general supervision to no more than three IDTF sites.

For each physician performing General Supervision, at least one of the three functions listed here must be checked. However, to meet the General Supervision requirement, in accordance with 42 C.F.R. 410.33(b), the enrolling IDTF must have at least one supervisory physician for each of the three functions. For example, two physicians may be responsible for function 1, a third physician may be responsible for function 2, and a fourth physician may be responsible for function 3. All four supervisory physicians must complete and sign the supervisory physician section of this application. Each physician should only check the function(s) he/she actually performs.

Assumes responsibility for the overall direction and control of the quality of testing performed.

Assumes responsibility for assuring that the non-physician personnel who actually perform the diagnostic procedures are properly trained and meet required qualifications.

□ Assumes responsibility for the proper maintenance and calibration of the equipment and supplies necessary to perform the diagnostic procedures.

OTHER SUPERVISION SITES

Does this supervising physician provide supervision at any other IDTF?......O YES ONO If yes, list all other IDTFs for which this physician provides supervision. For more than five, copy this sheet.

	NAME OF FACILITY	ADDRESS	TAX IDENTIFICATION NUMBER	LEVEL OF SUPERVISION
1.				
2.				
з.				
4.				
5.				

CMS-855B (Rev. 03/2021)





47

Attachment 2: IDTF E.

- E: Supervising Physicians
 - Attestation Statement for Supervision
 Physicians
 - List HCPCS codes, will NOT be acting as supervisor
 - Signature and date

	NS (Continued)		
ATTESTATION STATEMEN	T FOR SUPERVISING PHYS	ICIANS	
All Supervising Physician(s) i signatures must be original.		es for this IDTF must sign an	d date this section. All
Supervisory Physician se reported in this Attachi (if applicable) do not aj mance and interpretati and modifiers (if applic (if applicable) identifiet (information on this Enr falsifying information r at any additional IDTFs, 2. I am not acting as a Suj	ment. (See number 2 below pply). I also hereby certify t on of each type of diagnosi able) in this Attachment (e: d in number 2 below). I hav ollment Application, as stat any result in fines and/or in . I understand that it is my i	Je (IDTF Name) II (PTF- and HCPCS codes an i if all reported CPT-4 and H hat I have the required proti- tic procedure, as reported by except for those CPT-4 or HCI re read and understand the ted in Section 14 of this app pprisonment. If I undertake responsibility to notify this I iollowing CPT-4 and/or HCPC	CPCS codes and modifier ficiency in the perfor- y CPT-4 or HCPCS codes PCS codes and modifiers Penalties for Falsifying plication. I am aware that supervisory responsibility IDTF at that time.
Attachment.			
CPT-4 OR HCPCS CODE	MODIFIER (if applicable)	CPT-4 OR HCPCS CODE	MODIFIER (if applicable
3. Signature of Supervising Physici	ian (First, Middle, Last, Jr., Sr., M.D.	. D.O., etc.)	Date (mm/dd/yyyy)
	aer to process this applicati	on it MUST be signed and d	ated.
	aer to process this applicati	on it MUST be signed and d	ated.





Attachment 3: OTP

- Instructions on reporting employees who are legally authorized to order and/or dispense controlled substances
- Adverse History and Ineligibility
 - Must not employ any individual who meets listed criteria

ATTACHMENT 3: OPIOID TREATMENT PROGRAM PERSONNEL

All Opioid Treatment Programs enrolling in the Medicare program must complete this attachment.

Information for Individuals Legally Authorized to Order and/or Dispense Controlled Substances at OTP Facility

The OTP must include the following information for all employees, whether W-2 or not, and contracted staff, who are legally authorized to order and/or dispense controlled substances, whether or not the individual is currently ordering and/or dispensing at the OTP facility.

Ordering personnel

- First, Last Name, Middle Initial (if applicable)
- Date of Birth
- Social Security Number (SSN)
- Practitioner Type
- Active and Valid NPI
- License Number

Dispensing personnel

- First, Last Name, Middle Initial (if applicable)
- Date of Birth
- Social Security Number (SSN)
- Practitioner Type
- Active and Valid NPI
- License Number

Adverse History and Ineligibility

Under the OTP Standards in 42 C.E.R § 424.67, an OTP provider must not employ, as a W2 employee or not, or contract with anyone who meets any of the ineligibility criteria outlined below, whether or not the individual is currently ordering or dispensing at the OTP facility.

- Currently is revoked from Medicare under § 424.535 or any other applicable section in Title 42, and under an active reenrollment bar.
- Currently is on the preclusion list pursuant to 42 C.F.R. § 422.222 or § 423.120(c)(6).
- Currently is excluded by the Department of Health and Human Services (DHHS) Office of Inspector General (OIG).
- Has a prior action, including but not limited to a reprimand, fine, or restriction, by a state oversight board for professional misconduct issues relating to patient harm.

CMS-855B (Rev. 03/2021





Attachment 3: OTP A.

• A: Ordering Personnel Identification

		NEL IDENTIFIC			
Note: Copy	and complet	te this section if	more than th	ree OTP ORDERING personnel ne	ed to be reported.
				rted OTP ordering personnel or a tive date, and complete the app	
Change	Add	Remove	Effective	a Date (mm/dd/yyyy):	
First Name of (OTP Ordering F	ersonnel	Middle Initial	Last Name of OTP Ordering Personnel	Suffix (e.g., Jr., Sr., M.E
Social Security	Number (SSN)			Date of Birth (mm/dd/yyyy)	
NPI				License Number	
Practitioner Ty	pe				
				rted OTP ordering personnel or a tive date, and complete the app	
Change	Add	Remove	Effective	a Date (mm/dd/yyyy):	
First Name of (OTP Ordering F	ersonnel	Middle Initial	Last Name of OTP Ordering Personnel	Suffix (e.q., Jr., Sr., M.L
Social Security	Number (SSN)			Date of Birth (mm/dd/yyyy)	1
NPI				License Number	
Practitioner Ty	pe				
				rted OTP ordering personnel or a tive date, and complete the app	
	Add	Remove	Effective	a Date (mm/dd/yyyy):	
Change			Middle Initial	Last Name of OTP Ordering Personnel	Suffix (e.g., Jr., Sr., M.L
	OTP Ordering F	ersonnel	Middle Initial	Last Name of OTP Ordering Personnel	
Change		ersonnel	Middle Initial	Date of Birth (mmlddlyyyy)	
Change		'ersonnel	Middle Initiai		
Change First Name of C	Number (SSN)	'ersonnel	Middle initial	Date of Birth (mmlddlyyyy)	
Change First Name of (Social Security NPI	Number (SSN)	iersonnel	Middle initial	Date of Birth (mmlddlyyyy)	
Change First Name of (Social Security NPI	Number (SSN)	iersonnel	Middle initial	Date of Birth (mmlddlyyyy)	
Change First Name of (Social Security NPI	Number (SSN)	iersonnel	Middle initial	Date of Birth (mmlddlyyyy)	
Change First Name of (Social Security NPI	Number (SSN)	ersonnel	Middle Initial	Date of Birth (mmlddlyyyy)	
Change First Name of (Social Security NPI	Number (SSN)	ersonnel	Middie Initial	Date of Birth (mmlddlyyyy)	



CMS-8550 (Rev. 02/2021



Attachment 3: OTP B.

B: Dispensing Personnel Identification

J	national government SERVICES	

ATTACHMENT 3: OPIOID TREATMENT PROGRAM PERSONNEL (Continued)

B. DISPENSING PERSONNEL IDENTIFICATION

NOTE: Copy and complete this section if more than three OTP DISPENSING personnel need to be reported.

If you are changing information about currently reported OTP Dispensing personnel or adding or removing OTP personnel, check the applicable box, furnish the effective date, and complete the appropriate fields in this section.

Change Add Remove Effective Date (mm/dd/yyyy):

First Name of OTP Dispensing Personnel	Middle Initial	Last Name of OTP Dispensing Personnel Suffix (e.g., Jr., Sr., M.D., et		
Social Security Number (SSN)		Date of Birth (mm/dd/yyyy)		
NPI		License Number		
Practitioner Type				

If you are changing information about currently reported OTP Dispensing personnel or adding or removing OTP personnel, check the applicable box, furnish the effective date, and complete the appropriate fields in this section.

Change Add Remove Effective Date (mm/dd/yyyy): ______

First Name of OTP Dispensing Personnel	Middle Initial	Last Name of OTP Dispensing Personnel	Suffix (e.g., Jr., Sr., M.D., etc.)	
Control Converter Namely or (CCN)		Deter of District (mental dataset)		
Social Security Number (SSN)		Date of Birth (mm/dd/yyyy)		
NPI		License Number		
NPI		License Number		
Practitioner Type				

If you are changing information about currently reported OTP Dispensing personnel or adding or removing OTP personnel, check the applicable box, furnish the effective date, and complete the appropriate fields in this section.

□ Change □ Add □ Remove Effective Date (mm/dd/yyyy): _____

First Name of OTP Dispensing Personnel	Middle Initial	Last Name of OTP Dispensing Personnel	Suffix (e.g., Jr., Sr., M.D., etc.)
Social Security Number (SSN)		Date of Birth (mm/dd/yyyy)	
NPI		License Number	

Practitioner Type



Medicare Supplier Enrollment Application Privacy Act Statement

DEPARTMENT OF HEALTH AND HUMAN SERVICES CENTERS FOR MEDICARE & MEDICAID SERVICES

MEDICARE SUPPLIER ENROLLMENT APPLICATION PRIVACY ACT STATEMENT

The Authority for maintenance of the system is given under provisions of sections 1102(a) (Title 42 U.S.C. 1302(a)), 1128 (42 U.S.C. 1320a-7), 1814(a)) (42 U.S.C. 1395f (a)(1), 1815(a) (42 U.S.C. 1395g(a)), 1833(e) (42 U.S.C. 1395(a)), 1871 (42 U.S.C. 1395ww(d)(5)(F) of the Social Security Act; 1842(r) (42 U.S.C. 1395ww(d)(5)(F) of the Social Security Act; 1842(r) (42 U.S.C. 1395ww(d)(5)(F) of the Social Security Act; 1842(r) (42 U.S.C. 1395ww(d)(5)(F) of the Social Security Act; 1842(r) (42 U.S.C. 1395ww(d)(5)(F) of the Social Security Act; 1842(r) (42 U.S.C. 1395w(d)(5)(F) of the BBA of 1997; and section 31001(i) (31 U.S.C. 7701) of the DCIA (Pub. L. 04–134), as amended.

The information collected here will be entered into the Provider Enrollment, Chain and Ownership System (PECOS).

PECOS will collect information provided by an applicant related to identity, qualifications, practice locations, ownership, billing agency information, reassignment of benefits, electronic funds transfer, the NPI and related organizations. PECOS will also maintain information on business owners, chain home offices and provider/chain associations, managing/directing employees, partners, authorized and delegated officials, supervising physicians of the supplier, ambulance vehicle information, and/or interpreting physicians and related technicians. This system of records will contain the names, social security numbers (SSN), date of birth (DOB), and employer identification numbers (EIN) and NPIs for each disclosing entity, owners with 5 percent or more ownership or control interest, as well as managing/directing employees. Managing/directing employees include general manageri, administrators, directors, and other individuals who exercise operational or managerial control over the provider's upplier. The system will also contain Medicare identification numbers (i.e., CCN, PTAN and the NPI), demographic data, professional data, past and present history as well as information regarding any adverse legal actions such as exclusions, sanctions, and felonious behavior.

The Privacy Act permits CMS to disclose information without an individual's consent if the information is to be used for a purpose that is compatible with the purpose(s) for which the information was collected. Any such disclosure of data is known as a "routine use." The CMS will only release PECOS information that can be associated with an individual as provided for under Section III "Proposed Routine Use Disclosures of Data in the System." Both identifiable and non-identifiable data may be disclosed under a routine use. CMS will only collect the minimum personal data necessary to achieve the purpose of PECOS. Below is an abbreviated summary of the six routine uses. To view the routine uses in their entirety go to: <u>https://www.cms.gov/</u> Research-Statistics-Data-and-Systems/Computer-Data-and-Systems/Privacy/Downloads/0532.PECOS.pdf.

 To support CMS contractors, consultants, or grantees, who have been engaged by CMS to assist in the performance of a service related to this collection and who need to have access to the records in order to perform the activity.

- To assist another Federal or state agency, agency of a state government or its fiscal agent to:

 Contribute to the accuracy of CMS's proper payment of Medicare benefits,
- b. Enable such agency to administer a Federal health benefits program that implements a health benefits program funded in whole or in part with federal funds, and/or
- c. Evaluate and monitor the quality of home health care and contribute to the accuracy of health insurance operations.
- To assist an individual or organization for research, evaluation or epidemiological projects related to the prevention of disease or disability, or the restoration or maintenance of health, and for payment related projects.
- 4. To support the Department of Justice (DOJ), court or adjudicatory body when:
- a. The agency or any component thereof, or
- b. Any employee of the agency in his or her official capacity, or
- c. Any employee of the agency in his or her individual capacity where the DOJ has agreed to represent the employee, or
- d. The United States Government, is a party to litigation and that the use of such records by the DOJ, court or adjudicatory body is compatible with the purpose for which CMS collected the records.
- To assist a CMS contractor that assists in the administration of a CMS administered health benefits program, or to combat fraud, waste, or abuse in such program.
- To assist another Federal agency to investigate potential fraud, waste, or abuse in, a health benefits program funded in whole or in part by Federal funds.

The applicant should be aware that the Computer Matching and Privacy Protection Act of 1988 (PL. 100-503) amended the Privacy Act, 5 U.S.C. section 552a, to permit the government to verify information through computer matching.

CMS-855B (Rev. 03/2021)



Supporting Documentation

Key Documents

- The following key documents are required when applicable
 - CMS-588 Electronic Funds Transfer Authorization Agreement and voided check or bank letter
 - IRS CP-575, IRS 147c or other written IRS document with legal business name and TIN or EIN confirmation
 - Final adverse legal action documentation and resolution
 - Application fee receipt (2023 <u>application fee</u> = \$688)





Process After Submission

After Submission

- Contact person on application will receive by email
 - Acknowledgement Notice
 - \checkmark Add to safe sender list
 - NGS-PE-Communications@elevancehealth.com
 - Development requests for additional information
 - ✓ Respond within 30 days
 - Response letter
 - ✓ Deactivation for incomplete/no response to development request
 - ✓ Approval





Check Application Status

Check Application Status Tool

Go to <u>our website</u> > Resources > Tools & Calculators > <u>Check Provider</u> <u>Enrollment Application Status</u>

		ENROLLME	NT APPLIC	CATION S	TATUS
This inquiry to	ol can be used to check on the	status of your CMS-855 en	rollment application.		
How to S	Search				
	earch please enter into a field five digits of the Tax Identificati			Option 1) or a valid Nat	tional Provider Identifier
	Optio	n 1		Option 2	
	Case Number / Web Tracker Id		NPI		
			TIN (last five digits)		
		Submit	Clear		





Check Application Status: IVR System

- IVR system
 - <u>Our website</u> > Resources > Contact Us > Interactive Voice Response System
 - IVR will request following information after selecting Provider Enrollment
 - ✓ Case number/web tracker ID; or
 - ✓ National Provider Identifier (NPI) and Tax Identification Number (TIN of group) or Social Security Number (SSN of individual)





Resources

NGS Website

НОМЕ		EVENTS	ENROLLMENT	APPS 👻	
VIEW	ALL RESOURCES				
Clain	ns and Appeals	Contact Us			
Cost	Reports	EDI Enrollm	ent		
EDI S	olutions	Fee Schedules and Pricers			
Form	15	Medical Policies			
Medi	icare Compliance	NGSConnex			
Over	payments	Production Alerts			
Tools	s & Calculators				
	Mailing Address	Pro	ovider Enrollme	ent	
Por	enrollment, or other inquir				





Additional Links


- Prevent Revalidation Processing Delays
- Supporting Documentation Required for Enrollment Revalidations





Questions?

Thank you! A follow-up email will be sent to attendees with the Medicare University Course Code.







Text NEWS to 37702; Text GAMES to 37702



youtube.com/ngsmedicare



