



Provider Enrollment: Completing the CMS-855B Paper Application

5/7/2024

Closed Captioning: Auto-generated closed captioning is enabled in this course and is at best 70-90% accurate. Words prone to error include specialized terminology, proper names and acronyms.





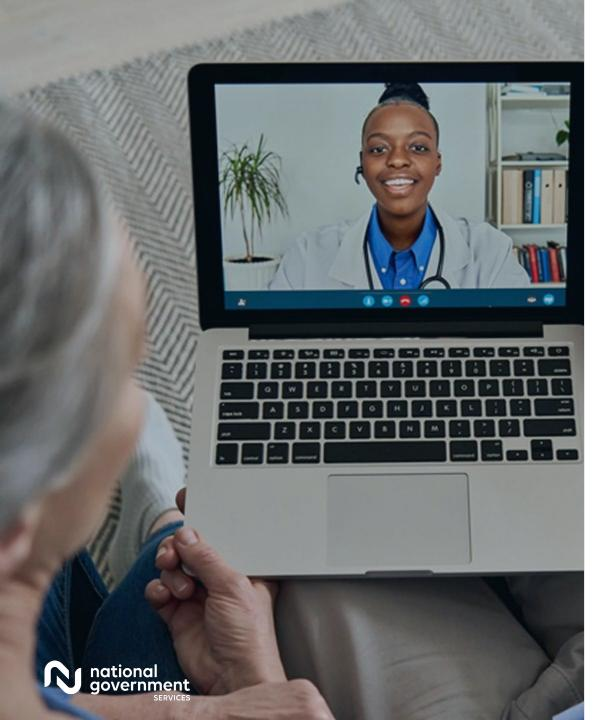


Disclaimer

National Government Services, Inc. has produced this material as an informational reference for providers furnishing services in our contract jurisdiction. National Government Services employees, agents, and staff make no representation, warranty, or guarantee that this compilation of Medicare information is error-free and will bear no responsibility or liability for the results or consequences of the use of this material. Although every reasonable effort has been made to assure the accuracy of the information within these pages at the time of publication, the Medicare Program is constantly changing, and it is the responsibility of each provider to remain abreast of the Medicare Program requirements. Any regulations, policies and/or guidelines cited in this publication are subject to change without further notice. Current Medicare regulations can be found on the <u>CMS website</u>.







Recording

Attendees/providers are never permitted to record (tape record or any other method) our educational events. This applies to webinars, teleconferences, live events and any other type of National Government Services educational events.



Today's Presenters

Provider Outreach and Education Consultants

- Laura Brown, CPC
- Susan Stafford PMP, COA, AMR











Agenda

- Completing Each Section and Tips to Avoid Processing Delays
- Supporting Documentation
- Process After Submission
- Check Application Status
- Resources







CMS-855B Paper Application



THE REAL TH & LA	as SERVICES Lag
N	IEDICARE ENROLLMENT APPLICATION
	Clinics/Group Practices and Other Suppliers
	CMS-855B
SEE PA	GE 1-2 TO DETERMINE IF YOU ARE COMPLETING THE CORRECT APPLICATION
	GE 3 FOR INFORMATION ON WHERE TO MAIL THIS COMPLETED APPLICATION
	CTION 12 FOR A LIST OF SUPPORTING DOCUMENTATION TO BE SUBMITTED THIS APPLICATION.
	W YOUR CURRENT MEDICARE ENROLLMENT RECORD GO TO: //PECOS.CMS.HHS.GOV





Who Should Complete This Application

 Group practices, clinics and suppliers such as independent laboratories, ambulance suppliers, portable X-ray suppliers, ambulatory surgical centers, etc.

DEPARTMENT OF HEALTH AND HUMAN SERVICE CENTERS FOR MEDICARE & MEDICAID SERVICES WHO SHOULD SUBMIT THIS APPLICATION Clinics, group practices, and other suppliers must complete this application to enroll in the Medicare program and receive a Medicare billing number Clinics, group practices, and other suppliers can apply for enrollment in the Medicare program or make a change in their enrollment information using either: · The Internet-based Provider Enrollment, Chain and Ownership System (PECOS), or · The paper CMS-855B enrollment application. Be sure you are using the most current version For additional information regarding the Medicare enrollment process, including Internet-based PECOS and to get the current version of the CMS-855B, go to http://www.cms.gov/MedicareProviderSupEnroll. NOTE: Applicants using this application require a Type 2 NPI. See below for more information NOTE: For the purposes of this application, the word "supplier" is used universally and includes any providers or suppliers who are required to complete the CMS-855B application. Complete and submit this application if you are an organization/group or other supplier that plans to bill Medicare and you are: Enrolling in the Medicare program for the first time with this Medicare Administrative Contractor (MAC) under this tax identification number · Currently enrolled in Medicare but have a new tax identification number. If you are reporting a change to your current Medicare enrollment to your tax identification number, you must complete a new application. Currently enrolled in Medicare and need to enroll in another Medicare Administrative Contractor's (MAC's) jurisdiction (e.g., you have opened a practice location in a geographic territory serviced by another MAC). Revalidating your Medicare enrollment. CMS may require you to submit or update your enrollment. information. The MAC will notify you when it is time for you to revalidate your enrollment information. Do

Form Approve OMB No. 0938-137

Expires: 03/2024

- not submit a revalidation application until you have been contacted by your MAC. · Previously enrolled in Medicare and you need to reactivate your Medicare billing number to resume
- billing. Prior to being reactivated, you must meet all current requirements for your supplier type before reactivation may occur. · Currently enrolled in Medicare and need to make changes to your enrollment information (e.g., you have
- added or changed a practice location). Changes must be reported in accordance with the timeframes established in 42 C.F.R. section 424.516. (IDTF changes of information must be reported in accordance with 42 C.F.R. section 410.33.)
- · A hospital, hospital department, or other medical practice or clinic that may bill for Medicare Part A services but will also bill for Medicare Part B practitioner services or provide purchased laboratory tests to other entities that will bill Medicare Part B.
- · A certified Medicare Part B provider (i.e. Ambulatory Surgery Center, Portable X-ray Supplier) intending to report a CHOW. A CHOW typically occurs when a Medicare provider has been purchased (or leased) by another organization. The CHOW results in the transfer of the old owner's Medicare Identification Number and provider agreement (including any outstanding Medicare debt of the old owner) to the new owner. The regulatory citation for CHOWs can be found at 42 C.F.R. 489.18. If the purchaser (or lessee) elects not to accept a transfer of the provider agreement, then the old agreement should be terminated and the purchaser or lessee is considered a new applicant and must initially enroll in Medicare.
- · A medical practice, group/clinic or other supplier that will bill for Medicare Part B services (e.g., group practices, clinics, independent laboratories, portable x-ray suppliers).
- Terminating a Physician Assistant (PA) employer relationship
- Terminating an employer or individual relationship with an Independent Diagnostic Testing Facility (IDTF).
- · Voluntary terminating your Medicare billing privileges. A supplier should voluntarily terminate its Medicare enrollment when it
- Will no longer be rendering services to Medicare patients, or
- Is planning to cease (or has ceased) operations.

NOTE: For the purposes of this section of this application, an entity is defined as a group/clinic, other supplier, or any organization to which you will reassign your Medicare benefits.

CMS-8558 (Rev. 03/2021)





Additional Instructions

BILLING NUMBER AND NATIONAL PROVIDER IDENTIFIER INFORMATION

The Provider Transaction Access Number (PTAN), often referred to as a Medicare Supplier Number or Medicare Billing Number, is a generic term for any number other than the National Provider Identifier (NPI) that is used by a supplier bill the Medicare program.

The NPI is the standard unique health identifier for health care providers and suppliers and is assigned by the National Plan and Provider Enumeration System (NPPES). To enroll in Medicare, you must obtain an NPI and furnish it on this application prior to enrolling in Medicare or when submitting a change to your existing Medicare enrollment information. Applying for the NPI is a process separate from Medicare enrollment. As a supplier, it is your responsibility to determine if you have "subparts." A subpart is a component of an organization (supplier) that furnishes healthcare and is not itself a legal entity. If you do have subparts, you must determine if they should obtain their own unique NPIs. Before you complete this enrollment application, you need to make those determinations and obtain NPI(s) accordingly. To obtain an NPI, you may apply online at https://NPPES.cms.hhs.gov. For more information about NPI enumeration, visit www.cms.gov/Regulations-and-Guidance/Administrative-Simplification/NationalProvIdentStand/enumeration

NOTE: The Legal Business Name (LBN) and Tax Identification Number (TIN) that you furnish in section 2A must be the same LBN and TIN you used to obtain your NPI. Once this information is entered into PECOS from this application, your LBN, TIN and NPI must match exactly in both PECOS and NPPES.

Organizational Health Care Providers (Entity Type 2): Organizational health care providers are eligible for an Entity Type 2 NPI (Organizations). Organizational health care providers may have a single employee or thousands of employees. Examples of organizational providers include hospitals, home health agencies, groups/clinics, nursing homes, ambulance companies, health care provider corporations formed by groups/ individuals, and single member LLCs with an EIN, not individual health care providers.

Important: For NPI purposes, sole proprietors and sole proprietorships are considered to be "Type 1" providers. Organizations (e.g., corporations, partnerships) are treated as "Type 2" entities. When reporting the NPI of a sole proprietor on this application, therefore, the individual's Type 1 NPI should be reported; for organizations, the Type 2 NPI should be furnished.

To obtain an NPI, you may apply online at https://NPPES.cms.hhs.gov.

INSTRUCTIONS FOR COMPLETING AND SUBMITTING THIS APPLICATION

All information on this form is required with the exception of those fields specifically marked as "optional." Any field marked as optional is not required to be completed nor does it need to be updated or reported as a "change of information" as required in 42 C.F.R. section 424.516. However, it is highly recommended that if reported, these fields be kept up-to-date.

- · This form must be typed. It may not be handwritten. If portions of this form are handwritten, the application may be returned to you by your MAC.
- · When necessary to report additional information, copy and complete the applicable section as needed.
- Attach all required supporting documentation.

CMS-855B (Rev. 03/2021)

· Keep a copy of your completed Medicare enrollment package for your own records.

TIPS TO AVOID DELAYS IN YOUR ENROLLMENT

To avoid delays in the enrollment process, you should:

- · Complete all required sections, as shown in section 1.
- · Ensure that the legal business name shown in section 2 matches the name on the tax documents.
- · Ensure that the correspondence address shown in section 2 is the supplier's address.
- · Enter your NPI(s) in the applicable section(s).
- · Include the Electronic Funds Transfer (EFT) Authorization Agreement (when applicable) with your enrollment application with a voided check or bank letter.
- Sign and date section 15.
- · Ensure all supporting documents are sent to your designated MAC.
- The supplier pays the required application fee (via <u>https://pecos.cms.hhs.gov/pecos/feePaymentWelcome.do</u>) upon initial enrollment, the addition of a new business location, revalidation and, if requested, reactivation PRIOR to completing and submitting this application to the MAC.

ADDITIONAL INFORMATION

- You may visit our website to learn more about the enrollment process via the Internet-Based Provider Enrollment Chain and Ownership System (PECOS) at: https://www.cms.gov/Medicare/Provider-Enrollmentand-Certification/MedicareProviderSupEnroll/InternetbasedPECOS.html. Also, all of the CMS-855 applications are all located on the CMS webpage: https://www.cms.gov/medicare/cms-forms/cms-forms/ cms-forms-list.html. Simply enter "855" in the "Filter On:" box on this page and only the application forms will be displayed to choose from.
- The MAC may request additional documentation to support and validate information reported on this application. You are responsible for providing this documentation within 30 days of the request per 42 CER section 424 525(a)(1)
- · The information you provide on this form is protected under 5 U.S.C. section 552(b)(4) and/or (b)(6), respectively. For more information, see the last page of this application to read the Privacy Act Statement.

ACRONYMS COMMONLY USED IN THIS APPLICATION

mber

C.F.R.: Code of Federal Regulations	NPI: National Provider Identifier
EFT: Electronic Funds Transfer	NPPES: National Plan and Provider Enumeration
EIN: Employer Identification Number	System
IHS: Indian Health Service	OTP: Opioid Treatment Program
IRS: Internal Revenue Service	PTAN: Provider Transaction Access Number also
LBN: Legal Business Name	referred to as the Medicare Identification Numbe
LLC: Limited Liability Corporation	SSN: Social Security Number
MAC: Medicare Administrative Contractor	TIN: Tax Identification Number

DEFINITIONS

NOTE: For the purposes of this CMS-855B application, the following definitions apply:

- · Add: You are adding additional enrollment information to your existing information (e.g. practice
- · Change: You are replacing existing information with new information (e.g. billing agency, managing employee) or updating existing information (e.g. change in suite #, telephone #).
- Remove: You are removing existing enrollment information.

WHERE TO MAIL YOUR APPLICATION

Send this completed application with original signatures and all required documentation to your designated MAC. The MAC that services your State is responsible for processing your enrollment application. To locate the mailing address for your designated MAC, go to www.cms.gov/MedicareProviderSupEnroll.

CMS-8558 (Rev. 03/2021)



NGSMU

Section 1: Basic Information

- A. Reason for Submitting this Application
 - Mark and complete entire application for
 - ✓ New enrollee
 - \checkmark Enrolling with another MAC
 - ✓ Revalidating
 - ✓ Reactivating
 - Mark and complete specified section if
 - ✓ Reporting a change; or
 - ✓ Voluntarily terminating

ALL APPLICANTS MUST COMPLETE THIS SECTION	
A. REASON FOR SUBMITTING THIS APPLICATION	
Check one box and complete the required sections of this ap	plication as indicated.
You are a new enrollee in Medicare	Complete all applicable sections
	Ambulance suppliers must complete Attachment 1
	IDTF suppliers must complete Attachment 2
	OTPs must complete Attachment 3
You are enrolling with another Medicare Administrative	Complete all applicable sections
Contractor (MAC)	Ambulance suppliers must complete Attachment 1
	IDTF suppliers must complete Attachment 2
	OTPs must complete Attachment 3
You are revalidating your Medicare enrollment	Complete all applicable sections
	Ambulance suppliers must complete Attachment 1
	IDTF suppliers must complete Attachment 2
	OTPs must complete Attachment 3
You are reactivating your Medicare enrollment	Complete all applicable sections
	Ambulance suppliers must complete Attachment 1
	IDTF suppliers must complete Attachment 2 OTPs must complete Attachment 3
	Go to section 1B below
You are reporting a change to your Medicare enrollment information	Go to section is below
You are voluntarily terminating your Medicare enrollment	Section 1, 2A1, 13 (optional), and 15
Effective date of termination (mm/dd/yyyy):	Employers terminating Physician Assistants must complete sections 1, 2A1, 2F, 13 (optional), and 15
Medicare Identification Number:	(optional), and 15
	1





Section 1: Basic Information

- B. What Information is Changing?
 - Optional during revalidation
 - Check all that apply

SECTION 1: BASIC INFORMATION (continued) B. WHAT INFORMATION IS CHANGING?	
Check all that apply and complete the required sections.	
Please note: When reporting ANY information, sections addition to the information that is changing within the r	1, 2A1, 3, and 15 MUST always be completed in
Changing Information	Required Sections
Business Identifying Information	 2A1, 3, 12, 13 (optional) and 15 and 6 for the signer if that authorized or delegated official has not been established for this supplier
Final Adverse Legal Actions	 2A1, 3, 12, 13 (optional) and 15 and 6 for the signer if that authorized or delegated official has not been established for this supplier
Medical Specialty Information	 2A, 2B, 3, 4, 12, 13 (optional), and 15 and for the signer if that authorized or delegate official has not been established for this supplier
Supplier Specific Information	 2A1, 2A2-2A4, 2B-2F (as applicable), 3, 12,13 (optional), and 15 and 6 for the signe that authorized or delegated official has no been established for this supplier
Physician Assistant Employment Terminations	 2A1, 2F, 3, 13 (optional) and 15 and 6 for the signer if that authorized or delegated official has not been established for this supplier
Private Practice Business Information	 2A, 3, 4A, 12, 13 (optional) and 15 and 6 for the signer if that authorized or delegate official has not been established for this supplier
Change of Ownership (Hospitals, Hospital Departments Portable X-Ray Suppliers and Ambulatory Surgical Cent Only)	
 Ownership Interest and/or Managing Control Informati (Organizations) 	ion 1, 2A1, 3, 5, 13 , and 15 , and 6 for the signer that authorized or delegated official has no been established for this supplier
 Ownership Interest and/or Managing Control Informati (Individuals) 	ion 1, 2A1, 3, 6, 13, and 15, and another 6 for t signer if that authorized or delegated offici has not been established for this supplier
☐ Managing Employee Information	 2A1, 3, 6, 12, 13 (optional), and 15 and 6 for the signer if that authorized or delegate official has not been established for this supplier

NGS

CMS-855B (Rev. 03/2021)



Section 1: Basic Information

Changing Information	Required Sections
Address Information Correspondence Mailing Address Medicare Beneficiary Medical Records Storage Address Practice Location Address Remittance Notices/Special Payment Mailing Address Base of Operations Address for Mobile or Portable Suppliers (location of Business Office or Dispatcher/ Scheduler)	 2A, 3, 12, 13 (optional) and 15 AND sections 2A3, 2A4, 4A, 4B, 4C, and/or 4E as applicable for the address that is being changed and 6 for the signer if that authorized or delegated official has not been established for this supplier
Billing Agency Information	1, 2A1, 3, 8, 13 (optional) and 15 and 6 for the signer if that authorized or delegated official has not been established for this supplier
Authorized Official(s) and/or Delegated Official(s)	1, 2A1, 3, 13, 15A1 (if you are an Authorized Official) or 15B1 (if you are a delegated official), and another 6 for the signer if that authorized or delegated official has not been
	established for this supplier
Any other information not specified above	established for this supplier 1, 2A1, 3, 12 (if applicable), 13 (optional) and 15 and the applicable section or sub-section that is changing and 6 for the signer if that authorized or delegated official has not been established for this supplier
ATTACHMENT 1: AMBULANCE SERVICE SUPPLIERS (ONLY)	 2A1, 3, 12 (if applicable), 13 (optional) and 15 and the applicable section or sub-section that is changing and 6 for the signer if that authorized or delegated official has not been established for this supplier
	1, 2A1, 3, 12 (if applicable), 13 (optional) and 15 and the applicable section or sub-section that is changing and 6 for the signer if that authorized or delegated official has not been established for this supplier Required Sections
ATTACHMENT 1: AMBULANCE SERVICE SUPPLIERS (ONLY)	 2A1, 3, 12 (if applicable), 13 (optional) and 15 and the applicable section or sub-section that is changing and 6 for the signer if that authorized or delegated official has not been established for this supplier
ATTACHMENT 1: AMBULANCE SERVICE SUPPLIERS (ONLY) Changing Information	1, 2A1, 3, 12 (if applicable), 13 (optional) and 15 and the applicable section or sub-section that is changing and 6 for the signer if that authorized or delegated official has not been established for this supplier Required Sections 1, 2A, 3, 12, 13 (optional) and 15 and 6 for the signer if that authorized or delegated official
ATTACHMENT 1: AMBULANCE SERVICE SUPPLIERS (ONLY) Changing Information	1, 2A1, 3, 12 (if applicable), 13 (optional) and 15 and the applicable section or sub-section that is changing and 6 for the signer if that authorized or delegated official has not been established for this supplier Required Sections 1, 2A, 3, 12, 13 (optional) and 15 and 6 for the signer if that authorized or delegated official has not been established for this supplier
ATTACHMENT 1: AMBULANCE SERVICE SUPPLIERS (ONLY) Changing Information Ambulance Supplier Transport Type	1, 2A1, 3, 12 (if applicable), 13 (optional) and 15 and the applicable section or sub-section that is changing and 6 for the signer if that authorized or delegated official has not been established for this supplier Required Sections 1, 2A, 3, 12, 13 (optional) and 15 and 6 for the signer if that authorized or delegated official has not been established for this supplier Attachment 1(A) 1, 2A, 3, 12, 13 (optional) and 15 and 6 for the signer if that authorized or delegated official
ATTACHMENT 1: AMBULANCE SERVICE SUPPLIERS (ONLY) Changing Information Ambulance Supplier Transport Type	 2A1, 3, 12 (if applicable), 13 (optional) and 15 and the applicable section or sub-section that is changing and 6 for the signer if that authorized or delegated official has not been established for this supplier Required Sections 2A, 3, 12, 13 (optional) and 15 and 6 for the signer if that authorized or delegated official has not been established for this supplier Attachment 1(A) 2A, 3, 12, 13 (optional) and 15 and 6 for the signer if that authorized or delegated official has not been established for this supplier Attachment 1(A)
ATTACHMENT 1: AMBULANCE SERVICE SUPPLIERS (ONLY) Changing Information Ambulance Supplier Transport Type Geographic Area	 1, 2A1, 3, 12 (if applicable), 13 (optional) and 15 and the applicable section or sub-section that is changing and 6 for the signer if that authorized or delegated official has not been established for this supplier Required Sections 1, 2A, 3, 12, 13 (optional) and 15 and 6 for the signer if that authorized or delegated official has not been established for this supplier Attachment 1(A) 1, 2A, 3, 12, 13 (optional) and 15 and 6 for the signer if that authorized or delegated official has not been established for this supplier Attachment 1(B) 1, 2A, 3, 12, 13 (optional) and 15 and 6 for the signer if that authorized or delegated official has not been established for this supplier
ATTACHMENT 1: AMBULANCE SERVICE SUPPLIERS (ONLY) Changing Information Ambulance Supplier Transport Type Geographic Area	1, 2A1, 3, 12 (if applicable), 13 (optional) and 15 and the applicable section or sub-section that is changing and 6 for the signer if that authorized or delegated official has not been established for this supplier Required Sections 1, 2A, 3, 12, 13 (optional) and 15 and 6 for the signer if that authorized or delegated official has not been established for this supplier Attachment 1(A) 1, 2A, 3, 12, 13 (optional) and 15 and 6 for the signer if that authorized or delegated official has not been established for this supplier Attachment 1(B) 1, 2A, 3, 12, 13 (optional) and 15 and 6 for the signer if that authorized or delegated official has not been established for this supplier Attachment 1(B) 1, 2A, 3, 12, 13 (optional) and 15 and 6 for the signer if that authorized or delegated official has not been established for this supplier

SECTION 1: BASIC INFORMATION (Continued) ATTACHMENT 2: INDEPENDENT DIAGNOSTIC TESTING FACILITIES (ONLY) Changing Information Required Sections CPT-4 and HCPCS Codes 1, 2A, 3, 12, 13 (optional) and 15 and 6 for the signer if that authorized or delegated official has not been established for this supplier Attachment 2(B) Interpreting Physician Information 1, 2A, 3, 12, 13 (optional) and 15 and 6 for the signer if that authorized or delegated official has not been established for this supplier Attachment 2(C) Personnel (Technicians) Who Perform Tests 1, 2A, 3, 12, 13 (optional) and 15 and 6 for the signer if that authorized or delegated official has not been established for this supplier Attachment 2(D) 1, 2A, 3, 12, 13 (optional) and 15 and 6 for the Supervising Physicians signer if that authorized or delegated official has not been established for this supplier Attachment 2(E) ATTACHMENT 3: OPIOID TREATMENT PROGRAMS (ONLY) **Changing Information Required Sections** Opioid Treatment Program Personnel – Ordering Personnel 1, 2A1, 3, 12, 13 (optional) and 15 and 6 for the signer if that authorized or delegated Identification official has not been established for this supplier Attachment 3A Opioid Treatment Program Personnel – Dispensing 1, 2A1, 3, 12, 13 (optional) and 15 and 6 for Personnel Identification the signer if that authorized or delegated official has not been established for this supplier Attachment 3B CMS-855B (Rev. 03/2021)



CMS-855B (Rev. 03/2021)

NGSMU 12

- A. Supplier Identification Information
 - 1. Business Information
 - ✓ Indicate legal business name and TIN as it appears on the IRS document
 - ✓ Indicate other name and identify the type of business structure
 - 2. License/Certification/ Registration Information
 - \checkmark Provide state license information

box indicating Type of O	Tax Identification Number (TIN ider Identifier (NPI) ther Name: business is a Federal and/or State ernment-owned entities do not ne		
National Prov	ider Identifier (NPI) ther Name: business is a Federal and/or State		
box indicating Type of O	ther Name: business is a Federal and/or State		
h the IRS. (NOTE: If your	business is a Federal and/or State		
h the IRS. (NOTE: If your	business is a Federal and/or State		
)			
siness is registered with	the IRS is not completed, the supp	ier will	
e of this supplier: (Check	: one)		
_			
) Facility?	O Yes	O No	
FORMATION			
Date (mm/dd/yyyy)	State Where Issued		
	e of this supplier: (Check) Facility?	e of this supplier: (Check one) 	→) Facility?○ Yes ○ No IFORMATION w for your supplier type as you will report in section 28. If no ype, check the box stating the information is not applicable.



- A. Supplier Identification Information (continued)
 - 2. License/Certification/Registration Information
 - 3. Correspondence Mailing Address
 - ✓ Cannot be a billing agency address
 - ✓ If change, furnish effective date
 - 4. Medical Record Correspondence Address
 - ✓ Check box if same as correspondence address
 - \checkmark Cannot be a billing agency address

b. Active Certification Informa	tion				
Complete the appropriate sub subsection is associated with y you are certified by a national Certification Not Applicable	our supplier type, l entity, put the we	check the box st	ating the in	formation is	not applicable. *If
Certification Number	Effective Date (r	mm/dd/yyyy)		State Where Is	ssued*
Certifying Entity (Specialty Board, Sta	ite, Other)				
3. CORRESPONDENCE MAILING This is the address where corre MAC. This address cannot be a	espondence will be a billing agent or a	gency's address	or a medica	l manageme	nt company address.
If you are reporting a change any current Correspondence N			idress, cheo	k the box be	elow. This will replace
	ate (mm/dd/yyyy):				
Attention (optional)					
Correspondence Mailing Address Line	e 1 (P.O. Box or Street N	lame and Number)			
Correspondence Mailing Address Line	e 2 (Suite, Room, Apt. #	, etc.)			
City/Town		State		Z	IP Code + 4
Telephone Number (if applicable)	Fax Number (it	f applicable)	E-n	nail Address (if	applicable)
4. MEDICAL RECORD CORRESP This is the address where the r by your designated MAC. This Check here if your Medical Address in section 2A3 (abc	medical record corr information would Record Correspond	respondence will d be used for any dence Address sh	medical re	ecord review	requests.
If you are reporting a change replace any current Medical Re				ess, check th	e box below. This will
Change Effective Da	ate (mm/dd/yyyy):				
Attention (optional)					
Medical Record Correspondence Mail	ing Address Line 1 (P.O	. Box or Street Name	and Number)		
Medical Record Correspondence Mail	ing Address Line 2 (Suit	te, Room, Apt. #, etc)		
City/Town		State		Z	IP Code + 4
Telephone Number (if applicable)	Fax Number (it	f applicable)	E-n	nail Address (if	applicable)
			·		





B. Type of Supplier

C. Hospitals Only

- 1. Answer question then follow instructions
- 2. List each hospital department if billing separately along with PTANs and NPIs

SECTION 2: IDENTIFYING INFORMATION (Continued)

B. TYPE OF SUPPLIER

Check the appropriate box to identify the type of supplier you are enrolling as with Medicare. If you are more than one type of supplier, submit a separate application for each type. If you change the type of service that you provide (i.e., become a different supplier type), submit a new application.

Your organization must meet all Federal and State requirements for the type of supplier checked below.

Type of Supplier: (Check one only)

Ambulance Service Supplier
 Ambulance Service Supplier
 Clinic/Croup Practice
 Hospital Department(s)
 Independent Clinical Laboratory
 Independent Diagnostic Testing Facility
 Intensive Cardiac Rehabilitation
 Mammography Center

Mass Immunization (Roster Biller Only)
 Opioid Treatment Program
 Pharmacy
 Physical/Occupational Therapy Group in Private
 Practice
 Portable X-ray Supplier
 Radiation Therapy Center
 Other (Specify):

Note: Only use "other" checkbox if your supplier type is eligible to enroll and bill the Medicare program but is not reflected in the list of suppliers. If you are unsure if you are eligible to enroll contact your designated MAC before you submit this application.

C. HOSPITALS ONLY

This section should only be completed by hospitals that are currently enrolled or enrolling with a MAC (the Part A Medicare contractor), and will be billing a MAC for Medicare Part B services, as follows:

- · Hospitals requiring a Part B billing number to provide pathology services.
- Hospitals requiring a Medicare Part B billing number to provide purchased tests to other Medicare Part B billers.
- If the hospital requires more than one departmental Part B billing number to bill for Part B practitioner services, list each department needing a number.

If your organization is not a hospital, and believes it will need a Part B billing number, contact the designated MAC to determine if this form should be submitted.

NOTE: Only complete this section if the clinic/hospital department is located within the hospital. If your hospital is enrolling a clinic that is not located within the hospital, do not complete this section.

Check "Clinic/Group Practice" in section 2B and complete this entire application for the clinic/group practice.

- □ bill for the entire hospital with one billing number? (If yes, continue to section 2D.)
- separately bill for each hospital department? (If yes, answer question 2.)

2. List the hospital departments for which you plan to bill separately:

DEPARTMENT	MEDICARE IDENTIFICATION NUMBER	NPI

CMS-855B (Rev. 03/2021)





- D. PT/OT Groups Only
 - PT/OT in group setting
 - Complete all Yes/No questions
- E. Accreditation for Ambulatory Surgical Centers
 - Check accredited or not accredited
 - Name of accredited organization and accredited effective date or expiration date
- F. Employer Terminating Physician Assistants Only
 - If a physician assistant is no longer active with your group/clinic: identify termination date, name, PTAN and NPI

D. PHYSICAL THERAPY (PT)	AND OCCUPATIONAL	THERAPY (OT) GROUPS ON	ILY
1. Does this group ONLY rend	er PT/OT services in pat	ients' homes?	
2. Does this group maintain p	rivate office space?		
3. Does this group own, lease,	, or rent its private offic	e space?	
4. Is this private office space u	used exclusively for the	group's private practice?	
5. Does this group provide PT/	/OT services outside of i	ts office and/or patients' home	es? Yes C
If you responded YES to quest that gives the group exclusive			y of any written agree
E. ACCREDITATION FOR AM	BULATORY SURGICAL	CENTERS (ASCs) ONLY	
NOTE: Copy and complete this	section if more than o	ne accreditation needs to be re	eported.
Check one of the following an	nd furnish any additiona	al information as requested:	
The enrolling ASC supplier i			
The enrolling ASC supplier i	is not accredited (includ	les exempt suppliers).	
Name of Accrediting Organization			
Effective Date of Current Accreditatio	n (mmlddivwy)	Expiration of Current Accreditation	(mm/dd/www)
		r corporation and you are disc tions must also complete section PA'S MEDICARE	
arrangement of a PA(s). Health	h care provider corpora	tions must also complete sectio	
arrangement of a PA(s). Health organizational information.	h care provider corpora	tions must also complete sectio	on 2A1 with your
arrangement of a PA(s). Health organizational information.	h care provider corpora	tions must also complete sectio	on 2A1 with your
arrangement of a PA(s). Health organizational information.	h care provider corpora	tions must also complete sectio	on 2A1 with your
arrangement of a PA(s). Health organizational information.	h care provider corpora	tions must also complete sectio	on 2A1 with your
arrangement of a PA(s). Health organizational information.	h care provider corpora	tions must also complete sectio	on 2A1 with your
arrangement of a PA(s). Health organizational information.	h care provider corpora	tions must also complete sectio	on 2A1 with your
arrangement of a PA(s). Health organizational information.	h care provider corpora	tions must also complete sectio	on 2A1 with your
arrangement of a PA(s). Health organizational information.	h care provider corpora	tions must also complete sectio	on 2A1 with your
arrangement of a PA(s). Health organizational information.	h care provider corpora	tions must also complete sectio	on 2A1 with your
arrangement of a PA(s). Health organizational information.	h care provider corpora	tions must also complete sectio	on 2A1 with your
arrangement of a PA(s). Health organizational information.	h care provider corpora	tions must also complete sectio	on 2A1 with your
arrangement of a PA(s). Health organizational information.	h care provider corpora	tions must also complete sectio	on 2A1 with your
arrangement of a PA(s). Health organizational information.	h care provider corpora	tions must also complete sectio	on 2A1 with your
arrangement of a PA(s). Health organizational information.	h care provider corpora	tions must also complete sectio	on 2A1 with your
arrangement of a PA(s). Health organizational information.	h care provider corpora	tions must also complete sectio	on 2A1 with your
arrangement of a PA(s). Health organizational information.	h care provider corpora	tions must also complete sectio	on 2A1 with your
arrangement of a PA(s). Health organizational information.	h care provider corpora	tions must also complete sectio	on 2A1 with your



NGS

Section 3: Final Adverse Legal Actions

- A. Federal and State Convictions
- B. Exclusions, Revocations or Suspensions
- C. Final, Adverse Legal Action History
 - If no adverse legal action, check "No"
 - If any, check "Yes", then list details in section C2 and attach final adverse legal action documentation and/or resolutions

SECTION 3: FINAL ADVERSE LEGAL ACTIONS

This section captures information regarding final adverse legal actions, such as convictions, exclusions, license revocations and license suspensions. All applicable final adverse legal actions must be reported, regardless of whether any records were expunged or any appeals are pending.

NOTE: To satisfy the reporting requirement, section 3 must be filled out in its entirety, and all applicable attachments must be included.

A. FEDERAL AND STATE CONVICTIONS (Conviction as defined in 42 C.F.R. Section 1001.2) WITHIN THE PRECEDING 10 YEARS

- 1. Any federal or state felony conviction(s) by the provider, supplier, or any owner or managing employee of the provider or supplier.
- Any crime, under Federal or State law, which received a sentence of deferred adjudication, adjudication withheld, stay of adjudication, withholding of judgment, or order of deferral — regardless of whether the court dismissed the case upon completion of probation, and regardless of whether the felony was reduced to a misdemeanor.
- Any misdemeanor conviction, under federal or state law, related to: (a) the delivery of an item or service under Medicare or a state health care program, or (b) the abuse or neglect of a patient in connection with the delivery of a health care item or service.
- Any misdemeanor conviction, under federal or state law, related to the theft, fraud, embezzlement, breach of fiduciary duty, or other financial misconduct in connection with the delivery of a health care item or service.
- Any misdemeanor conviction, under federal or state law, related to the unlawful manufacture, distribution, prescription, or dispensing of a controlled substance.
- Any misdemeanor conviction, under federal or state law, related to the interference with or obstruction
 of any investigation into any criminal offence described in 42 C.F.R. section 1001.101 or 1001.201.

B. EXCLUSIONS, REVOCATIONS OR SUSPENSIONS

- 1. Any current or past revocation, suspension, or voluntary surrender of a medical license in lieu of further disciplinary action.
- 2. Any current or past revocation or suspension of accreditation.
- Any current or past suspension or exclusion imposed by the U.S. Department of Health and Human Service's Office of Inspector General (OIG).
- Any current or past debarment from participation in any Federal Executive Branch procurement or non-procurement program.
- Any other current or past Federal Sanctions (A penalty imposed by a Federal governing body (e.g. Civil Monetary Penalties (CMP)).
- Any Medicaid exclusion, enrollment suspension, payment suspension, revocation, or termination of any billing number.

C. FINAL ADVERSE LEGAL ACTION HISTORY

 Has your organization, under any current or former name or business identity, ever had a final adverse legal action listed above imposed against it?

○ YES – continue below ○ NO – skip to section 4

If yes, report each final adverse legal action, when it occurred, and the federal or state agency or the court/administrative body that imposed the action.

FINAL ADVERSE LEGAL ACTION	DATE	ACTION TAKEN BY
MS-855B (Rev. 03/2021)		





- Instructions on reporting practice locations in this section
- Report all practice locations including
 - Ambulatory Surgical Centers
 - Hospital
 - Retirement or Assisted Living
 Community
 - Skilled Nursing Facility or Other Nursing Facility
 - Other health care facilities
 - Administrative Office when performing house calls, which could be home address

SECTION 4: PRACTICE LOCATION INFORMATION

INSTRUCTIONS

This section captures information about the physical location(s) where you currently provide health care services. If you operate a mobile facility or portable unit, provide the address for the "Base of Operations," as well as vehicle information and the geographic area serviced by these facilities or units.

MOBILE FACILITY AND/OR PORTABLE UNIT

A "mobile facility" is generally a mobile home, trailer, or other large vehicle that has been converted, equipped, and licensed to render health care services. These vehicles usually travel to local shopping centers or community centers to see and treat patients inside the vehicle.

A "portable unit" is when the supplier transports medical equipment to a fixed location (e.g., physician's office, nursing home) to render services to the patient.

The most common types of mobile facilities/portable units are mobile IDTFs, portable X-ray suppliers, portable mammography, and mobile clinics. Physicians and non-physician practitioners (e.g., nurse practitioners, physician assistants) who perform services at multiple locations (e.g., house calls, assisted living facilities) are not considered to be mobile facilities/portable units.

A. PRACTICE LOCATION INFORMATION

Complete this section for each of your practice locations where you render services to Medicare beneficiaries. This includes all locations you will disclose on claims forms for reimbursement. If you have and see patients at more than one private practice location or health care facility, **copy and complete this section for each location**.

All reported practice location addresses must be a specific street address as recorded by the United States Postal Service. Your practice location must be the physical location where you render services to Medicare beneficiaries. Your practice location address cannot be a Post Office (P.O.) Box.

If you render services in a hospital, retirement or assisted living community, and/or other health care facilities, furnish the name, address and telephone number for those facilities.

If you only render services in patients' homes (house calls only), you may supply your home address in this section if you do not have a separate office. In section 4D3 explain that this address is for administrative purposes only and that all services are rendered in patients' homes. You must then also complete section 4D1 as appropriate.

Only report those practice locations that are within the jurisdiction of the designated MAC to which you will be submitting this application. If you have to report practice locations outside the jurisdiction of the designated MAC to which you are submitting this application you must submit a separate CMS-8558 Enrollment Application to the MAC that has jurisdiction for those locations. If you are enrolling for the first time, or if you are adding a new practice location, the date you provide should be the date you saw your first Medicare patient at this location.

CMS-855B (Rev. 03/2021)





- A: Practice location information
 - Copy and complete section for each practice location where services are rendered
 - ✓ List all NPIs and PTANs associated
 - Indicate primary practice location
 - If add or remove, furnish effective date
 - Add new location, supply date first saw Medicare patient

	CE LOCATIO	ON INFOR	MATION (Cont	inued)		
				y reported practice loca		or removing practice te the appropriate field
in this section		leck the ap	oplicable box, it	umish the effective dat	e, and complet	te trie appropriate rield
Change	Add	Remo	ve Effe	ctive Date (mm/dd/yyy)	<i>)</i> :	_
Practice Locati	on Name ("Do	ing Business /	As" Name, if applic	able)		
Practice Locati	on Street Add	ress Line 1 (St	reet Name and Nur	nber – NOT a P.O. Box)		
Practice Locati	on Street Add	ress Line 2 (Su	ite, Room, Apt. #, e	etc.)		
City/Town				State		ZIP Code + 4
Telephone Nur	mber (if applic	able)	Fax Number (if	applicable)	E-mail Address (if applicable)
		-				
Medicare Iden	tification Num	ber for this lo	ocation – PTAN (if is	sued) National Provider Ide	entifier (NPI)	
Is this your pri	mary practice	ocation?	Date you saw or y	will see your first Medicare p	atient at this pract	tice location (mm/dd/vvvv)
O Yes O No			,			,,,,,,,,,,,,,,,,,,,,,,,,,,,,,,,,,,,,,,,
🗌 Retireme	nt or Assiste ursing Facili	ed Living ty or Other	Tribal Facility Co r Nursing Facilit cify):	-		
CLIA Number 1	for this locatio of the most cu	rrent CLIA ce	rtifications for each	practice location(s) reported s location (if issued)	d on this applicatio	m.
Other He CLIA Number f Attach a copy FDA/Radiology	for this locatio of the most cu / (Mammograp	rrent CLIA ce	rtifications for each ion Number for this			
Other He CLIA Number 1 Attach a copy FDA/Radiology	for this locatio of the most cu / (Mammograp	rrent CLIA ce	rtifications for each ion Number for this	s location (if issued)		
Other He CLIA Number 1 Attach a copy FDA/Radiology	for this locatio of the most cu / (Mammograp	rrent CLIA ce	rtifications for each ion Number for this	s location (if issued)		
Other He CLIA Number 1 Attach a copy FDA/Radiology	for this locatio of the most cu / (Mammograp	rrent CLIA ce	rtifications for each ion Number for this	s location (if issued)		
Other He CLIA Number 1 Attach a copy FDA/Radiology	for this locatio of the most cu / (Mammograp	rrent CLIA ce	rtifications for each ion Number for this	s location (if issued)		
Other He CLIA Number 1 Attach a copy FDA/Radiology	for this locatio of the most cu / (Mammograp	rrent CLIA ce	rtifications for each ion Number for this	s location (if issued)		
Other He CLIA Number 1 Attach a copy FDA/Radiology	for this locatio of the most cu / (Mammograp	rrent CLIA ce	rtifications for each ion Number for this	s location (if issued)		
Other He CLIA Number 1 Attach a copy FDA/Radiology	for this locatio of the most cu / (Mammograp	rrent CLIA ce	rtifications for each ion Number for this	s location (if issued)		
Other He CLIA Number 1 Attach a copy FDA/Radiology	for this locatio of the most cu / (Mammograp	rrent CLIA ce	rtifications for each ion Number for this	s location (if issued)		
Other He CLIA Number 1 Attach a copy FDA/Radiology	for this locatio of the most cu / (Mammograp	rrent CLIA ce	rtifications for each ion Number for this	s location (if issued)		
Other He CLIA Number 1 Attach a copy FDA/Radiology	for this locatio of the most cu / (Mammograp	rrent CLIA ce	rtifications for each ion Number for this	s location (if issued)		
Other He CLIA Number 1 Attach a copy FDA/Radiology	for this locatio of the most cu / (Mammograp	rrent CLIA ce	rtifications for each ion Number for this	s location (if issued)		
Other He CLIA Number 1 Attach a copy FDA/Radiology	for this locatio	rrent CLIA ce	rtifications for each ion Number for this	s location (if issued)		





- B. Remittance notices/ special payments
 - Check the appropriate "special payments" box and follow instructions
 - If change, furnish effective date and special payment address
- C. Medicare Beneficiary Medical Records Storage Address
 - Check box if stored at practice location
 - Paper Storage
 - ✓ Address cannot be P.O. Box/Drop Box
 - Electronic Storage
 - ✓ Example: EPIC
 - If add or remove, furnish effective date

SECTION 4: PRACTICE LOCATION INFORMATION (Continued) B. REMITTANCE NOTICES/SPECIAL PAYMENTS MAILING ADDRESS Furnish an address where remittance notices and special payments should be sent for services rendered at the practice location(s) reported in section 4A. Please note that payments will be made in your name or, if a business is reported in section 4A, payments will be made in the name of the business. Medicare will issue all routine payments via electronic funds transfer (EFI). Since payments will be made by EFT, the special payments address below should indicate where all other payment information (e.g., remittan notices, non-routine special payments) should be sent. Check here if your Remittance Notice/Special Payments should be mailed to your Primary Practice Location Address in section 4A above and skip this section, OR Check here if your Remittance Notice/Special Payments should be mailed to your Correspondence Address section 23 and skip this section, OR Check here if your Remittance Notice/Special Payments Mailing Address, check the box below and furnish the effective date. Change Effective Date (mni/dd/yyyy): Special Payments Address Line 2 (Suite, Room, Apt. #, etc.) Cityflown State ZIP Code + 4 Complicare beneficiaries' medical records are stored at a location other than the Practice Location Address shown in section AAA complete this section with the name and address of the storage location, This includes the records of no bck urrent and former Medicare beneficiaries. Potoffice boxes and drop boxes are not acceptabl				
B. REMITTANCE NOTICES/SPECIAL PAYMENTS MAILING ADDRESS Furnish an address where remittance notices and special payments should be sent for services rendered at the practice location(s) reported in section 4A. Please note that payments will be made in your name or, if a busines is reported in section 4A, payments will be made in the name of the busines. Medicare will issue all routine payments via electronic funds transfer (EFI). Since payments will be made by EFT, the special payments address below should indicate where all other payment information (e.g., remittan notices, non-routine special payments this section, OR Check here if your Remittance Notice/Special Payments should be mailed to your Primary Practice Location Address in section A above and skip this section, OR Check here if your Remittance Notice/Special Payments should be mailed to your Correspondence Address section 2A3 and skip this section. If you are reporting a change to your Remittance Notice/Special Payments Mailing Address, check the box below and furnish the effective date. Change Effective Date (mmi/dd/yyyy): Special Payments Address Line 2 (Suite, Room, Apt. #, etc.) City/Town State Complexe Beneficiaries' medical records are stored at a location other than the Practice Location Address shown in section 4A complete this section records and not the records or box current and former Medicares beneficiaries. Post office boxes and drop boxes are not acceptable as a physical address where Medicare beneficiaries' records must be under the supplier's control. If all records are stored at the Practice Location reported in section 4A, check the box be				
Furnish an address where remittance notices and special payments should be sent for services rendered at the practice location(s) reported in section 4A. Please note that payments will be made in your name or, if a busines is reported in section AA, payments will be made by the subines is reported in section AA, payments will be made by the subines is reported in section AA, payments via electronic funds transfer (EFI). Since payments address below should indicate where all other payment information (e.g., remittan notices, non-routine special payments) should be sent. Check here if your Remittance Notice/Special Payments should be mailed to your Primary Practice Location Address in section AA above and skip this section. OR Check here if your Remittance Notice/Special Payments should be mailed to your Correspondence Address section 2A3 and skip this section. If you are reporting a change to your Remittance Notice/Special Payments Mailing Address, check the box below and furnish the effective date. Chang Effective Date (mm/dd/)yyy): Special Payments Address Line 2 (Suite, Room, Apt. #, etc.) City/Town State 2IP Code + 4 C. MEDICARE BENEFICIARY MEDICAL RECORDS STORAGE ADDRESS If you are adding drop boxes are not acceptable as a physical address where Medicare beneficiaries' records are stored at the coards or bother paycituloner. For IDT's and mobile facilite/sportable unit, the patients' medical records must be under the supplier's control. If all records are stored at the Practice Location reported in section 4A, check the box below and skip this section. If you are adding or removing a storage location, reported in	SECTION 4: P	RACTICE LOCATIO	ON INFORMATION (Conti	nued)
the practice location(s) reported in section 4A. Please note that payments will be made in your name or, if a business is reported in section 4A, payments will be made in the name of the business. Medicare will issue all routine payments via electronic funds transfer (EFT). Since payments will be made by EFT, the special payments address below should indicate where all other payment information (e.g., remittan notice, non-routine special payments) should be sent. Check here if your Remittance Notice/Special Payments should be mailed to your Correspondence Address section 2A3 and skip this section. Of Check here if your Remittance Notice/Special Payments should be mailed to your Correspondence Address section 2A3 and skip this section. If you are reporting a change to your Remittance Notice/Special Payments Mailing Address, check the box below and furnish the effective date. Check here if your Remittance Notice/Special Payments Mailing Address, check the box below and furnish the effective date. Check here if your Remittance Notice/Special Payments Mailing Address, check the box below and furnish the effective date. Check here if your Remoting a change to your Remittance Notice/Special Payments Mailing Address, check the box below and furnish the effective date. Change Effective Date (mmidd)yyyy):	B. REMITTANCE N	OTICES/SPECIAL PAYN	MENTS MAILING ADDRESS	
EFT, the special payments address below should indicate where all other payment information (e.g., remittan notices, non-routine special payments) should be sent. Check here if your Remittance Notice/Special Payments should be mailed to your Primary Practice Location Address in section 4A above and skip this section, OR Check here if your Remittance Notice/Special Payments should be mailed to your Correspondence Address section 2A3 and skip this section, OR Check here if your Remittance Notice/Special Payments Mailing Address, check the box below and furnish the effective date. Change Effective Date (mmiddlyyyy):	the practice locat	ion(s) reported in sect	tion 4A. Please note that payme	ents will be made in your name or, if a
Address in section 4A above and skip this section, OR Check here if your Remittance Notice/Special Payments should be mailed to your Correspondence Address section 2A3 and skip this section. If you are reporting a change to your Remittance Notice/Special Payments Mailing Address, check the box below and furnish the effective Date (mmidd/gyyy):	EFT, the special pa	ayments address below	w should indicate where all oth	
section 2A3 and skip this section. If you are reporting a change to your Remittance Notice/Special Payments Mailing Address, check the box below and furnish the effective date. Change Effective Date (mmiddlyyyy):				nailed to your Primary Practice Location
below and furnish the effective date. Change Effective Date (mm/dd/yyyy): Special Payments Address Line 2 (Suite, Room, Apt. #, etc.) Special Payments Address Line 2 (Suite, Room, Apt. #, etc.) City/Town State ZIP Code + 4 C. MEDICARE BENEFICIARY MEDICAL RECORDS STORAGE ADDRESS If your Medicare beneficiaries' medical records are stored at a location other than the Practice Location Address shown in section 4A complete this section with the name and address of the storage location. This includes the records for both current and former Medicare beneficiaries. Post office boxes and drop boxes are not acceptable as a physical address where Medicare beneficiaries' records are stored at the Practice Location reported in section 4A, check the box below and skip this section. Records are stored at the Practice Location reported in section 4A. If you are adding or removing a storage location, check the applicable box below and furnish the effective date. Add Remove Effective Date (mm/dd/yyyy): There Storage Name of Storage Facility Storage Facility Address Line 2 (Suite, Room, Apt. #, etc.) City/Town Storage Facility Address Line 2 (Suite, Room, Apt. #, etc.) City/Town Storage Facility Address Line 2 (Suite, Room, Apt. #, etc.)			e/Special Payments should be n	nailed to your Correspondence Address in
Special Payments Address Line 1 (P.O. Box or Street Name and Number) Special Payments Address Line 2 (Suite, Room, Apt. #, etc.) City/Fown State ZIP Code + 4 C. MEDICARE BENEFICIARY MEDICAL RECORDS STORAGE ADDRESS If your Medicare beneficiaries' medical records are stored at a location other than the Practice Location Address shown in section AA complete this section with the name and address of the storage location. This includes the records for both current and former Medicare beneficiaries. Post office boxes and drop boxes are not acceptable as a physical address where Medicare beneficiaries. Post office boxes and drop boxes are not acceptable as a physical address where Medicare beneficiaries. Post office boxes and drop boxes are not acceptable as a physical address where Medicare beneficiaries. Post office boxes and drop boxes are not acceptable as a physical address where Medicare beneficiaries. Post office boxes and drop boxes are not acceptable as a physical address where Medicare beneficiaries. Post office boxes and the Practice Location reported in section 4A, check the box below and skip this section. If you are adding or removing a storage location, check the applicable box below and furnish the effective date. Add Remove Effective Date (mm/dd/yyyy): 1. Paper Storage Name of Storage Facility Storage Facility Address Line 2 (Suite, Room, Apt. #, etc.) City/Town Storage Facility Address Line 2 (Suite,			Remittance Notice/Special Paym	ents Mailing Address, check the box
Special Payments Address Line 2 (Suite, Room, Apt. #, etc.) City/Town State 2IP Code + 4 C. MEDICARE BENEFICIARY MEDICAL RECORDS STORAGE ADDRESS If your Medicare beneficiaries' medical records are stored at a location other than the Practice Location Address shown in section 4A complete this section with the name and address of the storage location. This includes the records for both current and former Medicare beneficiaries. Post office boxes and drop boxes are not acceptable as a physical address where Medicare beneficiaries' records are stored at the Practice Location reported and not the records of another practice tortable units, the patients' medical records must be under the supplier's control. If all records are stored at the Practice Location reported in section 4A, check the box below and skip this section. If you are adding or removing a storage location, check the applicable box below and furnish the effective date. Add Remove Effective Date (mm/dd/yyyy):	Change	Effective Date (mm/	(dd/yyyy):	-
City/Fown State ZIP Code + 4 C. MEDICARE BENEFICIARY MEDICAL RECORDS STORAGE ADDRESS If your Medicare beneficiaries' medical records are stored at a location other than the Practice Location Address shown in section AA complete this section with the name and address of the storage location. This includes the records for both current and former Medicare beneficiaries. Post office boxes and drop boxes are not acceptable as a physical address where Medicare beneficiaries. Post office boxes and drop boxes are not acceptable as a physical address where Medicare beneficiaries. Post office boxes and drop boxes are not acceptable as a physical address where Medicare beneficiaries. Post office boxes and drop boxes are not acceptable as a physical address where Medicare beneficiaries. Post office boxes and drop boxes are not acceptable as a physical address where Medicare beneficiaries. Post office boxes and the Practice Location reported in section 4A, check the box below and skip this section. If you are adding or removing a storage location, check the applicable box below and furnish the effective date. Add Remove Effective Date (mm/dd/yyyy): In Paper Storage Name of Storage Facility Storage Facility Address Line 2 (Suite, Room, Apt 4, etc.) ZIP Code + 4	Special Payments Ado	ress Line 1 (P.O. Box or Str	eet Name and Number)	
C. MEDICARE BENEFICIARY MEDICAL RECORDS STORAGE ADDRESS If your Medicare beneficiaries' medical records are stored at a location other than the Practice Location Address shown in section 4A complete this section with the name and address of the storage location. This includes the records for both current and former Medicare beneficiaries. Post office boxes and drop boxes are not acceptable as a physical address where Medicare beneficiaries' records are minitained. The records must be your records and not the records of an other practitioner. For IDTFs and mobile facilities/portable units, the patients' medical records must be under the supplier's control. If all records are stored at the Practice Location reported in section 4A, check the box below and skip this section. Records are stored at the Practice Location reported in section 4A. If you are adding or removing a storage location, check the applicable box below and furnish the effective date. Add Remove Effective Date (mm/dd/yyyy):	Special Payments Add	fress Line 2 (Suite, Room, A	Apt. #, etc.)	
C. MEDICARE BENEFICIARY MEDICAL RECORDS STORAGE ADDRESS If your Medicare beneficiaries' medical records are stored at a location other than the Practice Location Address shown in section 4A complete this section with the name and address of the storage location. This includes the records for both current and former Medicare beneficiaries. Post office boxes and drop boxes are not acceptable as a physical address where Medicare beneficiaries' records are minitained. The records must be your records and not the records of an other practitioner. For IDTFs and mobile facilities/portable units, the patients' medical records must be under the supplier's control. If all records are stored at the Practice Location reported in section 4A, check the box below and skip this section. Records are stored at the Practice Location reported in section 4A. If you are adding or removing a storage location, check the applicable box below and furnish the effective date. Add Remove Effective Date (mm/dd/yyyy):	City/Town		State	ZIP Code + 4
If your Medicare beneficiaries' medical records are stored at a location other than the Practice Location Address shown in section AA complete this section with the name and address of the storage location. This includes the records for both current and former Medicare beneficiaries. Post office boxes and drop boxes are not acceptable as a physical address where Medicare beneficiaries. Post office boxes and drop boxes are not acceptable as a physical address where Medicare beneficiaries. Post office boxes and drop boxes are not acceptable as a physical address where Medicare beneficiaries. Post office boxes and drop boxes are not acceptable as a physical address where Medicare beneficiaries. Post office boxes and thorp boxes are not acceptable as a physical address where Medicare beneficiaries. Post office boxes and the practice Location reported in section 4A, check the box below and skip this section. Records are stored at the Practice Location reported in section 4A. If you are adding or removing a storage location, check the applicable box below and furnish the effective date. Add Remove Effective Date (mm/dd/yyyy): Postorage Facility Storage Facility Address Line 2 (Suite, Room, Apt. 4, etc.) City/Town State Place Address Line 2 (Suite, Room, Apt. 4, etc.) Place Address Line 2 (Suite, Room, Apt. 4, etc.) Place Address Line 2 (Suite, Room, Apt. 4, etc.) Place Address Line 2 (Suite, Room, Apt. 4, etc.) Place Address Line 2 (Suite, Room, Apt. 4, etc.) Place Address Line 2 (Suite, Room, Apt. 4, etc.) Place Address Line 2 (Suite, Room, Apt. 4, etc.) Place Address Line 2 (Suite, Room, Apt. 4, etc.) Place Address Line 2 (Suite, Room, Apt. 4, etc.) Place Address Line 2 (Suite, Room, Apt. 4, etc.) Place Address Line 2 (Suite, Room, Apt. 4, etc.) Place Address Line 2 (Suite, Room, Apt. 4, etc.) Place Address Line 2 (Suite, Room, Apt. 4, etc.) Place Address Line 2 (Suite, Room, Apt. 4, etc.) Place Address Line 2 (Suite, Room, Apt. 4, etc.) Place Address Line 2 (Suite, Room, Apt. 4, etc.) Place Address Line 2 (Suite,				
Address shown in section 4A complete this section with the name and address of the storage location. This includes the records for both current and former Medicare beneficiaries. Post office boxes and drop boxes are not acceptable as a physical address where Medicare beneficiaries' records are maintained. The records must be your records and not the records of another practitioner. For IDTFs and mobile facilities/portable units, the patients' medical records must be under the supplier's control. If all records are stored at the Practice Location reported in section 4A, check the box below and skip this section. Records are stored at the Practice Location, check the applicable box below and furnish the effective date. Add Remove Effective Date (mm/dd/yyyy):	C. MEDICARE BEN	EFICIARY MEDICAL R	ECORDS STORAGE ADDRESS	
Includes the records for both current and former Medicare beneficiaries. Post office boxes and drop boxes are not acceptable as a physical address where Medicare beneficiaries' records are maintained. The records must be your records and not the records of another practitioner. For IDTFs and mobile facilities/portable units, the patients' medical records must be under the supplier's control. If all records are stored at the Practice Location reported in section 4A, check the box below and skip this section. Records are stored at the Practice Location, check the applicable box below and furnish the effective date. Add Remove Effective Date (mm/dd/yyyy):	If your Medicare	peneficiaries' medical	records are stored at a location	n other than the Practice Location
records are maintained. The records must be your records and not the records of another practitioner. For IDTFs and mobile facilities/portable units, the patients' medical records must be under the supplier's control. If all records are stored at the Practice Location reported in section 4A, check the box below and skip this section. Records are stored at the Practice Location reported in section 4A. If you are adding or removing a storage location, check the applicable box below and furnish the effective date. Add Remove Effective Date (mm/dd/yyyy):				
If you are adding or removing a storage location, check the applicable box below and furnish the effective date. Add Remove Effective Date (mm/dd/yyyy):	records are maint IDTFs and mobile If all records are s	ained. The records m facilities/portable uni	ust be your records and not the its, the patients' medical record	e records of another practitioner. For Is must be under the supplier's control.
date. Add Remove Effective Date (mm/dd/yyyy): 1. Paper Storage Name of Storage Facility Storage Facility Address Line 1 (Street Name and Number) Storage Facility Address Line 2 (Suite, Room, Apt. #, etc.) City/Town State ZIP Code + 4	Records are sto	red at the Practice Lo	ocation reported in section 4A.	
Add Remove Effective Date (mm/dd/yyyy):		or removing a storag	je location, check the applicable	e box below and furnish the effective
Name of Storage Facility Storage Facility Address Line 1 (Street Name and Number) Storage Facility Address Line 2 (Suite, Room, Apt. #, etc.) City/Town State ZIP Code + 4		nove Effective	e Date (mm/dd/yyyy):	
Name of Storage Facility Storage Facility Address Line 1 (Street Name and Number) Storage Facility Address Line 2 (Suite, Room, Apt. #, etc.) City/Town State ZIP Code + 4	1. Paper Storage			
Storage Facility Address Line 2 (Surite, Room, Apt. #, etc.) City/Town State ZIP Code + 4		lity		
Storage Facility Address Line 2 (Surite, Room, Apt. #, etc.) City/Town State ZIP Code + 4	Storage Excility Adde	ver Line 1 (Street Name and	d Number)	
CityTown State ZIP Code + 4	storage raciiity Addre	iss une 1 (street warne and	a wamper)	
	Storage Facility Addre	ss Line 2 (Suite, Room, Ap	nt. #, etc.)	
2. Electronic Storage	City/Town		State	ZIP Code + 4
Do you store your patient medical records electronically?			ords electronically?	
If yes, identify where/how these records are stored below. This can be a website, URL, in-house software program, online service, vendor, etc. This must be an electronic storage site that can be accessed by CMS or it designees if necessary.	program, online s	ervice, vendor, etc. Th		
Site where electronic records are stored	Site where electronic	records are stored		
CM5-855B (Rev. 03/2021)	CMS-855B (Rev. 03/2021)			1



- D. Rendering Services in Patients' Homes
 - 1. Initial Reporting and/or Additions
 - Indicate entire state or city/town, county and/or zip codes
 - 2. Deletions
 - ✓ Indicate areas deleting from existing enrollment
 - 3. Comments/Special Circumstances
 - Explain any unique circumstances concerning your practice location or the method by which you render health care services (e.g., house calls only)

SECTION 4: PRACTICE LOCATION INFORMATION (Continued)

D. RENDERING SERVICES IN PATIENTS' HOMES

List the city/town, county, state/territory, or ZIP code for all locations where you render health care services in patients' homes or, if previously reported, where you no longer render health care services in patients' homes. If you provide health care services in more than one state/territory and those states/territories are serviced by different MACs, complete a separate CMS-855B enrollment application for each MAC's jurisdiction.

1. Initial Reporting and/or Additions

If you are reporting or adding an entire state/territory, check the box below and specify the state/territory Entire State/Territory of

If services are only provided in selected cities/towns or counties, provide the locations below. Only list ZIP codes if you are not servicing the entire city/town or county.

CITY/TOWN	COUNTY	STATE/ TERRITORY	ZIP CODE

2. Deletions

CMS-8550 (9mg 02/20)

If you are deleting an entire state/territory, check the box below and specify the state/territor

Entire State/Territory of _____

If services are no longer provided in selected cities/towns or counties, provide the locations below. Only list ZIP codes if you are not deleting service in the entire city/town or county.

CITY/TOWN	COUNTY	STATE/ TERRITORY	ZIP CODE

3. Comments/Special Circumstances

Explain any unique circumstances concerning your practice location(s) or the method by which you rende health care services (e.g., practice on certain days of the week).



NGSMU

- E. Base of Operation Address for Mobile or Portable Suppliers
 - Check box if address is the same as the practice location, otherwise furnish address of business office or dispatcher/scheduler
 - If add or remove, furnish effective date
- F. Vehicle Information
 - If add or remove, furnish effective date

 Base of Operations Address for Mo scheduler) 			
he base of operations is the location quipment is stored, and when applic			
IOTE: When necessary to report more			
f you are changing information abou ffective date, and complete the appr		n, check the ap	plicable box, furnish the
Change Add Remove	Effective Date (mm/dd/y	yyy):	
Check here and skip to section 4F i listed in section 4A.	f the "Base of Operations" add	ress is the same	as the "Practice Location
Base of Operations Street Address Line 1 (Stree	et Name and Number)		
Base of Operations Street Address Line 2 (Suite	e, Room, etc.)		
City/Town	State		ZIP Code + 4
Telephone Number (if applicable)	ax Number (if applicable)	E-mail Addre	ss (if applicable)
f the mobile health care services are in the following vehicle information belication belication belication belication of the service of t	ow. Do not provide information nen the equipment is transport e vehicles. If more than four ve health care related permits/lice	n about vehicles ed in a van but hicles are used, enses/registratio	that are used only to is used in a fixed setting, copy and complete this
If the mobile health care services are the following vehicle information beli- ransport medical equipment (e.g., wil- uuch as a doctor's office) or ambulance ection as needed. For each vehicle, submit a copy of all f you are adding or removing inform the appropriate fields in this section.	ow. Do not provide information nen the equipment is transport e vehicles. If more than four ve health care related permits/lice	n about vehicles ed in a van but hicles are used, enses/registratio	that are used only to is used in a fixed setting, copy and complete this
Chaine Information f the mobile health care services are the following vehicle information bel ransport medical equipment (e.g., wi uch as a doctor's office) or ambulance ection as needed. For each vehicle, submit a copy of all f you are adding or removing inform the appropriate fields in this section. CHECK ONE FOR EACH VEHICLE	ow. Do not provide information ren the equipment is transport e vehicles. If more than four ve health care related permits/lice ation, check the applicable box	n about vehicles ed in a van but hicles are used, enses/registration , furnish the eff	that are used only to is used in a fixed setting, copy and complete this ons. fective date, and complete
If the mobile health care services are the following vehicle information beli- ransport medical equipment (e.g., wil- uuch as a doctor's office) or ambulance ection as needed. For each vehicle, submit a copy of all f you are adding or removing inform the appropriate fields in this section.	ow. Do not provide information en the equipment is transport, e vehicles. If more than four ve health care related permits/licd ation, check the applicable box, TYPE OF VEHICLE	n about vehicles ed in a van but hicles are used, enses/registration , furnish the eff	: that are used only to is used in a fixed setting, copy and complete this ons. fective date, and complete VEHICLE
t the mobile health care services are the following wehlde information bel ransport medical equipment (e.g., wil uch as a doctor's office) or ambulance ection as needed. For each vehicle, submit a copy of all f you are adding or removing inform the appropriate fields in this section. CHECK ONE FOR EACH VEHICLE O ADD O REMOVE Effective Date (mmldd)yyyy: ADD O REMOVE	ow. Do not provide information en the equipment is transport, e vehicles. If more than four ve health care related permits/licd ation, check the applicable box, TYPE OF VEHICLE	n about vehicles ed in a van but hicles are used, enses/registration , furnish the eff	: that are used only to is used in a fixed setting, copy and complete this ons. fective date, and complete VEHICLE
f the mobile health care services are he following vehicle information bel ransport medical equipment (e.g., wi uch as a doctor's office) or ambulanc ection as needed. For each vehicle, submit a copy of all f you are adding or removing inform the appropriate fields in this section. CHECK ONE FOR EACH VEHICLE O ADD O REMOVE Effective Date (mm/dd)yyyy):	ow. Do not provide information en the equipment is transport, e vehicles. If more than four ve health care related permits/licd ation, check the applicable box, TYPE OF VEHICLE	n about vehicles ed in a van but hicles are used, enses/registration , furnish the eff	: that are used only to is used in a fixed setting, copy and complete this ons. fective date, and complete VEHICLE
t the mobile health care services are the following wehlde information bel ransport medical equipment (e.g., wil uch as a doctor's office) or ambulance ection as needed. For each vehicle, submit a copy of all f you are adding or removing inform the appropriate fields in this section. CHECK ONE FOR EACH VEHICLE O ADD O REMOVE Effective Date (mmldd)yyyy: ADD O REMOVE	ow. Do not provide information en the equipment is transport, e vehicles. If more than four ve health care related permits/licd ation, check the applicable box, TYPE OF VEHICLE	n about vehicles ed in a van but hicles are used, enses/registration , furnish the eff	: that are used only to is used in a fixed setting, copy and complete this ons. fective date, and complete VEHICLE
f the mobile health care services are the following vehicle information bel ransport medical equipment (e.g., wi uch as a doctor's office) or ambulance ection as needed. For each vehicle, submit a copy of all f you are adding or removing inform the appropriate fields in this section. CHECK ONE FOR EACH VEHICLE ADD O REMOVE Effective Date (mmiddlygyg): Effective Date (mmiddlygyg):	ow. Do not provide information en the equipment is transport, e vehicles. If more than four ve health care related permits/licd ation, check the applicable box, TYPE OF VEHICLE	n about vehicles ed in a van but hicles are used, enses/registration , furnish the eff	: that are used only to is used in a fixed setting, copy and complete this ons. fective date, and complete VEHICLE
f the mobile health care services are the following vehicle information bel ransport medical equipment (e.g., wi uch as a doctor's office) or ambulanc ection as needed. For each vehicle, submit a copy of all f you are adding or removing inform the appropriate fields in this section. CHECK ONE FOR EACH VEHICLE ADD O REMOVE Effective Date (mmiddlyyyy): ADD O REMOVE Effective Date (mmiddlyyyy):	ow. Do not provide information en the equipment is transport, e vehicles. If more than four ve health care related permits/licd ation, check the applicable box, TYPE OF VEHICLE	n about vehicles ed in a van but hicles are used, enses/registration , furnish the eff	: that are used only to is used in a fixed setting, copy and complete this ons. fective date, and complete VEHICLE
f the mobile health care services are the following vehicle information beli ransport medical equipment (e.g., wil- uuch as a doctor's office) or ambulance cetton as needed. or each vehicle, submit a copy of all f you are adding or removing inform the appropriate fields in this section. CHECK ONE FOR EACH VEHICLE ADD O REMOVE Effective Date (mmiddlyyyy): ADD O REMOVE Effective Date (mmiddlyyyy): Effective Date (mmiddlyyyy):	ow. Do not provide information en the equipment is transport, e vehicles. If more than four ve health care related permits/licd ation, check the applicable box, TYPE OF VEHICLE	n about vehicles ed in a van but hicles are used, enses/registration , furnish the eff	: that are used only to is used in a fixed setting, copy and complete this ons. fective date, and complete VEHICLE

CMS-8550 (0mr 02/20





- G. Geographic Location for Mobile or Portable Suppliers
 - 1. Initial Reporting and/or Additional
 - ✓ Indicate entire state or city/town, county and/or ZIP codes
 - 2. Deletions
 - ✓ Indicate areas deleting from existing enrollment

SECTION 4: PRACTICE LOCATION INFORMATION (Continued)

G. Geographic Location for Mobile OR Portable Suppliers Where the Base of Operations and/or Vehicle Renders Services

Provide the city/town, county, state/territory, and zip code for all locations where mobile and/or portable services are rendered.

NOTE: If you provide mobile or portable health care services in more than one state/territory and those states/ territories are serviced by different MACs, complete a separate CMS-855B enrollment application for each MAC's jurisdiction.

1. Initial Reporting and/or Additions

If you are reporting or adding an entire state/territory, check the box below and specify the state/territory.

If services are only provided in selected cities/towns or counties, provide the locations below. Only list ZIP codes if you are not servicing the entire city/town or county.

CITY/TOWN	COUNTY	STATE/ TERRITORY	ZIP CODE

2. Deletions

If you are deleting an entire state/territory, check the box below and specify the state/territory.

If services are no longer provided in selected cities/towns or counties, provide the locations below. Only list ZIP codes if you are not deleting service in the entire city/town or county.

CITY/TOWN	COUNTY	STATE/ TERRITORY	ZIP CODE

CMS-855B (Rev. 03/2021)



Section 5: Ownership Interest and/or Managing Control Information (Organizations)

- Instructions on organizations to report in this section
- Organizational Flowchart/Diagram
- Individuals report in Section 6

SECTION 5: OWNERSHIP INTEREST AND/OR MANAGING CONTROL INFORMATION (ORGANIZATIONS)

NOTE: Only report organizations in this section. Individuals must be reported in section 6.

Complete this section with information about all organizations that have 5 percent or more (direct or indirect) ownership interest of, any partnership interest in, and/or managing control of, the supplier identified in Section 2, as well as information on any adverse legal actions that have been imposed against that organization. For examples of organizations that should be reported here, visit our Web site: <u>www.ms.hhs.gov/MedicareProviderSupEnroll</u>. If there is more than one organization that should be reported, copy and complete this section for each.

NOTE: It is not necessary for the organization reported in 2A1 to report itself in this section.

The supplier must submit an organizational structure diagram/flowchart identifying all the entities listed in section S and their relationships with the supplier and each other.

MANAGING CONTROL (ORGANIZATIONS)

Any organization that exercises operational or managerial control over the supplier, or conducts the day-today operations of the supplier, is a managing organization and must be reported. The organization need not have an ownership interest in the supplier in order to qualify as a managing organization.

Report the entity under the role of "managing control" if, for instance, an entity:

- a. has direct responsibility for the performance of your organization AND
- b. is capable of changing the leadership, allocation of resources, or other processes of your organization to improve performance.

Suppliers should also report any managing relationship with a management services organization under contract with the supplier to furnish management services for the business.

Faculty practice plans, university-based health systems, hospital outpatient departments, medical foundations, and groups that primarily treat enrollees of group model HMOs should review this definition of managing control (organizations) carefully to determine if it applies

SPECIAL TYPES OF ORGANIZATIONS

Governmental/Tribal Organizations

If a federal, state, county, city or other level of government, or an indian tribe, will be legally and financially responsible for Medicare payments received (including any potential overpayments), the name of that government or indian tribe should be reported as an owner. The supplier must submit a letter on the letterhead of the responsible government (e.g., government agency) or tribal organization that attents that the government or tribal organization will be legally and financially responsible in the event that there is any outstanding debt owed to CMS. This letter must be signed by an appointed or elected official of the government or tribal organization who has the authority to legally and financially blind the government or tribal organization to the lews, regulations, and program instructions of the Medicare program.

Non-Profit, Charitable and Religious Organizations

Many non-profit organizations are charitable or religious in nature, and are operated and/or managed by a board of trustees or other governing body. The actual name of the board of trustees or other governing body should be reported in this section. While the organization should be listed in section 5, individual board members should be listed in section 6. Each non-profit organization should submit a copy of a 501(c)(3) document verifying its non-profit status.

CM5-8558 (Rev. 03/2021)





Section 5: Ownership Interest and/or Managing Control Information (Organizations)

- A. Organization Identifying Information
 - Check the box "not applicable"
 - Complete entire section for each organization
 - ✓ Five percent or more ownership
 - ✓ Managing control
 - \checkmark Partnership interest
 - If add or remove, furnish effective date

NOTE: All organizations that co	mplete this section must also complet	e section 5B.	
All organizations that have any	of the following must be reported in	section 5:	
 5 percent or more ownership 			
Managing control of the sup	plier, or		
	supplier, regardless of the percentage		
 A management services orga the business 	nization under contract with the sup	plier to furnish manage	ement services
Owning/Managing organization Corporations (including non-	is are generally one of the following	types:	
 Partnerships and Limited Part 			
 Limited Liability Companies 			
Charitable and/or Religious o	rganizations		
 Governmental and/or Tribal of 	organizations		
A. ORGANIZATION WITH OWNE	RSHIP INTEREST AND/OR MANAGING	CONTROL-IDENTIFIC	ATION
Not Applicable			
	about your current ownership intere	est and/or managing co	ontrol informa
	applicable box, furnish the effective		
🗆 Change 🛛 Add 🗌 Ren	nove Effective Date (mm/dd/)		
	nove checuve bute (miniduly	<i>yyy)</i> :	
Check all that apply:		<i>yyy)</i> :	•
5 Percent or More Ownership	Interest Partner Managir		·
5 Percent or More Ownership	Interest Partner Managir		
5 Percent or More Ownership Legal Business Name as Reported to the	Interest Partner Managir Internal Revenue Service		
5 Percent or More Ownership Legal Business Name as Reported to the "Doing Business As" Name (if applicabl	Interest Partner Managir Internal Revenue Service		
5 Percent or More Ownership Legal Business Name as Reported to the "Doing Business As" Name (if applicable Address Line 1 (Street Name and Numb	Interest Partner Managir Internal Revenue Service		
5 Percent or More Ownership Legal Business Name as Reported to the "Doing Business As" Name (if applicabl Address Line 1 (Street Name and Numb Address Line 2 (Suite, Room, etc.)	Interest Partner Managir Internal Revenue Service	ig Control	ode + 4
S Percent or More Ownership Legal Business Name as Reported to the "Doing Business As" Name (if applicabl Address Line 1 (Street Name and Numb Address Line 2 (Suite, Room, etc.) City/Town	Interest Partner Managir Internal Revenue Service e) er) State	ng Control	
S Percent or More Ownership Legal Business Name as Reported to the "Doing Business As" Name (if applicabl Address Line 1 (Street Name and Numb Address Line 2 (Suite, Room, etc.)	Interest Partner Managir Internal Revenue Service e)	ig Control	
"Doing Business As" Name (if applicable Address Line 1 (Street Name and Numb Address Line 2 (Suite, Room, etc.) City/Town	Interest Partner Managir Internal Revenue Service e) er) State	ng Control	licable) n Number for this
S Percent or More Ownership Legal Business Name as Reported to the "Doing Business As" Name (if applicabl Address Line 1 (Street Name and Numb Address Line 2 (Suite, Room, etc.) City/Town Telephone Number (if applicable) National Provider Identifier (NPI)	Interest Partner Managir Internal Revenue Service ie) er/ State Fax Number (if applicable) Tax Identification Number (Required)	Ig Control	licable) n Number for this red)
S Percent or More Ownership Legal Business Name as Reported to the "Doing Business As" Name (if applicabl Address Line 1 (Street Name and Numb Address Line 2 (Suite, Room, etc.) City/Town Telephone Number (if applicable) National Provider Identifier (NPI)	Interest Partner Managir e Internal Revenue Service er) er/ State Fax Number (if applicable)	Ig Control	licable) n Number for this red)
S Percent or More Ownership Legal Business Name as Reported to the "Doing Business As" Name (if applicabl Address Line 1 (Street Name and Numb Address Line 2 (Suite, Room, etc.) City/Town Telephone Number (if applicable) National Provider Identifier (NPI) What is the effective date this owner a (mmiddiyyyy) What is the effective date this organiza	Interest Partner Managir Internal Revenue Service ie) er/ State Fax Number (if applicable) Tax Identification Number (Required)	Ig Control ZIP C E-mail Address (if app Medicare Identificatio location – PTAN (if iss section ZA1 of this applicat	licable) n Number for this red) ion?
S Percent or More Ownership Legal Business Name as Reported to the "Doing Business As" Name (if applicable Address Line 1 (Street Name and Numb Address Line 2 (Suite, Room, etc.) City/Town Telephone Number (if applicable) National Provider Identifier (NPI) What is the effective date this owner a (mmidd)yyy)	Interest Partner Managir Internal Revenue Service e) er/ State Fax Number (<i>If applicable</i>) Tax Identification Number (<i>Required</i>) cquired ownership of the supplier Identified in	Ig Control ZIP C E-mail Address (if app Medicare Identificatio location – PTAN (if iss section ZA1 of this applicat	licable) n Number for this red) ion?
S Percent or More Ownership Legal Business Name as Reported to the "Doing Business As" Name (if applicabl Address Line 1 (Street Name and Numb Address Line 2 (Suite, Room, etc.) City/Town Telephone Number (if applicable) National Provider Identifier (NPI) What is the effective date this organiza	Interest Partner Managir Internal Revenue Service e) er/ State Fax Number (if applicable) Tax Identification Number (Required) cquired ownership of the supplier Identified in titon acquired managing control of the supplier	Ig Control ZIP C E-mail Address (if app Medicare Identificatio location – PTAN (if iss section ZA1 of this applicat	licable) n Number for this red) ion?
S Percent or More Ownership Legal Business Name as Reported to the "Doing Business At" Name (if applicable Address Line 1 (Street Name and Numb Address Line 2 (Suite, Room, etc.) City/Town Telephone Number (if applicable) National Provider Identifier (NPI) What is the effective date this owner a (mmldd)yyy) What is the effective date this organiza (mmldd)yyy)	Interest Partner Managir Internal Revenue Service e) er/ State Fax Number (if applicable) Tax Identification Number (Required) cquired ownership of the supplier Identified in titon acquired managing control of the supplier	Ig Control ZIP C E-mail Address (if app Medicare Identificatio location – PTAN (if iss section ZA1 of this applicat	licable) n Number for this red) ion?
S Percent or More Ownership Legal Business Name as Reported to the "Doing Business At" Name (if applicable Address Line 1 (Street Name and Numb Address Line 2 (Suite, Room, etc.) City/Town Telephone Number (if applicable) National Provider Identifier (NPI) What is the effective date this owner a (mmldd)yyy) What is the effective date this organiza (mmldd)yyy)	Interest Partner Managir Internal Revenue Service e) er/ State Fax Number (if applicable) Tax Identification Number (Required) cquired ownership of the supplier Identified in titon acquired managing control of the supplier	Ig Control ZIP C E-mail Address (if app Medicare Identificatio location – PTAN (if iss section ZA1 of this applicat	licable) n Number for this ied) ion?



Section 5: Ownership Interest and/or Managing Control Information (Organizations)

- B. Final Adverse Legal Action History
 - If no adverse legal action, check "No"
 - If any, check "Yes", then list details in section B2 and attach final adverse legal action documentation and/or resolutions

B. FINAL ADVERSE LEGAL ACTION HISTORY Complete this section for the organization reported	in section 54 above	If you need additional information
regarding what to report, please refer to section 3		n you need additional information
NOTE: If reporting more than one organization, cop reported.	by and complete sectio	ns 5A and 5B for each organization
 Has this organization in section 5A above, unde had a final adverse legal action listed in section 		
○ YES – continue below ○ NO – skip to see		
If yes, report each final adverse legal action, wh court/administrative body that imposed the acti	on.	
NOTE: To satisfy the reporting requirement, section attachments must be included.	5B2 must be filled out	in its entirety, and all applicable
FINAL ADVERSE LEGAL ACTION	DATE	ACTION TAKEN BY



Section 6: Ownership Interest and/or Managing Control Information (Individuals)

- Instructions on individuals to report in this section
- Organizations report in Section 5

SECTION 6: OWNERSHIP INTEREST AND/OR MANAGING CONTROL INFORMATION (INDIVIDUALS)

NOTE: Only report individuals in this section. Organizations must be reported in section 5.

NOTE: A supplier MUST have at least ONE organizational or individual owner, ONE managing employee and ONE Authorized Official. In addition, all Authorized Officials and/or Delegated Officials must complete this section, as well as the individuals listed below.

The following individuals must be reported in section 6A:

- All persons who have a 5 percent or greater direct or indirect ownership interest in the supplier (For more
 information on "direct" and "indirect" owners, go to <u>www.cms.hhs.gov/MedicareProviderSupEnroll.</u>);
- If (and only if) the supplier is a corporation (whether for-profit or non-profit), all officers and directors of the supplier;
- All managing employees of the supplier;
- All individuals with a partnership interest in the supplier, regardless of the percentage of ownership the
 partner has; and
- Authorized and delegated officials. All Authorized Officials must identify one other relationship of 5%
 or greater direct/indirect owner, Partner or Director/Officer. All Delegated Officials must identify one
 other relationship but can select managing employee as other relationship. NOTE: If you need additional
 information regarding who to report, please refer to section 15 of this application.

Example: A supplier is 100 percent owned by Company C, which itself is 100 percent owned by Individual D. Assume that Company C is reported in section 5A as an owner of the supplier. Assume further that Individual D, as an indirect owner of the supplier, is reported in section 6A. Based on this example, the supplier would check the "5 percent or Greater Direct/Indirect Owner" box in section 6A.

NOTE: All partners within a partnership must be reported on this application. This applies to both "General" and "Limited" partnerships. For instance, if a limited partnership has several limited partners and each of them only has a 1 percent interest in the supplier, each limited partner must be reported on this application, even though each owns less than 5 percent. The 5 percent threshold primarily applies to corporations and other organizations that are not partnerships.

Non-Profit, Charitable or Religious Organizations: If you are a non-profit charitable or religious organization that has no organizational or individual owners (only board members, directors or managers), you should complete this section and submit a 501(c)(3) document verifying non-profit status with your application.

For purposes of this application, the terms "officer," "director," and "managing employee" are defined as follows:

- Officer is any person whose position is listed as being that of an officer in the supplier's "articles of
 incorporation" or "corporate bylaws," or anyone who is appointed by the board of directors as an officer in
 accordance with the supplier's corporate bylaws.
- Director is a member of the supplier's "board of directors." It does not necessarily include a person who
 may have the word "director" in his/her job title (e.g., departmental director, director of operations).
 Moreover, where a supplier has a governing body that does not use the term "board of directors," the
 members of that governing body will still be considered "directors." Thus, if the supplier has a governing
 body titled "board of trustees" (as opposed to "board of directors"), the individual trustees are considered
 "directors" for Medicare enrollment purposes.
- Managing Employee means a general manager, business manager, administrator, director, or other individual who exercises operational or managerial control over, or who directly or indirectly conducts, the day-to-day operations of the supplier, either under contract or through some other arrangement, regardless of whether the individual is a W-2 employee of the supplier.

NOTE: If a governmental or tribal organization will be legally and financially responsible for Medicare payments received (per the instructions for Governmental/Tribal Organizations in section 5), the supplier is only required to report its managing employees in section 6. Owners, partners, officers, and directors do not need to be reported, except those who are listed as authorized or delegated officials on this application. Any information on final adverse actions that have been imposed against the individuals reported in section 6A must be furnished. If there is more than one individual, copy and complete this section for each individual.

CMS-855B (Rev. 03/2021)





Section 6: Ownership Interest and/or Managing Control Information (Individuals)

- A. Individuals Identifying Information
 - Complete entire section for each individual
 - ✓ Five percent or more ownership
 - ✓ Managing control
 - ✓ Partnership interest
 - ✓ Director/Officer
 - Relationship to provider (select all that apply)
 - If add or remove, furnish effective date

(INDIVIDUALS) (Co	ERSHIP INTEREST ANI ontinued)			
A. INDIVIDUALS WIT	H OWNERSHIP INTEREST	AND/OR MANAG	ING CONTROL-I	DENTIFICATION
	ormation about your curren ck the applicable box, furni:			
Change 🗌 Add	Remove Effectiv	ve Date (mm/dd/yy)	y):	
individual's information Numbers (ITINs) to fore	h, and social security numb n as listed with the Social So eign nationals and others w ain a Social Security Numbe section, if applicable.	ecurity Administrat ho have federal tax	ion. IRS issues Indiv reporting or filing	dual Tax Identificatio requirements and
First Name	Middle Initial	Last Name		Jr., Sr.,M.D., etc.
Title			Date of	Birth (mm/dd/yyyy)
Social Security Number (SSN) or Individual Tax Identification N	umber (ITIN)		
5 Percent or Greater Authorized Official	vidual's relationship with th Direct/Indirect Owner	Director/Offic	er Ianaging Employee	
Delegated Official		W-2 Managir	ig Employee	
What is the effective d application? (mm/dd/y)	ate this owner acquired ow /yy)	nership of the supp	olier identified in se	ction 2A1 of this
application: (minidally)				
	ate this individual acquired m/dd/yyyy)	managing control	of the supplier ider	ntified in section 2A1
What is the effective d of this application? (m	m/dd/yyyy)	managing control	of the supplier ider	ntified in section 2A1
What is the effective d	m/dd/yyyy)	managing control	of the supplier ider	ntified in section 2A1
What is the effective d of this application? (m	m/dd/yyyy)	managing control	of the supplier ider	ntified in section 2A1
What is the effective d of this application? (m	m/dd/yyyy)	managing control	of the supplier ide	ntified in section 2A1
What is the effective d of this application? (m	m/dd/yyyy)	managing control	of the supplier ider	ntified in section 2A1
What is the effective d of this application? (m	m/dd/yyyy)	managing control	of the supplier ide	ntified in section 2A1
What is the effective d of this application? (m	m/dd/yyyy)	managing control	of the supplier ide	ttified in section 2A1
What is the effective d of this application? (m	m/dd/yyyy)	managing control	of the supplier ider	ttified in section 2A1
What is the effective d of this application? (m	m/dd/yyyy)	managing control	of the supplier ider	ntified in section 2A1
What is the effective d of this application? (m	m/dd/yyyy)	managing control	of the supplier ider	tified in section 2A1
What is the effective d of this application? (m	m/dd/yyyy)	managing control	of the supplier ider	ttified in section 2A1
What is the effective d of this application? (m	m/dd/yyyy)	managing control	of the supplier ider	ttified in section 2A1
What is the effective d of this application? (m	m/dd/yyyy)	managing control	of the supplier ider	itified in section 2A1
What is the effective d of this application? (m	m/dd/yyyy)	managing control	of the supplier ider	tified in section 2A1
What is the effective d of this application? (m	m/dd/yyyy)	managing control	of the supplier ider	tified in section 2A1





Section 6: Ownership Interest and/or Managing Control Information (Individuals)

- B. Final Adverse Legal Action History
 - If no adverse legal action, check "No"
 - If any, check "Yes", then list details in section B2 and attach final adverse legal action documentation and/or resolutions

B. FINAL ADVERSE LEGAL ACTION HISTORY			
Complete this section for the individual reported in sec		u need additional information	
regarding what to report, please refer to section 3 of t NOTE: If reporting more than one individual, copy and		A and 6B for each individual	
reported.			
 Has the individual in section 6A above, under any c final adverse legal action listed in section 3 of this a 			
○ YES – continue below ○ NO – skip to sectio	on 8		
If yes, report each final adverse legal action, when i court/administrative body that imposed the action.		federal or state agency or the	
NOTE: To satisfy the reporting requirement, section 682 attachments must be included.	2 must be filled out i	n its entirety, and all applicable	
FINAL ADVERSE LEGAL ACTION	DATE	ACTION TAKEN BY	_
			-
			_
			_
			_
SECTION 7: THIS SECTION INTENTIONALLY	LEFT BLANK		-
SECTION 7: THIS SECTION INTENTIONALLY	LEFT BLANK		-



Section 8: Billing Agency/Agent Information

- Check box if section does not apply, otherwise furnish billing agency information
- If add or remove, furnish effective date

Note: Entities using a billing agency are responsible for claims submitted on their behalf

SECTION 8: BILLING	AGENCY/AGENT INFO	RMATION	
If you use a billing agency/	company or individual that agent you must complete th accuracy of the claims subm	is section. Even if you use	
NOTE: The billing agency/a 2A3 of this application.	gent address cannot be the	correspondence mailing ac	dress completed in section
	does not apply and skip to	section 12.	
If you are changing inform	ation about your current bil	ling agency/agent or addir	ng or removing billing agency/ plete the appropriate fields in
Change 🗌 Add 🗌	Remove Effective Da	te (mm/dd/yyyy):	
BILLING AGENCY/AGENT N	AME AND ADDRESS		
Legal Business as reported to the	Internal Revenue Service or Individ	dual Name as Reported to the Soc	ial Security Administration
If Billing Agent: Date of Birth (mi	m/dd/yyyy)		
Billing Agency Tax Identification	Number or Billing Agent Social Sec	urity Number (required)	
Billing Agency/Agent "Doing Bus	iness As" Name (if applicable)		
Billing Agency/Agent Address Lin	e 1 (Street Name and Number)		
Billing Agency/Agent Address Lin	e 2 (Suite, Room, Apt. #, etc.)		
City/Town		State	ZIP Code + 4
Telephone Number	Fax Number (if applicable)	E-mail Address (if applicable)	
SECTION 10: THIS SE	TION INTENTIONALLY	Y LEFT BLANK	



Section 12: Supporting Documentation Information

Required documentation

SECTION 12: SUPPORTING DOCUMENTATION INFORMATION

This section lists the documents that, if applicable, must be submitted with this completed enrollment application. If you are enrolling for the first time, or reactivating or revalidating your enrollment you must submit applicable documents. When reporting a change of information, only submit documents that apply to the change reported. Your designated Medicare Administrative Contractor (MAC) may request, at any time during the enrollment process, documentation to support or validate information reported on this application. In addition, your designated MAC may also request documents from you other than those identified in this section as are necessary to ensure correct billing of Medicare.

- Completed Form CMS-855R, Individual Reassignment of Medicare Benefits, for the individual practitioner(s) if you will be submitting claims and receiving payments for the individual practitioner(s) who will be rendering services as part of your group/clnic or other health care organization. A CMS-855I is necessary if the individual practitioner does not have a current Medicare enrollment in the state.
- Copy(s) of all final adverse legal action documentation (e.g., notifications, resolutions, and reinstatement letters).
- Completed Form CMS-460, Medicare Participating Physician or Supplier Agreement.
- NOTE: The CMS-460 must be submitted for all initial enrollments or reactivations only if you want to be a participating supplier in Medicare.
- Completed Form CMS-588, Electronic Funds Transfer Authorization Agreement. Include a voided check or bank letter.

NOTE: If you currently receive payments electronically and are not making a change to your banking information, the CMS-588 is not required.

- □ If Medicare payments due to you are being sent to a bank (or similar financial institution) where you have a lending relationship (that is, any type of loan), you must provide a statement in writing from the bank (which must be in the loan agreement) that the bank has agreed to waive its right of offset for Medicare receivables.
- Written confirmation from the IRS confirming your Tax Identification Number and Legal Business Name provided in section 2A (e.g., IRS form CP-575).
- NOTE: This information is needed if the applicant is enrolling their professional corporation, professional association, or limited liability corporation with this application or enrolling as a sole proprietor using an Employer Identification Number.
- Written confirmation from the IRS if your business is registered as a Limited Liability Company (LLC), including single member LLCs, confirming your LLC is automatically classified as a Disregarded Entity (e.g., IRS Form 8832).
- NOTE: A Disregarded Entity is an eligible entity that is not treated as a separate entity from its single owner for income tax purposes.
- □ Copy of IRS Determination Letter if you are registered with the IRS as non-profit (e.g., IRS Form 501(c)(3)). NOTE: Government-owned entities do not need to provide an IRS Form 501(c)(3).
- The provider must submit an organizational structure diagram/flowchart identifying all of the entities listed in section 5 and their relationships with the provider and each other.
- Copy of an attestation for government entities and tribal organizations
- Copy of all ambulances' licenses (NOTE: required for all application submissions, including a change of information).
- □ Copy of all mobile vehicle registrations (all mobile services including ambulance vehicles).
- Copy of FAA 135 Certificate (air ambulance suppliers).
- Copy(s) of comprehensive liability insurance policy (IDTFs only).
- Copy(s) of all documentation verifying IDTF Supervisory Physician(s) proficiency and/or state licenses or certifications for IDTF non-physician personnel.
- Copy(s) of all documentation verifying the state licenses or certifications of the laboratory Director or nonphysician practitioner personnel of an independent clinical laboratory.
- Copy of the Opioid Treatment Program approval letter.
- Copy of the Opioid Treatment Program's operating certificate

CMS-8558 (Rev. 03/2021)





Section 13: Contact Person

- Copy and complete section for each contact person
 - Contact will be authorized to discuss issues concerning enrollment only
 - If add or remove, furnish effective date
 - First contact person listed will receive acknowledge notice and be notified if any additional information is needed by email

reported below.	g the processing	of this applicat	tion, your designated MA	2 will contact the individual
Change Add	Remove	Effective D	ate (mm/dd/yyyy):	
First Name	Mid	Idle Initial La	st Name	Jr., Sr.,M.D., etc.
Contact Person Address Line	1 (Street Name and I	Number)		I
Contact Person Address Line	2 (Suite, Room, etc.)			
City/Town			State	ZIP Code + 4
Telephone Number	Fax Number (if	f applicable)	E-mail Address (if applicable)	





Section 14: Penalties for Falsifying Information

 Explains penalties for deliberately falsifying information on this application to gain or maintain enrollment in the Medicare Program

SECTION 14: PENALTIES FOR FALSIFYING INFORMATION ON THIS APPLICATION

This section explains the penalties for deliberately furnishing false information in this application to gain or maintain enrollment in the Medicare program.

- 1. 18 U.S.C. section 1001 authorizes criminal penalties against an individual who, in any matter within the jurisdiction of any department or agency of the United States, knowingly and willfully falsifies, conceals or covers up by any trick, scheme or device a material fact, or makes any false, fictitious, or fraudulent statements or representations, or makes any false mitting or document knowing the same to contain any false, fictious or fraudulent statement or entry. Individual offenders are subject to fines of up to \$250,000 and imprisonment for up to five years. Offenders that are organizations are subject to fines of up to \$500,000 (18 U.S.C. section 3571(d) also authorizes fines of up to twice the gross gain derived by the offender if it is greater than the amount specifically authorized by the stencing statute.
- 2. Section 1128B(a)(1) of the Social Security Act authorizes criminal penalties against any individual who, "knowingly and willfully," makes or causes to be made any false statement or representation of a material fact in any application for any benefit or payment under a federal health care program. The offender is subject to fines of up to \$25,000 and/or imprisonment for up to five years.
- 3. The Civil False Claims Act, 31 U.S.C. Section 3729, imposes civil liability, in part, on any person who, with actual knowledge, deliberate ignorance or reckless disregard of truth or falsity (a) presents or causes to be presented to the United States Government or its contractor or agent a false or fraudulent claim for payment or approval; (b) uses or causes to be used a false record or statement material either to a false or fraudulent claim for payment or approval; (b) uses or causes to be used a false record or statement material either to a false or fraudulent claim or to an obligation to pay the Government; (c) concels or improperly avoids or decreases an obligation to pay or transmit money or property to the Government; or (d) conspires to violate any provision of the false Claims Act. The False Claims Act imposes a civil penalty of breaking 50,000 and \$10,000 per violation, as adjusted for inflation by the Federal Civil Penalties Inflation Adjustment Act, 28 U.S.C. 2461, plus three times the amount of damages sustained by the Government.
- 4. Section 1128A(a)(1) of the Social Security Act imposes civil liability, in part, on any person (including an organization, agency or other entity) that knowingly presents or causes to be presented to an officer, employee, or agent of the United States, or of any department or agency thereof, or of any state agency...a claim...that the Secretary determines is for a medical or other item or service that the person knows or should know:
- a. was not provided as claimed; and/or

b. the claim is false or fraudulent.

This provision authorizes a civil monetary penalty of up to \$10,000 for each item or service, an assessment of up to three times the amount claimed, and exclusion from participation in the Medicare program and state health care programs.

- 5. 18 U.S.C. 1035 authorizes criminal penalties against individuals in any matter involving a health care benefit program who knowingly and willfully falsifies, conceals or covers up by any trick, scheme, or device a material fact; or makes any materially false, fictitious, or fraudulent statements or representations, or makes or uses any materially false fictitious, or fraudulent statement or entry, in connection with the delivery of or payment for health care benefits, items or services. The individual shall be fined or imprisoned up to 5 years or both.
- 6. 18 U.S.C. 1347 authorizes criminal penalties against individuals who knowing and willfully execute, or attempt, to execute a scheme or artifice to defraud any health care benefit program, or to obtain, by means of false or fraudulent pretenses, representations, or promises, any of the money or property owned by or under the control of any, health care benefit program in connection with the delivery of or payment for health care benefits, items, or services. Individuals shall be fined or imprisoned up to 10 years or both. If the violation results in serious bodily injury, an individual will be fined or imprisoned for any term of years or both. If the violation results in death, the individual shall be fined or imprisoned for any term of years or for life, or both.
- 7. The United States Government may assert common law claims such as "common law fraud," "money paid by mistake," and "unjust enrichment." Remedies include compensatory and punitive damages, restitution, and recovery of the amount of the unjust profit.

CMS-855B (Rev. 03/2021)



33

NGS

Section 15: Certification Statement

- Definition of an authorized and delegated official
 - Authorized official is an appointed official
 - Delegated official is an individual delegated by an authorized official to report changes and updates

SECTION 15: CERTIFICATION STATEMENT An Authorized Official is defined as an appointed official (for example, chief executive officer, chief financial officer, general partner, chairman of the board, or direct owner) to whom the organization has granted the legal authority to enroll it in the Medicare program, to make changes or updates to the organization's status in the Medicare program, and to commit the organization to fully abide by the statutes, regulations, and program instructions of the Medicare program. A Delegated Official is defined as an individual who is delegated by an authorized official the authority to report changes and updates to the supplier's enrollment record. A delegated official must be an individual with an "ownership or control interest" in (as that term is defined in section 1124(a)(3) of the Social Security Act), or be a W-2 managing employee of the supplier. Delegated officials may not delegate their authority to any other individual. Only an authorized official may delegate the authority to make changes and/or updates to the supplier's Medicare status. Even when delegated officials are reported in this application, an authorized official retains the authority to make any such changes and/or updates by providing his or her printed name, signature, and date of signature as required in section 15B NOTE: Authorized officials and delegated officials must be reported in section 6, either on this application or on a previous application to this same MAC. If this is the first time an authorized and/or delegated official has been reported on the CMS-855B, you must complete section 6 for that individual and that individual must sign section 15. By his/her signature(s), an authorized official binds the supplier to all of the requirements listed in the Certification Statement and acknowledges that the supplier may be denied entry to or revoked from the Medicare program if any requirements are not met. Only an authorized official has the authority to sign (1) the initial enrollment application on behalf of the supplier and (2) add or remove additional authorized officials and delegated officials. Once the delegation of authority has been established all other enrollment application submissions can be signed by either an authorized official or delegated official By signing this application, an authorized official agrees to immediately notify the MAC if any information furnished on this application is not true, correct, or complete. In addition, an authorized official, by his/her signature, agrees to notify the MAC of any future changes to the information contained in this form, after the supplier is enrolled in Medicare, in accordance with the timeframes established in 42 C.F.R. 424.516. (IDTF changes of information must be reported in accordance with 42 C.F.R. 410.33.) The supplier can have as many authorized officials as it wants. If the supplier has more than two authorized officials, it should copy and complete this section as needed. EACH AUTHORIZED AND DELEGATED OFFICIAL MUST HAVE AND DISCLOSE HIS/HER SOCIAL SECURITY NUMBER CMS-855B (Rev. 03/2021



Section 15: Certification Statement

- A. Additional Requirements for Medicare Enrollment for Authorized Officials
 - Medicare requirements providers must meet and maintain in order to bill Medicare
 - By signing the form, the authorized official agrees to adhere to the requirements listed

SECTION 15: CERTIFICATION STATEMENT (Continued)

CMS-855B (Rev. 03/202)

A. Additional Requirements for Medicare Enrollment for Authorized Officials

These are additional requirements that the supplier must meet and maintain in order to bill the Medicare program. Read these requirements carefully. By signing, the supplier is attesting to having read the requirements and understanding them.

- By his/her signature(s), the authorized official(s) named below and the delegated official(s) named in section 15D agree to adhere to the following requirements stated in this Certification Statement:
- I authorize the Medicare contractor to verify the information contained herein. I agree to notify
 the Medicare contractor of any future changes to the information contained in this application in
 accordance with the timeframes established in 42 C.F.R. section 424.516. I understand that any change in
 the business structure of this supplier may require the submission of a new application.
- 2. I have read and understand the Penalties for Falsifying Information, as printed in this application. I understand that any deliberate omission, misrepresentation, or falsification of any information contained in this application or contained in this application or contained in this application or contained in any communication supplying information to Medicare, or any deliberate alteration of any text on this application form, may be punshed by criminal, civil, or administrative penalties including, but not limited to, the denial or revocation of Medicare billing privileges, and/or the imposition of fines, civil damages, and/or imprisonment.
- 3. I agree to abide by the Medicare laws, regulations and program instructions that apply to me or to the organization listed in section 24.1 of this application. The Medicare laws, regulations, and program instructions are available through the Medicare Administrative Contractor. I understand that payment of a claim by Medicare is conditioned upon the claim and the underlying transaction complying with such laws, regulations and program instructions (including, but not limited to, the Federal Anti-Kikback Statute, 42 U.S.C. section 1320a-7b(b) (section 11288(b) of the Social Security Act) and the Physician Self-Referral Law (Stark Law), 42 U.S.C. section 1357n (Section 1477 of the Social Security Act).
- 4. Neither this supplier, nor any five percent or greater owner, partner, officer, director, managing employee, authorized official, or delagated official thereof is currently sanctioned, suspended, debarred, or excluded by the Medicare or State Health Care Program, e.g., Medicaid program, or any other Federal program, or is otherwise prohibited from supplying services to Medicare or other Federal program beneficiaries.
- I agree that any existing or future overpayment made to the supplier by the Medicare program may be recouped by Medicare through the withholding of future payments.
- I will not knowingly present or cause to be presented a false or fraudulent claim for payment by Medicare, and I will not submit claims with deliberate ignorance or reckless disregard of their truth or falsity.
- 7. I authorize any national accrediting body whose standards are recognized by the Secretary as meeting the Medicare program participation requirements, to release to any authorized representative, employee, or agent of the Centers for Medicare & Medicaid Services (CMS), a copy of my most recent accreditation survey, together with any information related to the survey that CMS may require (including corrective action plans).





Section 15: Certification Statement

- B. Authorized Official Signature(s)
 - Authorized official sign and date
 - Must be original signature in ink
 - Stamped signatures are not acceptable
 - Copy and complete section for each new authorized official added

I have read the contents of this application. My signature legally and financially binds this supplier to regulations, and program instructions of the Medicare program. By my signature, I certify that the information in this application is not true, correct, or complete and I authorize the MAC to verify this information. If I aware that any information in this application is not true, correct, or complete, I agree to notify the N this fact in accordance with the time frames established in 42 C.F.R. section 424-516. If you are adding or removing an authorized official, check the applicable box, furnish the effective de complete the appropriate fields in this section. Add Remove Effective Date (mm/dd/yyyy): Authorized Official's Information and Signature If all at Name //r., Sr., M.D., etc. Telephone Number InterPosition InterPosition Authorized Official Signature (<i>First, Middle, Last Name, Jr., Sr., M.D., etc.</i>) Date Signed (mm/dd/yyy) In order to process this application it MUST be signed and dated. Z. 2 ND AUTHORIZED OFFICIAL SIGNATURE (<i>if applicable</i>) I have read the contents of this application. My signature legally and financially binds this supplier to regulations, and program instructions of the Medicare program. By my signature, I certify that the information in this application is not true, correct, or complete, a lagree to notify the N this fact in accordance with the time frame setablished in 42 C.F.R. section 424.516. I have read the contents of this application is not true, correct, or complete, a lagree to notify the N this fact in accordance with the time frame setablished in 42	regulations, and program instructions of the Medicare program. By my signature, I certify that the info contained herein is true, correct, and complete and I authorize the MAC to verify this information. If I aware that any information in this application is not true, correct, or complete, I agree to notify the M this fact in accordance with the time frames established in 42 C.F.R. section 424.516. If you are adding or removing an authorized official, check the applicable box, furnish the effective de complete the appropriate fields in this section. Add Remove Effective Date (mm/dd/yyyy): Authorized Official's Information and Signature If the Fostion First Name Middle Initial Last Name Ir., Sr., M.D., etc. Authorized Official Signature (First, Middle, Last Name, Jr., Sr., M.D., etc.) Date Signed (mm/dd/yy) In order to process this application it MUST be signed and dated. 2. 2 ^{to} AUTHORIZED OFFICIAL SIGNATURE (if applicable) I have read the contents of this application. My signature legally and financially binds this supplier to a tregulations, and program instructions of the Medicare program. By signature, I certify that the info complete te appropriate fields in this section. If you are adding or removing an authorized official, check the applicable box, furnish the effective de complete te appropriate fields in this section. I have read the contents of this application is not true, correct, or complete, I agree to notify the M this fact in accordance with the	I have read the contents of this application. My signature legally and financially binds this supplier to the regulations, and program instructions of the Medicare program. By my signature, I certify that the information in this application is not true, correct, or complete and I authorizet MMAC to verify this information. If I aware that any information and signature I aware adding or removing an authorized official, check the applicable box, furnish the effective de complete the appropriate fields in this section. I Add Remove Effective Date (mm/dd/yyyy): Authorized Official's Information and Signature If r. Sr, M.D., etc. Telephone Number TitlePosition In order to process this application it MUST be signed and dated. 2. 2 ND AUTHORIZED OFFICIAL SIGNATURE (if applicable) I have read the contents of this application. My signature legally and financially binds this supplier to the regulations, and program instructions of the Medicare program. By my signature, I certify that the information and program instructions of the Medicare program. By my signature, I certify that the information and program instructions of the Medicare program. By my signature, I certify that the information is the signed in a 42 c.F.R. section 424.516. If you are adding or removing an authorized official, check the applicable box, furnish the effective date complete and I authorize the MAC to verify this information. If I aware that any information in this application is not true, correct, or complete, I agree to notify the M this fact in accordance with the time frames established in 42 c.F.R. section 424.516. If you are adding or removing an au	B. AUTHORIZED OFFI	ICIAL SIGNATURE	(S)			
regulations, and program instructions of the Medicare program. By my signature, I certify that the infi contained herein is true, correct, and complete and I authorize the MAC to verify this information. If I aware that any information in this application is not true, correct, or complete, I agree to notify the N this fact in accordance with the time frames established in 42 C.F.R. section 424.516. If you are adding or removing an authorized official, check the applicable box, furnish the effective de complete the appropriate fields in this section. Authorized Official's Information and Signature First Name Middle Initial Last Name //r, Sr, M.D., etc.) In order to process this application it MUST be signed and dated. 2. 2 ⁸⁰ AUTHORIZED OFFICIAL SIGNATURE (<i>if applicable</i>) I have read the contents of this application. My signature legally and financially binds this supplier to in the signature network of the Medicare program. By my signature, I certify that the infi complete the appropriate fields in this section. 4. The signed contents of this application is the Medicare program. By my signature, I certify that the infi contained herein is true, correct, or complete, I agree to notify the N this fact in accordance with the time frames established in 42 C.F.R. section 424.516. If you are adding or removing an authorized official, check the applicable box, furnish the effective da complete the appropriate filed in this section. Authorized Official's Information and Signature I first Name Middle Initial Last Name // r. Sr. M.D., etc.) Authorized Official's Information and Signature First Name Middle Initial Last Name // r. Sr. M.D., etc.) Date Signed (mm/dd/yyyy): 	regulations, and program instructions of the Medicare program. By my signature, I certify that the info contained herein is true, correct, and complete and I authorize the MAC to verify this information. If I aware that any information in this application is not true, correct, or complete, I agree to notify the M this fact in accordance with the time frames established in 42 C.F.R. section 424.516. If you are adding or removing an authorized official, check the applicable box, furnish the effective de complete the appropriate fields in this section. Add Remove Effective Date (mm/dd/yyyy): Authorized Official's Information and Signature If it is formation and Signature First Name Middle initial Last Name Ir., Sr., M.D., etc. Authorized Official Signature (First, Middle, Last Name, Jr., Sc., M.D., etc.) Date Signed (mm/dd/yy) In order to process this application it MUST be signed and dated. 2. 2 ^{sto} AUTHORIZED OFFICIAL SIGNATURE (if applicable) I have read the contents of this application. My signature legally and financially binds this supplier to a tregulations, and program instructions of the Medicare program. By my signature, I certify that the info contained herein is true, correct, or complete, I agree to notify the M this fact in accordance with the time frames established in 42 C.F.R. section 424.516. If you are adding or removing an authorized official, check the applicable box, furnish the effective date complete fields in this section. I	regulations, and program instructions of the Medicare program. By my signature, I certify that the info contained herein is true, correct, and complete and I authorize the MAC to verify this information. If I aware that any information in this application is not true, correct, or complete, I agree to notify the M this fact in accordance with the time frames established in 42 C.F.R. section 424.516. If you are adding or removing an authorized official, check the applicable box, furnish the effective de complete the appropriate fields in this section. Add Remove Effective Date (mm/dd/yyyy): Authorized Official's Information and Signature If it is formation and Signature First Name Middle initial Last Name Ir., Sr., M.D., etc. Authorized Official Signature (First, Middle, Last Name, Jr., Sc., M.D., etc.) Date Signed (mm/dd/yy) In order to process this application it MUST be signed and dated. 2. 2 ^{sto} AUTHORIZED OFFICIAL SIGNATURE (if applicable) I have read the contents of this application. My signature legally and financially binds this supplier to a tregulations, and program instructions of the Medicare program. By my signature, I certify that the info contained herein is true, correct, or complete, I agree to notify the M this fact in accordance with the time frames established in 42 C.F.R. section 424.516. If you are adding or removing an authorized official, check the applicable box, furnish the effective date complete fields in this section. I	1. 1 ST AUTHORIZED OF	FICIAL SIGNATURE				
complete the appropriate fields in this section. Add Remove Effective Date (mm/dd/yyyy): Authorized Official's Information and Signature First Name Middle Initial Last Name Jr., Sr., M.D., etc Authorized Official's Information and Signature Title/Position Date Signed (mm/dd/y) Authorized Official Signature (First, Middle, Last Name, Jr., Sr., M.D., etc.) Date Signed (mm/dd/y) In order to process this application it MUST be signed and dated. 2. 2 ^{to} AUTHORIZED OFFICIAL SIGNATURE (if applicable) I have read the contents of this application. My signature legally and financially binds this supplier to regulations, and program instructions of the Medicare program. By wignature, I certify that the information in this application is not true, correct, or complete, I agree to notify the N this fact in accordance with the time frames established in 42 C.F.R. section 424.516. If you are adding or removing an authorized official, check the applicable box, furnish the effective date complete te appropriate fields in this section. Add Remove Effective Date (mm/dd/yyyy): Authorized Official's Information and Signature First Name Middle Initial Telephone Number Title/Position Authorized Official's Information and Signature Jar. Sr., M.D., etc. Telephone Number Title/Position <th>complete the appropriate fields in this section. Add Remove Effective Date (mm/dd/yyyy): Authorized Official's Information and Signature First Name Middle Initial Last Name Jr., Sr., M.D., etc. Authorized Official's Information and Signature TitlePosition Date Signed (mm/dd/yyy) Authorized Official Signature (First, Middle, Last Name, Jr., Sr., M.D., etc.) Date Signed (mm/dd/yy) In order to process this application it MUST be signed and dated. 2. 2^{to} AUTHORIZED OFFICIAL SIGNATURE (if applicable) I have read the contents of this application. My signature legally and financially binds this supplier to the regulations, and program instructions of the Medicare program. By my signature, I certify that the information in this application is not true, correct, or complete, I agree to notify the M this fact in accordance with the time frames established in 42 C.F.R. section 424.516. If you are adding or removing an authorized official, check the applicable box, furnish the effective date complete the appropriate fields in this section. Add Remove Effective Date (mm/dd/yyy): Authorized Official's Information and Signature Interfection First Name Middle Initial Last Name I telephone Number IttlePosition Authorized Official's Information and Signature Inteffective Date (mm/dd/yyy): <</th> <th>complete the appropriate fields in this section. Add Remove Effective Date (mm/dd/yyyy): Authorized Official's Information and Signature First Name Middle Initial Last Name Jr., Sr., M.D., etc. Authorized Official's Information and Signature TitlePosition Date Signed (mm/dd/yyy) Authorized Official Signature (First, Middle, Last Name, Jr., Sr., M.D., etc.) Date Signed (mm/dd/yy) In order to process this application it MUST be signed and dated. 2. 2^{to} AUTHORIZED OFFICIAL SIGNATURE (if applicable) I have read the contents of this application. My signature legally and financially binds this supplier to the regulations, and program instructions of the Medicare program. By my signature, I certify that the information in this application is not true, correct, or complete, I agree to notify the M this fact in accordance with the time frames established in 42 C.F.R. section 424.516. If you are adding or removing an authorized official, check the applicable box, furnish the effective date complete the appropriate fields in this section. Add Remove Effective Date (mm/dd/yyy): Authorized Official's Information and Signature Interfection First Name Middle Initial Last Name I telephone Number IttlePosition Authorized Official's Information and Signature Inteffective Date (mm/dd/yyy): <</th> <th>regulations, and progr contained herein is tru aware that any inform</th> <th>am instructions of e, correct, and con ation in this applic</th> <th>the Medicare nplete and I a ation is not tr</th> <th>program. By my si uthorize the MAC ue, correct, or com</th> <th>gnature, I certif to verify this inf plete, I agree to</th> <th>y that the info ormation. If I</th>	complete the appropriate fields in this section. Add Remove Effective Date (mm/dd/yyyy): Authorized Official's Information and Signature First Name Middle Initial Last Name Jr., Sr., M.D., etc. Authorized Official's Information and Signature TitlePosition Date Signed (mm/dd/yyy) Authorized Official Signature (First, Middle, Last Name, Jr., Sr., M.D., etc.) Date Signed (mm/dd/yy) In order to process this application it MUST be signed and dated. 2. 2 ^{to} AUTHORIZED OFFICIAL SIGNATURE (if applicable) I have read the contents of this application. My signature legally and financially binds this supplier to the regulations, and program instructions of the Medicare program. By my signature, I certify that the information in this application is not true, correct, or complete, I agree to notify the M this fact in accordance with the time frames established in 42 C.F.R. section 424.516. If you are adding or removing an authorized official, check the applicable box, furnish the effective date complete the appropriate fields in this section. Add Remove Effective Date (mm/dd/yyy): Authorized Official's Information and Signature Interfection First Name Middle Initial Last Name I telephone Number IttlePosition Authorized Official's Information and Signature Inteffective Date (mm/dd/yyy): <	complete the appropriate fields in this section. Add Remove Effective Date (mm/dd/yyyy): Authorized Official's Information and Signature First Name Middle Initial Last Name Jr., Sr., M.D., etc. Authorized Official's Information and Signature TitlePosition Date Signed (mm/dd/yyy) Authorized Official Signature (First, Middle, Last Name, Jr., Sr., M.D., etc.) Date Signed (mm/dd/yy) In order to process this application it MUST be signed and dated. 2. 2 ^{to} AUTHORIZED OFFICIAL SIGNATURE (if applicable) I have read the contents of this application. My signature legally and financially binds this supplier to the regulations, and program instructions of the Medicare program. By my signature, I certify that the information in this application is not true, correct, or complete, I agree to notify the M this fact in accordance with the time frames established in 42 C.F.R. section 424.516. If you are adding or removing an authorized official, check the applicable box, furnish the effective date complete the appropriate fields in this section. Add Remove Effective Date (mm/dd/yyy): Authorized Official's Information and Signature Interfection First Name Middle Initial Last Name I telephone Number IttlePosition Authorized Official's Information and Signature Inteffective Date (mm/dd/yyy): <	regulations, and progr contained herein is tru aware that any inform	am instructions of e, correct, and con ation in this applic	the Medicare nplete and I a ation is not tr	program. By my si uthorize the MAC ue, correct, or com	gnature, I certif to verify this inf plete, I agree to	y that the info ormation. If I
Authorized Official's Information and Signature First Name Middle Initial Last Name Ir., Sr., M.D., etc. Telephone Number TitlePosition Date Signed (mmiddly) Authorized Official Signature (First, Middle, Last Name, Ir., Sr., M.D., etc.) Date Signed (mmiddly) In order to process this application it MUST be signed and dated. 2. 2 ⁴⁰ AUTHORIZED OFFICIAL SIGNATURE (if applicable) I have read the contents of this application. My signature legally and financially binds this supplier to: regulations, and program instructions of the Medicare program. By my signature, I certify that the inficontained herein is true, correct, and complete and I authorize the MAC to verify this information. If I aware that any information in this application is not true, correct, cromplete, I agree to notify the N this fact in accordance with the time frames established in 42 C.F.R. section 424.516. If you are adding or removing an authorized official, check the applicable box, furnish the effective date complete the appropriate fields in this section. Add Remove Effective Date (mmiddlyyyy): Authorized Official's Information and Signature Ir., Sr., M.D., etc. Telephone Number TitlePosition Authorized Official Signature (First, Middle, Last Name, Jr., Sr., M.D., etc.) Date Signed (mmiddly)	Authorized Official's Information and Signature First Name Middle Initial Last Name /r., Sr., M.D., etc. Telephone Number TitlePosition Authorized Official Signature (First, Middle, Last Name, Jr., Sr., M.D., etc.) Date Signed (mm/ddly) Authorized Official Signature (First, Middle, Last Name, Jr., Sr., M.D., etc.) Date Signed (mm/ddly) In order to process this application it MUST be signed and dated. 2. 2 ⁴⁰ AUTHORIZED OFFICIAL SIGNATURE (if applicable) I have read the contents of this application. My signature legally and financially binds this supplier to t regulations, and program instructions of the Medicare program. By my signature, I certify that the infocontained herein is true, correct, and complete and I authorize the MAC to verify this information. If I aware that any information in this application is not true, correct, or complete, I agree to notify the M this fact in accordance with the time frames established in 42 C.F.R. section 424.516. If you are adding or removing an authorized official, check the applicable box, furnish the effective da complete the appropriate fields in this section. Add Remove Effective Date (mm/dd/yyyy): Authorized Official's Information and Signature I ast Name /r., Sr., M.D., etc. Telephone Number TitlePosition Authorized Official Signature (First, Middle, Last Name, Jr., Sr., M.D., etc.) Date Signed (mm/dd/yyy)	Authorized Official's Information and Signature First Name Middle Initial Last Name /r., Sr., M.D., etc. Telephone Number TitlePosition Authorized Official Signature (First, Middle, Last Name, Jr., Sr., M.D., etc.) Date Signed (mm/ddly) Authorized Official Signature (First, Middle, Last Name, Jr., Sr., M.D., etc.) Date Signed (mm/ddly) In order to process this application it MUST be signed and dated. 2. 2 ⁴⁰ AUTHORIZED OFFICIAL SIGNATURE (if applicable) I have read the contents of this application. My signature legally and financially binds this supplier to t regulations, and program instructions of the Medicare program. By my signature, I certify that the infocontained herein is true, correct, and complete and I authorize the MAC to verify this information. If I aware that any information in this application is not true, correct, or complete, I agree to notify the M this fact in accordance with the time frames established in 42 C.F.R. section 424.516. If you are adding or removing an authorized official, check the applicable box, furnish the effective da complete the appropriate fields in this section. Add Remove Effective Date (mm/dd/yyyy): Authorized Official's Information and Signature I ast Name /r., Sr., M.D., etc. Telephone Number TitlePosition Authorized Official Signature (First, Middle, Last Name, Jr., Sr., M.D., etc.) Date Signed (mm/dd/yyy)	complete the appropri-	ate fields in this se	ction.		e box, furnish th	e effective da
First Name Middle Initial Last Name Jr., Sr., M.D., et Telephone Number TitlePosition Authorized Official Signature (First, Middle, Last Name, Jr., Sr., M.D., etc.) Date Signed (mm/dd/y) In order to process this application it MUST be signed and dated. 2. 2 ^{no} AUTHORIZED OFFICIAL SIGNATURE (<i>if applicable</i>) I have read the contents of this application. My signature legally and financially binds this supplier to regulations, and program instructions of the Medicare program. By my signature, I certify that the inficontained herein is true, correct, and complete the and I authorize the MAC to verify this information. If I aware that any information in this application is not true, correct, or complete, I agree to notify the N this fact in accordance with the time frames established in 42 C.F.R. section 424.516. If you are adding or removing an authorized official, check the applicable box, furnish the effective date complete the appropriate fields in this section. Add Remove Effective Date (mm/dd/yyyy): Authorized Official's Information and Signature Ir., Sr., M.D., etc.) Telephone Number TitlePosition Authorized Official Signature (First, Middle, Last Name, Jr., Sr., M.D., etc.) Date Signed (mm/dd/y	First Name Middle Initial Last Name Ir., Sr., M.D., etc. Telephone Number TitlePosition Date Signed (mm/ddlyy) Authorized Official Signature (First, Middle, Last Name, Jr., Sr., M.D., etc.) Date Signed (mm/ddlyy) In order to process this application it MUST be signed and dated. 2. 2 ^{no} AUTHORIZED OFFICIAL SIGNATURE (<i>if applicable</i>) I have read the contents of this application. My signature legally and financially binds this supplier to the regulations, and program instructions of the Medicare program. By my signature, I certify that the infocontained herein is true, correct, and complete and I authorize the MAC to verify this information. If I aware that any information in this application is not true, correct, or complete, I agree to notify the M this fact in accordance with the time frames established in 42 C.F.R. section 424.516. If you are adding or removing an authorized official, check the applicable box, furnish the effective da complete the appropriate fields in this section. Add Remove Effective Date (mm/ddlyyyy): Authorized Official's Information and Signature Ir., Sr., M.D., etc.) Telephone Number TitlePosition Authorized Official Signature (First, Middle, Last Name, Jr., Sr., M.D., etc.) Date Signed (mm/ddlyy)	First Name Middle Initial Last Name Ir., Sr., M.D., etc. Telephone Number TitlePosition Date Signed (mm/ddlyy) Authorized Official Signature (First, Middle, Last Name, Jr., Sr., M.D., etc.) Date Signed (mm/ddlyy) In order to process this application it MUST be signed and dated. 2. 2 ^{no} AUTHORIZED OFFICIAL SIGNATURE (<i>if applicable</i>) I have read the contents of this application. My signature legally and financially binds this supplier to the regulations, and program instructions of the Medicare program. By my signature, I certify that the infocontained herein is true, correct, and complete and I authorize the MAC to verify this information. If I aware that any information in this application is not true, correct, or complete, I agree to notify the M this fact in accordance with the time frames established in 42 C.F.R. section 424.516. If you are adding or removing an authorized official, check the applicable box, furnish the effective da complete the appropriate fields in this section. Add Remove Effective Date (mm/ddlyyyy): Authorized Official's Information and Signature Ir., Sr., M.D., etc.) Telephone Number TitlePosition Authorized Official Signature (First, Middle, Last Name, Jr., Sr., M.D., etc.) Date Signed (mm/ddlyy)	Add Remove	Effective Dat	te (mm/dd/yyy	y):		
Telephone Number TitlePosition Authorized Official Signature (<i>First, Middle, Last Name, Jr., Sr., M.D., etc.</i>) Date Signed (<i>mmiddly</i>) In order to process this application it MUST be signed and dated. 2. 2 ⁴⁰ AUTHORIZED OFFICIAL SIGNATURE (<i>if applicable</i>) I have read the contents of this application. My signature legally and financially binds this supplier to: regulations, and program instructions of the Medicare program. By my signature, I certify that the inficontained herein is true, correct, and complete and I authorize the MAC to verify this information. If I aware that any information in this application is not true, correct, complete, I agree to notify the N this fact in accordance with the time frames established in 42 C.F.R. section 424.516. If you are adding or removing an authorized official, check the applicable box, furnish the effective date complete the appropriate fields in this section. Add Remove Effective Date (<i>mmiddlyyyy</i>): Authorized Official's Information and Signature InterPosition Telephone Number TitlePosition Authorized Official Signature (<i>First, Middle, Last Name, Jr., Sr, M.D., etc.</i>) Date Signed (<i>mmiddly</i>)	Telephone Number Title/Position Authorized Official Signature (<i>First, Middle, Last Name, Jr., Sr., M.D., etc.</i>) Date Signed (<i>mmiddly</i>) In order to process this application it MUST be signed and dated. 2. 2 ⁴⁰ AUTHORIZED OFFICIAL SIGNATURE (<i>if applicable</i>) I have read the contents of this application. My signature legally and financially binds this supplier to t regulations, and program instructions of the Medicare program. By my signature, I certify that the infocontained herein is true, correct, and complete and I authorize the MAC to verify this information. If I aware that any information in this application is not true, correct, coromplete, I agree to notify the M this fact in accordance with the time frames established in 42 C.F.R. section 424.516. If you are adding or removing an authorized official, check the applicable box, furnish the effective date complete the appropriate fields in this section. Add Remove Effective Date (<i>mmiddlyyyy</i>): Authorized Official's Information and Signature Intel® official Signature (<i>First, Middle, Last Name, Jr., Sr., M.D., etc.</i>) Telephone Number Title® osition	Telephone Number Title/Position Authorized Official Signature (<i>First, Middle, Last Name, Jr., Sr., M.D., etc.</i>) Date Signed (<i>mmiddly</i>) In order to process this application it MUST be signed and dated. 2. 2 ⁴⁰ AUTHORIZED OFFICIAL SIGNATURE (<i>if applicable</i>) I have read the contents of this application. My signature legally and financially binds this supplier to t regulations, and program instructions of the Medicare program. By my signature, I certify that the infocontained herein is true, correct, and complete and I authorize the MAC to verify this information. If I aware that any information in this application is not true, correct, coromplete, I agree to notify the M this fact in accordance with the time frames established in 42 C.F.R. section 424.516. If you are adding or removing an authorized official, check the applicable box, furnish the effective date complete the appropriate fields in this section. Add Remove Effective Date (<i>mmiddlyyyy</i>): Authorized Official's Information and Signature Intel® official Signature (<i>First, Middle, Last Name, Jr., Sr., M.D., etc.</i>) Telephone Number Title® osition		nformation and Sig				
Authorized Official Signature (First, Middle, Last Name, Jr., Sr., M.D., etc.) Date Signed (mm/ddly) In order to process this application it MUST be signed and dated. 2. 2 ^{no} AUTHORIZED OFFICIAL SIGNATURE (<i>if applicable</i>) I have read the contents of this application. My signature legally and financially binds this supplier to regulations, and program instructions of the Medicare program. By my signature, I certify that the inficontained herein is true, correct, and complete and I authorize the MAC to verify this information. If I aware that any information in this application is not true, correct, cromplete, I agree to notify the N this fact in accordance with the time frames established in 42 C.F.R. section 424.516. If you are adding or removing an authorized official, check the applicable box, furnish the effective date complete the appropriate fields in this section. Add Remove Effective Date (mm/ddly)yyy): Authorized Official's Information and Signature Ir. Sr., M.D., etc. Telephone Number TitlePosition Authorized Official Signature (First, Middle, Last Name, Jr., Sr., M.D., etc.) Date Signed (mm/ddly)	Authorized Official Signature (First, Middle, Last Name, Jr., Sc., M.D., etc.) Date Signed (mm/ddly) In order to process this application it MUST be signed and dated. 2. 2 ^{no} AUTHORIZED OFFICIAL SIGNATURE (<i>if applicable</i>) I have read the contents of this application. My signature legally and financially binds this supplier to regulations, and program instructions of the Medicare program. By my signature, I certify that the infocontained herein is true, correct, and complete and I authorize the MAC to verify this information. If I aware that any information in this application is not true, correct, cromplete, I agree to notify the N this fact in accordance with the time frames established in 42 C.F.R. section 424.516. If you are adding or removing an authorized official, check the applicable box, furnish the effective date complete the appropriate fields in this section. Add Remove Effective Date (mm/dd/yyyy):	Authorized Official Signature (First, Middle, Last Name, Jr., Sc., M.D., etc.) Date Signed (mm/ddly) In order to process this application it MUST be signed and dated. 2. 2 ^{no} AUTHORIZED OFFICIAL SIGNATURE (<i>if applicable</i>) I have read the contents of this application. My signature legally and financially binds this supplier to regulations, and program instructions of the Medicare program. By my signature, I certify that the infocontained herein is true, correct, and complete and I authorize the MAC to verify this information. If I aware that any information in this application is not true, correct, cromplete, I agree to notify the N this fact in accordance with the time frames established in 42 C.F.R. section 424.516. If you are adding or removing an authorized official, check the applicable box, furnish the effective date complete the appropriate fields in this section. Add Remove Effective Date (mm/dd/yyyy):	First Name		Middle Initial	Last Name		Jr., Sr., M.D., et
			Telephone Number	Title/Position				
2. 2 ¹⁰⁰ AUTHORIZED OFFICIAL SIGNATURE (<i>if applicable</i>) 1 have read the contents of this application. My signature legally and financially binds this supplier to regulations, and program instructions of the Medicare program. By my signature, I certify that the inficontained herein is true, correct, and complete and I authorize the MAC to verify this information. If I aware that any information in this application is not true, correct, or complete, I agree to notify the N this fact in accordance with the time frames established in 42 C.F.R. section 424.516. If you are adding or removing an authorized official, check the applicable box, furnish the effective do complete the appropriate fields in this section. Add Remove Effective Date (<i>mmlddlygygy</i>):	2. 2 ¹⁰⁰ AUTHORIZED OFFICIAL SIGNATURE (<i>if applicable</i>) 1 have read the contents of this application. My signature legally and financially binds this supplier to 1 regulations, and program instructions of the Medicare program. By my signature, I certify that the info contained herein is true, correct, and complete and I authorize the MAC to verify this information. If I aware that any information in this application is not true, correct, or complete, I agree to notify the N this fact in accordance with the time frames established in 42 C.F.R. section 424.516. If you are adding or removing an authorized official, check the applicable box, furnish the effective de complete the appropriate fields in this section. Authorized Official's Information and Signature First Name Telephone Number TitlePosition Authorized Official Signature (<i>First, Middle, Last Name, Jr., Sr, M.D., etc.</i>) Date Signed (<i>mmiddly</i>)	2. 2 ¹⁰⁰ AUTHORIZED OFFICIAL SIGNATURE (<i>if applicable</i>) 1 have read the contents of this application. My signature legally and financially binds this supplier to 1 regulations, and program instructions of the Medicare program. By my signature, I certify that the info contained herein is true, correct, and complete and I authorize the MAC to verify this information. If I aware that any information in this application is not true, correct, or complete, I agree to notify the N this fact in accordance with the time frames established in 42 C.F.R. section 424.516. If you are adding or removing an authorized official, check the applicable box, furnish the effective de complete the appropriate fields in this section. Authorized Official's Information and Signature First Name Telephone Number TitlePosition Authorized Official Signature (<i>First, Middle, Last Name, Jr., Sr, M.D., etc.</i>) Date Signed (<i>mmiddly</i>)	Authorized Official Signatu	re (First, Middle, Last N	ame, Jr., Sr., M.D.	, etc.)	Date S	igned (<i>mm/dd/</i> yy
2. 2 ¹⁰⁰ AUTHORIZED OFFICIAL SIGNATURE (<i>if applicable</i>) 1 have read the contents of this application. My signature legally and financially binds this supplier to regulations, and program instructions of the Medicare program. By my signature, I certify that the inficontained herein is true, correct, and complete and I authorize the MAC to verify this information. If I aware that any information in this application is not true, correct, or complete, I agree to notify the N this fact in accordance with the time frames established in 42 C.F.R. section 424.516. If you are adding or removing an authorized official, check the applicable box, furnish the effective do complete the appropriate fields in this section. Add Remove Effective Date (<i>mmlddlygygy</i>):	2. 2 ¹⁰⁰ AUTHORIZED OFFICIAL SIGNATURE (<i>if applicable</i>) 1 have read the contents of this application. My signature legally and financially binds this supplier to 1 regulations, and program instructions of the Medicare program. By my signature, I certify that the info contained herein is true, correct, and complete and I authorize the MAC to verify this information. If I aware that any information in this application is not true, correct, or complete, I agree to notify the N this fact in accordance with the time frames established in 42 C.F.R. section 424.516. If you are adding or removing an authorized official, check the applicable box, furnish the effective de complete the appropriate fields in this section. Add Remove Effective Date (mm/dd/yyyy):	2. 2 ¹⁰⁰ AUTHORIZED OFFICIAL SIGNATURE (<i>if applicable</i>) 1 have read the contents of this application. My signature legally and financially binds this supplier to 1 regulations, and program instructions of the Medicare program. By my signature, I certify that the info contained herein is true, correct, and complete and I authorize the MAC to verify this information. If I aware that any information in this application is not true, correct, or complete, I agree to notify the N this fact in accordance with the time frames established in 42 C.F.R. section 424.516. If you are adding or removing an authorized official, check the applicable box, furnish the effective de complete the appropriate fields in this section. Add Remove Effective Date (mm/dd/yyyy):		In order to proces	this applicati	ion it MUCT he sig	hoteb bac hos	
First Name Middle Initial Last Name Ir., Sr., M.D., et Telephone Number TitleProsition Authorized Official Signature (First, Middle, Last Name, Jr., Sr., M.D., etc.) Date Signed (mm/ddly)	First Name Middle Initial Last Name Ir., Sr., M.D., et Telephone Number TitleProsition Authorized Official Signature (First, Middle, Last Name, Jr., Sr., M.D., etc.) Date Signed (mm/ddly)	First Name Middle Initial Last Name Ir., Sr., M.D., et Telephone Number TitleProsition Authorized Official Signature (First, Middle, Last Name, Jr., Sr., M.D., etc.) Date Signed (mm/ddly)	I have read the conten regulations, and progr contained herein is tru aware that any inform this fact in accordance If you are adding or re	ts of this application am instructions of e, correct, and con ation in this applic with the time fran moving an author	on. My signatu the Medicare nplete and I an ation is not tr nes establishe ized official, cl	ire legally and fina program. By my si uthorize the MAC ue, correct, or com d in 42 C.F.R. section	gnature, I certify to verify this inf pplete, I agree to on 424.516.	y that the info ormation. If I o notify the N
Telephone Number TitlePosition Authorized Official Signature (First, Middle, Last Name, Jr., Sr., M.D., etc.) Date Signed (mm/ddly)	Telephone Number TitlePosition Authorized Official Signature (First, Middle, Last Name, Jr., Sr., M.D., etc.) Date Signed (mm/dd/yy	Telephone Number TitlePosition Authorized Official Signature (First, Middle, Last Name, Jr., Sr., M.D., etc.) Date Signed (mm/dd/yy	I have read the conten regulations, and progr contained herein is tru aware that any inform this fact in accordance If you are adding or re complete the appropri- Add Remove	ts of this applicati am instructions of e, correct, and com ation in this applic with the time frar moving an author ate fields in this se Effective Dar	on. My signatu the Medicare nplete and I a ation is not tr nes establishe ized official, c ction. te (mm/dd/yyy	re legally and fina program. By my si uthorize the MAC ue, correct, or com d in 42 C.F.R. section heck the applicable	gnature, I certify to verify this inf pplete, I agree to on 424.516.	y that the info ormation. If I o notify the M
Authorized Official Signature (First, Middle, Last Name, Jr., Sr., M.D., etc.) Date Signed (mm/dd/y	Authorized Official Signature (First, Middle, Last Name, Jr., Sr., M.D., etc.) Date Signed (mm/dd/yg	Authorized Official Signature (First, Middle, Last Name, Jr., Sr., M.D., etc.) Date Signed (mm/dd/yg	I have read the conten regulations, and progr. contained herein is tru aware that any inform this fact in accordance if you are adding or re complete the appropri- dimensional data and the Add Remove Authorized Official's In	ts of this applicati am instructions of e, correct, and com ation in this applic with the time frar moving an author ate fields in this se Effective Dar	on. My signatu the Medicare nplete and I a ation is not tr nes establishe ized official, ci ction. te (<i>mm/dd/yyy</i> nature	re legally and fina program. By my si uthorize the MAC ue, correct, or con d in 42 C.F.R. section heck the applicable y):	gnature, I certify to verify this inf pplete, I agree to on 424.516.	y that the info ormation. If I o notify the N ne effective da
			I have read the conten regulations, and progr contained herein is tru aware that any inform this fact in accordance if you are adding or re complete the appropri Add Remove Authorizad Official's In First Name	ts of this applicati am instructions of e, correct, and con ation in this applic with the time frar moving an author ate fields in this se Effective Day formation and Sig	on. My signatu the Medicare nplete and I a ation is not tr nes establishe ized official, ci ction. te (<i>mm/dd/yyy</i> nature	re legally and fina program. By my si uthorize the MAC ue, correct, or con d in 42 C.F.R. section heck the applicable y):	gnature, I certify to verify this inf pplete, I agree to on 424.516.	y that the info ormation. If I o notify the N ne effective da
In order to process this application it MUST be signed and dated.	In order to process this application it MUST be signed and dated.	In order to process this application it MUST be signed and dated.	I have read the conten regulations, and progr contained herein is tru aware that any inform this fact in accordance if you are adding or re complete the appropri Add Remove Authorizad Official's In First Name	ts of this applicati am instructions of e, correct, and con ation in this applic with the time frar moving an author ate fields in this se Effective Day formation and Sig	on. My signatu the Medicare nplete and I a ation is not tr nes establishe ized official, ci ction. te (<i>mm/dd/yyy</i> nature	re legally and fina program. By my si uthorize the MAC ue, correct, or con d in 42 C.F.R. section heck the applicable y):	gnature, I certify to verify this inf pplete, I agree to on 424.516.	y that the info ormation. If I o notify the N a effective da
			I have read the conten regulations, and progr contained herein is tru aware that any inform this fact in accordance If you are adding or re complete the appropri- and and Remove Authorized Official's In First Name Telephone Number	ts of this applicati am instructions of e, correct, and con ation in this applic with the time frar moving an author are fields in this se Effective Da formation and Sig	n. My signatt the Medicare nplete and I a ation is not tr nes establishe ized official, cl ction. te (<i>mmlddlyyy</i>) mature Middle Initial	ure legally and fina program. By my Sc uthorize the MAC ue, correct, or con d in 42 C.F.R. sectit heck the applicabl y):	gnature, I certif; to verif; this inf plete, I agree tr on 424.516. e box, furnish th	y that the info ormation. If I o notify the M ie effective da
			I have read the conten regulations, and progr contained herein is tru aware that any inform this fact in accordance of you are adding or re- complete the appropri- and repropri- Add Remove Authorized Official's In First Name Telephone Number Authorized Official Signatu	ts of this applicati am instructions of e, correct, and con ation in this applic with the time fran moving an author ate fields in this se Effective Da's Effective Da's InterPosition re (Finst, Middle, Last A	n. My signati the Medicare nplete and I ai tion is not tr nes established ized official, ci ction. the (mm/dd/yyy) inature Middle Initial	re legally and fina program. By my si thorize the MAC ue, correct, or com di n4 2 C.F.R. secti heck the applicabl ///	gnature, I certif; to verify this inf plete, I agree t on 424.516. e box, furnish th Date 5	y that the info ormation. If I o notify the M we effective da
			I have read the conten regulations, and progr contained herein is tru aware that any inform this fact in accordance of you are adding or re- complete the appropri- and repropri- Add Remove Authorized Official's In First Name Telephone Number Authorized Official Signatu	ts of this applicati am instructions of e, correct, and con ation in this applic with the time fran moving an author ate fields in this se Effective Da's Effective Da's InterPosition re (Finst, Middle, Last A	n. My signati the Medicare nplete and I ai tion is not tr nes established ized official, ci ction. the (mm/dd/yyy) inature Middle Initial	re legally and fina program. By my si thorize the MAC ue, correct, or com di n4 2 C.F.R. secti heck the applicabl ///	gnature, I certif; to verify this inf plete, I agree t on 424.516. e box, furnish th Date 5	y that the info ormation. If I o notify the M we effective da <i>Ir., Sr., M.D., et</i>
			I have read the conten regulations, and progr contained herein is tru aware that any inform this fact in accordance of you are adding or re- complete the appropri- and repropri- Add Remove Authorized Official's In First Name Telephone Number Authorized Official Signatu	ts of this applicati am instructions of e, correct, and con ation in this applic with the time fran moving an author ate fields in this se Effective Da's Effective Da's InterPosition re (Finst, Middle, Last A	n. My signati the Medicare nplete and I ai tion is not tr nes established ized official, ci ction. the (mm/dd/yyy) inature Middle Initial	re legally and fina program. By my si thorize the MAC ue, correct, or com di n4 2 C.F.R. secti heck the applicabl ///	gnature, I certif; to verify this inf plete, I agree t on 424.516. e box, furnish th Date 5	y that the info ormation. If I o notify the M we effective da <i>Ir., Sr., M.D., et</i>
			I have read the conten regulations, and progr contained herein is tru aware that any inform this fact in accordance of you are adding or re- complete the appropri- and repropri- Add Remove Authorized Official's In First Name Telephone Number Authorized Official Signatu	ts of this applicati am instructions of e, correct, and con ation in this applic with the time fran moving an author ate fields in this se Effective Da's Effective Da's InterPosition re (Finst, Middle, Last A	n. My signati the Medicare nplete and I ai tion is not tr nes established ized official, ci ction. the (mm/dd/yyy) inature Middle Initial	re legally and fina program. By my si thorize the MAC ue, correct, or com di n4 2 C.F.R. secti heck the applicabl ///	gnature, I certif; to verify this inf plete, I agree t on 424.516. e box, furnish th Date 5	y that the info ormation. If I o notify the M we effective da
			I have read the conten regulations, and progr contained herein is tru aware that any inform this fact in accordance of you are adding or re- complete the appropri- and repropri- Add Remove Authorized Official's In First Name Telephone Number Authorized Official Signatu	ts of this applicati am instructions of e, correct, and con ation in this applic with the time fran moving an author ate fields in this se Effective Da's Effective Da's InterPosition re (Finst, Middle, Last A	n. My signati the Medicare nplete and I ai tion is not tr nes established ized official, ci ction. the (mm/dd/yyy) inature Middle Initial	re legally and fina program. By my si thorize the MAC ue, correct, or com di n4 2 C.F.R. secti heck the applicabl ///	gnature, I certif; to verify this inf plete, I agree t on 424.516. e box, furnish th Date 5	y that the info ormation. If I o notify the M we effective da



Section 15: Certification Statement

- C. Additional Requirements for Medicare Enrollment for Delegated Officials
 - Medicare requirements providers must meet and maintain in order to bill Medicare
 - By signing the form, the delegated official agrees to adhere to the requirements listed

SECTION 15: CERTIFICATION STATEMENT (Continued)

CMS-855B (Rev. 03/202

C. ADDITIONAL REQUIREMENTS FOR MEDICARE ENROLLMENT FOR DELEGATED OFFICIALS NOTE: Delegated Officials are optional.

- You are not required to have a delegated official. However, if no delegated official is assigned, the authorized official(s) will be the only person(s) who can make changes and/or updates to the supplier's status in the Medicare program.
- 2. The signature of a delegated official shall have the same force and effect as that of an authorized official, and shall legally and financially bind the supplier to the laws, regulations, and program instructions of the Medicare program. By his or her signature, the delegated official certifies that he or she has read the Certification Statement in section 15 and agrees to adhere to all of the stated requirements. A delegated official so certifies that he/she mests the definition of a delegated official softial so and/or updates to the supplier's enrollment information maintained by the Medicare program, a delegated official certifies that the information provided is true, correct, and complete.
- 3. Delegated officials being removed do not have to sign or date this application.
- Independent contractors are not considered "employed" by the supplier, and therefore cannot be delegated officials.
- The signature(s) of an authorized official in section 15B constitutes a legal delegation of authority to all delegated official(s) assigned in section 15D.
- 6. If there are more than two individuals, copy and complete this section for each individual.



Section 15: Certification Statement

D. Delegated Official Signature(s)

- Delegated official sign and date
- Must be original signature in ink
- Stamp signatures are not acceptable
- Copy and complete section for each new delegated official added
- Authorized official signature is also required for new delegated officials

1. 1 st DEI If you are	GATED OFFICIAL LEGATED OFFICIA e adding or remo e the appropriate	L SIGNATURE ving a delegat	ed official, che	eck the applicable box, furni	sh the effective dat	te, and
Add 🗆	Remove		te (mm/dd/yyy	y):		
-	d Official's Inform	nation and Sig				
Delegated	Official First Name		Middle Initial	Last Name	Jr., Sr., M.D.,	etc.
Delegated	Official Signature (Fin	rst, Middle, Last Na	ame, Jr., Sr., M.D.,	etc.)	Date Signed (mm	/dd/yyyy)
Check	here If Delegated (Official is a W-2	Employee	Telephone Number		
Authorized	d Official's Signature J	Assigning this Dele	egation (First, Mid	dle, Last Name, Jr., Sr., M.D., etc.)	Date Signed (mm	/dd/yyyy)
	In (order to proces	s this applicat	ion it MUST be signed and	dated	
□ Add Delegate	Remove		ite (<i>mmiddiyy</i> y nature	y):		
	Official First Name		Middle Initial	Last Name	Jr., Sr., M.D.,	etc.
Delegated	Official Signature (Fin	rst, Middle, Last Na	ame, Jr., Sr., M.D.,	etc.)	Date Signed (mm	/dd/yyyy)
				etc.) Telephone Number	Date Signed (mm	(ddlyyyy)
Check	here If Delegated (Official is a W-2	Employee		Date Signed (mm	
Check	here If Delegated (d Official's Signature)	Official is a W-2 Assigning this Dele	Employee egation (First, Mid	Telephone Number	Date Signed (mm	
Check	here If Delegated (d Official's Signature)	Official is a W-2 Assigning this Dele	Employee egation (First, Mid	Telephone Number dle, Last Name, Jr., Sr., M.D., etc.)	Date Signed (mm	
Check	here If Delegated (d Official's Signature)	Official is a W-2 Assigning this Dele	Employee egation (First, Mid	Telephone Number dle, Last Name, Jr., Sr., M.D., etc.)	Date Signed (mm	
Check	here If Delegated (d Official's Signature)	Official is a W-2 Assigning this Dele	Employee egation (First, Mid	Telephone Number dle, Last Name, Jr., Sr., M.D., etc.)	Date Signed (mm	
Check	here If Delegated (d Official's Signature)	Official is a W-2 Assigning this Dele	Employee egation (First, Mid	Telephone Number dle, Last Name, Jr., Sr., M.D., etc.)	Date Signed (mm	
Check	here If Delegated (d Official's Signature)	Official is a W-2 Assigning this Dele	Employee egation (First, Mid	Telephone Number dle, Last Name, Jr., Sr., M.D., etc.)	Date Signed (mm	
Check	here If Delegated (d Official's Signature)	Official is a W-2 Assigning this Dele	Employee egation (First, Mid	Telephone Number dle, Last Name, Jr., Sr., M.D., etc.)	Date Signed (mm	
According valid OMB information gather the time es	here if Delegated (d Official's Signature <i>i</i> In (to the Paperwork Red control number. The n collection is estimat	Difficial is a W-2 assigning this Dele order to process order to process aution Act of 1999 railid OMB control and to 0.5 to 3 hou mplete and review ns for improving 1	Employee gation (First, Mid as this applicat 5, no persons are unmber for this in rs per reponse, in rs per reponse, in	Telephone Number dle, Last Name, Jr., Sr., M.D., etc.)	Date Signed (mm dated.	/ddiyyyy/





Attachment 1: Ambulance Service Suppliers

- A. Ambulance Suppler Transport Type
- B. Geographic Area
 - 1. Initial Reporting and/or Additions
 - 2. Deletions

ATTACHMENT 1: AMBULANCE SERVICE SUPPLIERS

All ambulance service suppliers enrolling in the Medicare program must complete this attachment.

A. AMBULANCE SUPPLIER TRANSPORT TYPE

This section is to be completed to indicate which ambulance service(s) you intend to provide. If you are reporting a change to your ambulance supplier transport type, check the box below. This will replace any ambulance supplier transport type currently on file. Change Effective Date (mmidd/pyyp):

Are you enrolling as a:

Non-Emergency Ambulance

Both a Non-Emergency Ambulance and an Emergency Ambulance.

B. GEOGRAPHIC AREA

This section is to be completed with information about the geographic area in which this company provides ambulance services.

If you are changing, adding, or removing information, check the applicable box, furnish the effective date, and complete the appropriate fields in this section.

Change Add Remove Effective Date (mm/dd/yyyy):

Provide the city/town, and/or county, state/territory, and ZIP code for all locations where this ambulance company renders services.

NOTE: If the ambulance company has vehicles garaged within a different Medicare contractor's jurisdiction, a separate CMS-855B enrollment application must be submitted to that Medicare Administrative Contractor (MAC).

1. Initial Reporting and/or Additions

If services are provided in selected cities/towns, and/or counties, provide the locations below. List ZIP codes only if they are not within the entire city/town.

CITY/TOWN	COUNTY	STATE/ TERRITORY	ZIP CODE

2. Deletions

If services are no longer provided in selected cities/towns, and/or counties, provide the locations below. List ZIP codes only if they are not within the entire city/town.

CITY/TOWN	COUNTY	STATE/ TERRITORY	ZIP CODE

CMS-855B (Rev. 03/2021)



NGS

Attachment 1: Ambulance Service Suppliers

C. State License Information

and complete the appropriate field		mation, check the applicable b ion.	in, ranner the effective dute,
□ Change □ Add □ Remo		fective Date (mm/dd/yyyy):	
Crew members must complete con laws. Evidence of re-certification n	ntinuing educa nust be retain	ation requirements in accordanced with the employer in case	nce with state and local licensi it is required by the MAC.
Is this ambulance company license	ed in the state	e where services are rendered	and billed for?O Yes ON
If NO, explain why:			
If YES, provide the license information services and billing Medicare. Atta			rvice supplier will be rendering
License Number	Issuin	ng State (if applicable)	Issuing City/Town (if applicable)
Effective Date (mm/dd/yyyy)		Expiration Date (mm/dd/yyyy)	

ATTACHMENT 1: AMBULANCE SERVICE SUPPLIERS (Continued





Attachment 1: Ambulance Service Suppliers

D. Vehicle Information

ATTACHMENT 1: AMBULANCE SERVICE SUPPLIERS (Continued)

D. VEHICLE INFORMATION

Complete this section with information about the vehicles used by this ambulance company and the services they provide. If there is more than one vehicle, copy and complete this section as needed. Attach a copy of each vehicle registration.

To qualify as an air ambulance supplier, it is required that the air ambulance supplier has proof that the enrolling ambulance company, or the company leasing the air ambulance vehicle to the enrolling ambulance company, possesses a valid charter flight license (FAA 135 Certificate) for the aircraft being used as an air ambulance. If the enrolling ambulance company owns the aircraft, the owner's name on the FAA 135 Certificate must be the same as the enrolling ambulance company's name (or the ambulance company owner as reported in sections 5 or 6) in this application. If the enrolling ambulance company leases the aircraft from another company, a copy of the lease agreement must accompany this enrollment application.

If you are changing, adding, or removing information, check the applicable box, furnish the effective date, and complete the appropriate fields in this section.

Year (yyyy'

Change Add Remove Effective Date (mm/dd/yyyy)

Type (automobile, aircraft, boat, etc.)		Vehicle Identification Number
Make (e.g., Ford)	Model (e.g	., 350T)

Does this vehicle provide:

Advanced life support (Level 1) O YES	O NO
Advanced life support (Level 2) O YES	O NO
Basic life support O YES	O NO
Emergency runs O YES	O NO
Non-emergency runs O YES	O NO
Specialty care transport O YES	O NO
Land ambulanceO YES	O NO
Air ambulance–fixed wing O YES	O NO
Air ambulance–rotary wing O YES	O NO
Marine ambulance O YES	O NO

CMS-855B (Rev. 03/2021





IDTF Performance Standards

ATTACHMENT 2: INDEPENDENT DIAGNOSTIC TESTING FACILITIES (IDTFS)

INDEPENDENT DIAGNOSTIC TESTING FACILITY (IDTF) PERFORMANCE STANDARDS

Below is a list of the performance standards that an IDTF must meet in order to obtain or maintain their Medicare billing privileges. These standards, in their entirety, can be found in 42 C.F.R section 410.33(g).

- Operate its business in compliance with all applicable Federal and State licensure and regulatory requirements for the health and safety of patients.
- Provides complete and accurate information on its enrollment application. Changes in ownership, changes of location, changes in general supervision, and adverse legal actions must be reported to the Medicare Administrative Contractor (MAC) on the Medicare enrollment application within 30 calendar days of the change. All other changes to the enrollment application must be reported within 90 calendar days.
- Maintain a physical facility on an appropriate site. For the purposes of this standard, a post office box, commercial mail box, hotel or motel is not considered an appropriate site.
- a. The physical facility, including mobile units, must contain space for equipment appropriate to the services designated on the enrollment application, facilities for hand washing, adequate patient privacy accommodations, and the storage of both business records and current medical records within the office setting of the IDTF, or IDTF home office, not within the actual mobile unit.
- b. IDTF suppliers that provide services remotely and do not see beneficiaries at their practice location are exempt from providing hand washing and adequate patient privacy accommodations.
- 4. Have all applicable diagnostic testing equipment available at the physical site excluding portable diagnostic testing equipment. A catalog of portable diagnostic equipment, including diagnostic testing equipment serial numbers, must be maintained at the physical site. In addition, portable diagnostic testing equipment must be available for inspection within two business days of a CMS inspection request. The IDTF must maintain a current inventory of the diagnostic testing equipment, including serial and registration numbers, provide this information to the MAC upon request, and notify the MAC of any changes in equipment with 90 days.
- 5. Maintain a primary business phone under the name of the designated business. The primary business phone must be located at the designated site of the business, or within the home office of the mobile IDTF units. The telephone number or toll free numbers must be available in a local directory and through directory assistance.
- 6. Have a comprehensive liability insurance policy of at least \$300,000 per location that covers both the place of business and all customers and employees of the IDTF. The policy must be carried by a non-relative owned company. Failure to maintain required insurance at all times will result in revocation of the IDTF's billing privileges retroactive to the date the insurance lapsed. IDTF suppliers are responsible for providing the contact information for the issuing insurance agent and the underwriter. In addition, the IDTF must:
- a. Ensure that the insurance policy must remain in force at all times and provide coverage of at least \$300,000 per incident; and
- b. Notify the CMS designated contractor in writing of any policy changes or cancellations.
- Agree not to directly solicit patients, which include, but is not limited to, a prohibition on telephone, computer, or in-person contacts. The IDTF must accept only those patients referred for diagnostic testing by an attending physician, who is furnishing a consultation or treating a beneficiary for a specific medical problem and who uses the results in the management of the beneficiary's specific medical problem. Non-physician practitioners may order tests as set forth in section 410.32(a)(3).
- Answer, document, and maintain documentation of a beneficiary's written clinical complaint at the physical site of the IDTF (for mobile IDTFs, this documentation would be stored at their home office.) This includes, but is not limited to, the following:
- a. The name, address, telephone number, and Medicare beneficiary identifier of the beneficiary.
 b. The date the complaint was received; the name of the person receiving the complaint; and a summary of actions taken to resolve the complaint.
- c. If an investigation was not conducted, the name of the person making the decision and the reason for the decision.

CMS-855B (Rev. 03/2021





- Performance Standards
- Instructions
- Diagnostic Radiology

ATTACHMENT 2: INDEPENDENT DIAGNOSTIC TESTING FACILITIES (IDTFS) (Continued)

- 9. Openly post these standards for review by patients and the public.
- Disclose to the government any person having ownership, financial, or control interest or any other legal interest in the supplier at the time of enrollment or within 30 days of a change.
- Have its testing equipment calibrated and maintained per equipment instructions and in compliance with applicable manufacturers suggested maintenance and calibration standards.
- Have technical staff on duty with the appropriate credentials to perform tests. The IDTF must be able to produce the applicable federal or state licenses or certifications of the individuals performing these services.
- Have proper medical record storage and be able to retrieve medical records upon request from CMS or the MAC within 2 business days.
- 14. Permit CMS, including its agents, or its MACS, to conduct unannounced, on-site inspections to confirm the IDTF's compliance with these standards. The IDTF must be accessible during regular business hours to CMS and beneficiaries and must maintain a visible sign posting the normal business hours of the IDTF.
- With the exception of hospital-based and mobile IDTFs, a fixed base IDTF does not include the following:
- a. Sharing a practice location with another Medicare-enrolled individual or organization.
- b. Leasing or subleasing its operations or its practice location to another Medicare enrolled individual or organization.
- c. Sharing diagnostic testing equipment using in the initial diagnostic test with another Medicare enrolled individual or organization.
- Enrolls in Medicare for any diagnostic testing services that it furnishes to a Medicare beneficiary, regardless of whether the service is furnished in a mobile or fixed base location.
- Bills for all mobile diagnostic services that are furnished to a Medicare beneficiary, unless the mobile diagnostic service is part of a service provided under arrangement as described in section 1861(w)(1) of the Act.

INSTRUCTIONS

If you perform diagnostic tests, other than clinical laboratory or pathology tests, and are required to enroll as an IDTF, you must complete this attachment. CMS requires the information in this attachment to determine whether the enrolling supplier meets all IDTF standards including, but not limited to, those listed above on this application. Not all suppliers that perform diagnostic tests are required to enroll as an IDTF.

If the IDTF is deleting an Interpreting Physician, a Technician who performs tests, or a Supervising Physician with this IDTF, complete section F of this attachment (below). Mail this attachment with original signatures to your designated MAC (NOTE: Supervising Physicians must sign section F). The MAC that services your State is responsible for processing your enrollment application information. To locate the mailing address for your designated MAC, go to <u>www.cms.gov/MedicareProviderSupErroll</u>.

DIAGNOSTIC RADIOLOGY

Many diagnostic tests are radiological procedures that require the professional services of a radiologist. A radiologist's practice is generally different from those of other physicians because radiologists usually do not bill E&M codes or treat a patient's medical condition on an ongoing basis. A radiologist or group practice of radiologists is not necessarily required to enroll as an IDTF. If enrolling as a diagnostic radiology group practice or clinic and billing for the technical component of diagnostic radiological tests without enrolling as an IDTF. (if the entity is a free standing diagnostic facility), it should contact the carrier to determine that it does not need to enroll as an IDTF.

A mobile IDTF that provides X-ray services is not classified as a portable X-ray supplier. Regulations governing IDTFs can be found at 42 C.F.R. 410.33.

CMS-855B (Rev. 03/2021)



NGSM

- A. Standards Qualifications
- B. CPT-4 and HCPCS Codes
 - CPT-4 or HCPCS
 - Modifier
 - Equipment
 - Model Number

ATTACHMENT 2: INDEPENDENT DIAGNOSTIC TESTING FACILITIES (IDTFS) (Continued)

CPT-4 AND HCPCS CODES

Report all CPT-4 and HCPCS codes for which this IDTF will bill Medicare. Include the following:

- Provide the CPT-4 or HCPCS codes for which this IDTF intends to bill Medicare,
- · The name and type of equipment used to perform the reported procedure, and
- The model number of the reported equipment.

The IDTF should report all Current Procedural Terminology, Version 4 (CPT-4) codes, Healthcare Common Procedural Coding System codes (HCPCS), and types of equipment (including the model number), for which it will perform tests, supervise, interpret, and/or bill. All codes reported must be for diagnostic tests that an IDTF is allowed to perform. Diagnostic tests that are clearly surgical in nature, which must be performed in a hospital or ambulatory surgical center, should not be reported.

Consistent with IDTF supplier standard 6 on page 37 of this application, all IDTFs enrolling in Medicare must have a comprehensive liability insurance policy of at least \$300,000 per location that covers both the place of business and all customers and employees of the IDTF. The policy must be carried by a non-relative owned company. Failure to maintain the required insurance at all times will result in revocation of the Medicare supplier billing number, retroactive to the date the insurance lapsed. Malpractice insurance policies do not demonstrate compliance with this requirement.

All IDTFs must submit a complete copy of the aforementioned liability insurance policy with this application.

A. STANDARDS QUALIFICATIONS

Provide the date this Independent Diagnostic Testing Facility met all current CMS standards (mm/dd/yyyy)

B. CPT-4 AND HCPCS CODES

CMS-855B (Rev. 03/2021)

If you are changing, adding, or removing information, check the applicable box, furnish the effective date, and complete the appropriate fields in this section.

Change Add Remove Effective Date (mm/dd/yyyy):

All codes and modifiers (if applicable) reported here must be for diagnostic tests that an IDTF is allowed to perform. Diagnostic tests that are clearly surgical in nature, which must be performed in a hospital or ambulatory surgical center, should not be reported. Clinical laboratory and pathology codes should not be reported. This page may be copied for additional codes or equipment.

	CPT-4 OR HCPCS CODE	MODIFIER (if applicable)	EQUIPMENT	MODEL NUMBER
1.				
2.				
3.				
4.				
5.				
6.				
7.				
8.				
9.				
10.				
11.				
12.				
13.				



NGSM

C. Interpreting Physician Information

ATTACHMENT 2: INDEPENDENT DIAGNOSTIC TESTING FACILITIES (IDTFS) (Continued)

C. INTERPRETING PHYSICIAN INFORMATION

Check here if this section does not apply because the interpreting physician is enrolled in Medicare as an individual and will bill separately from the IDTF.

When a mobile unit of the IDTF performs a technical component of a diagnostic test and the interpretive physician is the same physician who ordered the test, the IDTF cannot bill for the interpretation. Therefore, these interpreting physicians should not be reported since the interpretive physician must submit his/her own claims for these tests.

All physicians whose interpretations will be billed by this IDTF with the technical component (TC) of the test (i.e., global billing) must be listed in this section. If there are more than two physicians, copy and complete this section as needed. All interpreting physicians must be currently enrolled in the Medicare program.

If you are billing for purchased interpretations, all requirements for purchased interpretations must be met.

1st Interpreting Physician Information

If you are changing, adding, or deleting information, check the applicable box, furnish the effective date, and complete the appropriate fields in this section.

Change	Add	Remov	e Effect	tive Date (mm/dd/yyyy):	
First Name			Middle Initial	Last Name	Jr., Sr.,M.D., etc.
Social Security				Date of Birth (mm/dd/yyyy) (Required)	
Medicare Ident	tification Numb	oer (if issued)		NPI	

2nd Interpreting Physician Information

If you are changing, adding, or deleting information, check the applicable box, furnish the effective date, and complete the appropriate fields in this section.

□ Change □ Add □ Remove Effective Date (mm/dd/yyyy):

First Name	Middle Initial	Last Name	Jr., Sr.,M.D., etc.
Social Security Number (SSN)		Date of Birth (mm/dd/yyyy) (Required)	
Medicare Identification Number (if issued)		NPI	

CMS-855B (Rev. 03/2021)



40



D. Personnel (Technicians) Who Perform Tests

Presonance (technicator information) If you are changing, adding, or removing information, check the applicable box, furnish the effective and complete the appropriate fields in this section. Change Add Remove Effective Date (mm/dd/yyyy):	D. PERSONNEL (TECHNICIANS) WH Complete this section with inform NOTE: If there are more than two 1 st Personnel (Technician) Informat	ation about all personnel (tech	non-physician personnel who perf	
Social Security Number (SSN) Date of Birth (nmiddlyyyyy) (Required) Is this technician state licensed or state certified? (see instructions for clarification)	If you are changing, adding, or rer and complete the appropriate field	noving informa ds in this sectio	n	rnish the effective
Is this technician state licensed or state certified? (see instructions for clarification)	First Name	Middle Initial	Last Name	Jr., Sr.,M.D., etc
License/Certification Number (if applicable) License/Certification Issue Date (mm/dd/yyyy) (if applicable) Is this technician certified by a national credentialing organization?	Social Security Number (SSN)		Date of Birth (mm/dd/yyyy) (Required)	
Is this technician certified by a national credentialing organization?	Is this technician state licensed or	state certified?	(see instructions for clarification).	O YES
Name of credentialing organization (if applicable) Type of Credentialis (if applicable) 2 rd Personnel (Technician) Information If you are changing, adding, or removing information, check the applicable box, furnish the effective and complete the appropriate fields in this section. Change Add Remove Effective Date (mm/dd/yyyy): First Name Middle Initial Last Name Jr. Sr.,M.D., etc Social Security Number (SSN) Date of Birth (mm/dd/yyyy) (Required) YES License/Certification Number (if applicable) License/Certification Issue Date (mm/dd/yyy) (if applicable) Is this technician certified by a national credentialing organization?	License/Certification Number (if applicable)	License/Certification Issue Date (mm/dd/j	yyyy) (if applicable)
2 nd Personnel (Technician) Information If you are changing, adding, or removing information, check the applicable box, furnish the effective and complete the appropriate fields in this section. Change Add Remove Effective Date (mm/dd/yyyy):	Is this technician certified by a nat	ional credentia	ling organization?	O YES
If you are changing, adding, or removing information, check the applicable box, furnish the effective and complete the appropriate fields in this section. Change Add Remove Effective Date (mm/dd/yyyy):	Name of credentialing organization (if app	olicable)	Type of Credentials (if applicable)	
License/Certification Number (if applicable) License/Certification Issue Date (mm/ddlygyg) (if applicable) Is this technician certified by a national credentialing organization?	If you are changing, adding, or rer and complete the appropriate field Change Add Remo	noving informa ds in this sectio ve Effe	n. ctive Date (mm/dd/yyyy):	
License/Certification Number (if applicable) License/Certification Issue Date (mm/ddlygyg) (if applicable) Is this technician certified by a national credentialing organization?	If you are changing, adding, or rer and complete the appropriate field Change Add Remo First Name	noving informa ds in this sectio ve Effe	n. t tive Date (<i>mm/dd/yyyy</i>):	
Is this technician certified by a national credentialing organization?O YES	If you are changing, adding, or rer and complete the appropriate fiel Change Add Remo First Name Social Security Number (SSN)	noving informa ds in this sectio ve Effe Middle Initial	n. tive Date (<i>mm/ddlyyyyy</i>): Last Name Date of Birth (<i>mmlddlyyyy</i>) (<i>Required</i>)	Jr., Sr.,M.D., etc
	If you are changing, adding, or rer and complete the appropriate field Change Add Remo First Name Social Security Number (SSN) Is this technician state licensed or	noving informa ds in this sectio ve Effe Middle Initial state certified?	n. ttive Date (mm/dd/yyyy): Last Name Date of Birth (mm/dd/yyyy) (Required) (see instructions for clarification).	Jr., Sr.,M.D., etc
Name of credentialing organization (<i>it applicable</i>) Type of credentials (<i>it applicable</i>)	If you are changing, adding, or rer and complete the appropriate field Change Add Remo First Name Social Security Number (SSN) Is this technician state licensed or	noving informa ds in this sectio ve Effe Middle Initial state certified?	n. ttive Date (mm/dd/yyyy): Last Name Date of Birth (mm/dd/yyyy) (Required) (see instructions for clarification).	Jr., Sr.,M.D., etc
	If you are changing, adding, or rer and complete the appropriate fiel change Add Remo First Name Social Security Number (SSN) Is this technician state licensed or License/Certification Number (if applicable Is this technician certified by a nat	noving informa ds in this sectio ve Effe Middle Initial state certified?	n. tive Date (mm/dd/yyyy): Last Name Date of Birth (mm/dd/yyyy) (Required) (see instructions for clarification). License/Certification Issue Date (mm/dd/) License/Certification Issue Date (mm/dd/) Ling organization?	Jr., Sr.,M.D., etc
	If you are changing, adding, or rer and complete the appropriate fiel change Add Remo First Name Social Security Number (SSN) Is this technician state licensed or License/Certification Number (if applicable Is this technician certified by a nat	noving informa ds in this sectio ve Effe Middle Initial state certified?	n. tive Date (mm/dd/yyyy): Last Name Date of Birth (mm/dd/yyyy) (Required) (see instructions for clarification). License/Certification Issue Date (mm/dd/) License/Certification Issue Date (mm/dd/) Ling organization?	Jr., Sr.,M.D., etc
	If you are changing, adding, or rer and complete the appropriate fiel change Add Remo First Name Social Security Number (SSN) Is this technician state licensed or License/Certification Number (if applicable Is this technician certified by a nat	noving informa ds in this sectio ve Effe Middle Initial state certified?	n. tive Date (mm/dd/yyyy): Last Name Date of Birth (mm/dd/yyyy) (Required) (see instructions for clarification). License/Certification Issue Date (mm/dd/) License/Certification Issue Date (mm/dd/) Ling organization?	Jr., Sr.,M.D., etc
	If you are changing, adding, or rer and complete the appropriate fiel change Add Remo First Name Social Security Number (SSN) Is this technician state licensed or License/Certification Number (if applicable Is this technician certified by a nat	noving informa ds in this sectio ve Effe Middle Initial state certified?	n. tive Date (mm/dd/yyyy): Last Name Date of Birth (mm/dd/yyyy) (Required) (see instructions for clarification). License/Certification Issue Date (mm/dd/) License/Certification Issue Date (mm/dd/) Ling organization?	Jr., Sr.,M.D., etc
	If you are changing, adding, or rer and complete the appropriate fiel change Add Remo First Name Social Security Number (SSN) Is this technician state licensed or License/Certification Number (if applicable Is this technician certified by a nat	noving informa ds in this sectio ve Effe Middle Initial state certified?	n. tive Date (mm/dd/yyyy): Last Name Date of Birth (mm/dd/yyyy) (Required) (see instructions for clarification). License/Certification Issue Date (mm/dd/) License/Certification Issue Date (mm/dd/) Ling organization?	Jr., Sr.,M.D., etc
	If you are changing, adding, or rer and complete the appropriate fiel change Add Remo First Name Social Security Number (SSN) Is this technician state licensed or License/Certification Number (if applicable Is this technician certified by a nat	noving informa ds in this sectio ve Effe Middle Initial state certified?	n. tive Date (mm/dd/yyyy): Last Name Date of Birth (mm/dd/yyyy) (Required) (see instructions for clarification). License/Certification Issue Date (mm/dd/) License/Certification Issue Date (mm/dd/) Ling organization?	Jr., Sr.,M.D., etc





- E. Supervising Physicians
 - Definitions of types of Supervision
 - Signature and Date
 - ✓ Must be original signature in ink
 - ✓ Stamp signatures are not acceptable
 - If add or remove, furnish effective date

ATTACHMENT 2: INDEPENDENT DIAGNOSTIC TESTING FACILITIES (IDTFS) (Continued)

E. SUPERVISING PHYSICIANS

CMS-855B (Rev. 03/2021

Complete this section with identifying information about the physician(s) who supervise the operation of the IDTF and who provides the personal, direct, or general supervision per 42 C.F.R. 410.32(b)(3). The supervising physician must also attest to his/her supervising responsibilities for the enrolling IDTF.

Information concerning the type of supervision (personal, direct, or general) required for performance of specific IDTF tests can be obtained from your MAC. All IDTFs must report at least one supervisory physician, and at least one supervising physician must perform the supervision requirements stated in 42 C.F.R. 410.32(b) (3). All supervisory physician(s) must be currently enrolled in Medicare. Under 42 CFR section 410.33(b)(1), each supervising physician must be toroviding general supervision at no more than three IDTF sites. This applies to both fixed sites and mobile units where three concurrent operations are capable of performing tests.

The type of supervision being performed by each physician who signs the attestation in this section of this application should be listed in this section.

NOTE: If there is more than one supervising physician, copy and complete this section for each. Definitions of the types of supervision are as follows:

- Personal Supervision means a physician must be in attendance in the room during the performance of the procedure.
- Direct Supervision means the physician must be present in the office suite and immediately available to
 provide assistance and direction throughout the performance of the procedure. It does not mean that the
 physician must be present in the room when the procedure is performed.
- General Supervision means the procedure is provided under the physician's overall direction and control, but the physician's presence is not required during the performance of the procedure. General supervision also includes the responsibility that the non-physician personnel who perform the tests are qualified and properly trained and that the equipment is operated properly, maintained, calibrated and that necessary supplies are available.

If you are changing, adding, or removing information, check the applicable box, furnish the effective date, and complete the appropriate fields in this section.

_ Change _ Add	_ Remove	Effective	Date (mm/dd/yyyy):	
First Name		Middle Initial	Last Name	Suffix (e.g., Jr., Sr.)
Social Security Number (Requi	red)	1	Date of Birth (mm/dd/yyyy) (Re	quired)
Medicare Identification Numb	er (if issued)		NPI	
Telephone Number	Fax Numb	er (if applicable)	E-mail Address (if applica	able)

N national government SERVICES



- E. Supervising Physicians
 - Type of Supervision Provided
 - Other Supervision Sites

ATTACHMENT 2: INDEPENDENT DIAGNOSTIC TESTING FACILITIES (IDTFS) (Continued)

TYPE OF SUPERVISION PROVIDED

Check the appropriate box below indicating the type of supervision provided by the physician reported above for the tests performed by the IDTF in accordance with 42 C.F.R. 410.32 (b)(3) (See instructions for definitions).

Personal Supervision Direct Supervision General Supervision

NOTE: Each supervising physician must be limited to providing general supervision to no more than three IDTF sites.

For each physician performing General Supervision, at least one of the three functions listed here must be checked. However, to meet the General Supervision requirement, in accordance with 42 C.F.R. 410.33(b), the enrolling IDTF must have at least one supervisory physician for each of the three functions. For example, two physicians may be responsible for function 1, a third physician may be responsible for function 2, and a fourth physician may be responsible for function 3. The function supervisory physicians must complete and sign the supervisory physician section of this application. Each physician should only check the function(s) he/she actually performs.

Assumes responsibility for the overall direction and control of the quality of testing performed.

Assumes responsibility for assuring that the non-physician personnel who actually perform the diagnostic procedures are properly trained and meet required qualifications.

Assumes responsibility for the proper maintenance and calibration of the equipment and supplies necessary to perform the diagnostic procedures.

OTHER SUPERVISION SITES

CMS-855B (Rev. 03/2021

Does this supervising physician provide supervision at any other IDTF?......O YES ONO If yes, list all other IDTFs for which this physician provides supervision. For more than five, copy this sheet.

	NAME OF FACILITY	ADDRESS	TAX IDENTIFICATION NUMBER	LEVEL OF SUPERVISION
1.				
2.				
3.				
4.				
5.				



NGSMU

48

- E. Supervising Physicians
 - Attestation Statement for Supervision Physicians
 - List HCPCS codes, will NOT be acting as supervisor
 - Signature and date

ATTACHMENT 2: INDEPENDENT DIAGNOSTIC TESTING FACILITIES (IDTFS) (Continued)

E. SUPERVISING PHYSICIANS (Continued)

ATTESTATION STATEMENT FOR SUPERVISING PHYSICIANS

CMS-855B (Rev. 03/202

All Supervising Physician(s) rendering supervisory services for this IDTF must sign and date this section. All signatures must be original.

- 1. I hereby acknowledge that I have agreed to provide (IDTF Name) with the Supervisory Physician services checked above for all CPT-4 and HCPCS codes and modifiers (if applicable) reported in this Attachment. (See number 2 below if all reported CPT-4 and HCPCS codes and modifiers (if applicable) do not apply). I also hereby certify that I have the required proficiency in the performance and interpretation of each type of diagnostic procedure, as reported by CPT-4 or HCPCS codes and modifiers (if applicable) in this Attachment (except for those CPT-4 or HCPCS codes and modifiers (if applicable) identified in number 2 below). I have read and understand the Penalties for Falsifying Information on this Enrollment Application, as stated in Section 14 of this application. I am aware that falsifying information may result in fines and/or imprisonment. If I undertake supervisory responsibility at any additional IDTFs, I understand that it is my responsibility to notify this IDTF at that time.
- I am not acting as a Supervising Physician for the following CPT-4 and/or HCPCS codes reported in this Attachment.

CPT-4 OR HCPCS CODE	MODIFIER (if applicable)	CPT-4 OR HCPCS CODE	MODIFIER (if applicable)
3. Signature of Supervising Physici	an (First, Middle, Last, Jr., Sr., M.D.,	. D.O., etc.)	Date (mm/dd/yyyy)

In order to process this application it MUST be signed and dated.





49

Attachment 3: OTP

- Instructions on reporting employees who are legally authorized to order and/or dispense controlled substances
- Adverse History and Ineligibility
 - Must not employ any individual who meets listed criteria

ATTACHMENT 3: OPIOID TREATMENT PROGRAM PERSONNEL

All Opioid Treatment Programs enrolling in the Medicare program must complete this attachment.

Information for Individuals Legally Authorized to Order and/or Dispense Controlled Substances at OTF Facility

The OTP must include the following information for all employees, whether W-2 or not, and contracted staff, who are legally authorized to order and/or dispense controlled substances, whether or not the individual is currently ordering and/or dispensing at the OTP facility.

Ordering personnel

- First, Last Name, Middle Initial (if applicable)
- Date of Birth
- Social Security Number (SSN)
- Practitioner Type
 Active and Valid NPI
- Active and valid NPI
 License Number

Dispensing personnel

- First, Last Name, Middle Initial (if applicable)
- Date of Birth
- Social Security Number (SSN)
- Practitioner Type
- Active and Valid NPI

CMS-855B (Rev. 03/2021

License Number

Adverse History and Ineligibility

Under the OTP Standards in 42 C.F.R § 424.67, an OTP provider must not employ, as a W2 employee or not, or contract with anyone who meets any of the ineligibility criteria outlined below, whether or not the individual is currently ordering or dispensing at the OTP facility.

- Currently is revoked from Medicare under § 424.535 or any other applicable section in Title 42, and under an active reenrollment bar.
- Currently is on the preclusion list pursuant to 42 C.F.R. § 422.222 or § 423.120(c)(6).
- Currently is excluded by the Department of Health and Human Services (DHHS) Office of Inspector General (OIG).
- Has a prior action, including but not limited to a reprimand, fine, or restriction, by a state oversight board for professional misconduct issues relating to patient harm.



NGSMU

Attachment 3: OTP

A. Ordering Personnel Identification

Social Security Number (SN) Date of Birth (mmiddlyyyy) NPI License Number Practitioner Type	Note: Conv :		NEL IDENTIFIC		ree OTP ORDERING personnel ner	ed to be reported
personnel, check the applicable box, furnish the effective date, and complete the appropriate fields in this cection. First Name of OTP Ordering Personnel Middle Initial Last Name of OTP Ordering Personnel Social Security Number (SSN) Date of Birth (mmiddlywyy) IPP License Number Practitioner Type If you are changing information about currently reported OTP ordering personnel or adding or removing personnel, check the applicable box, furnish the effective date, and complete the appropriate fields in this section. Implement of OTP Ordering Personnel Middle Initial Last Name of OTP Ordering Personnel Social Security Number (SSN) Date of Birth (mmiddlyyyy):						
First Name of OTP Ordering Personnel Middle Initial Last Name of OTP Ordering Personnel Suffix (e.g., Jr., Sr., M.D. Social Security Number (SSN) Date of Birth (mm/dd/yww) Date of Birth (mm/dd/yww) NPI License Number Practitioner Type It can be of DTP Ordering Personnel or adding or removing personnel, check the applicable box, furnish the effective date, and complete the appropriate fields in this section. Change Add Remove Effective Date (mm/dd/lygyg): First Name of OTP Ordering Personnel Middle Initial Last Name of OTP Ordering Personnel Suffix (e.g., Jr., Sr., M.D. Social Security Number (SSN) Date of Birth (mm/dd/lygyg):	personnel, c					
Social Security Number (SSN) Date of Birth (mm/ddlywy) NPI License Number Practitioner Type If you are changing information about currently reported OTP ordering personnel or adding or removing personnel, check the applicable box, furnish the effective date, and complete the appropriate fields in this section. Change Add Remove Effective Date (mm/ddlyyyy):	Change	Add	Remove	Effective	Date (mm/dd/yyyy):	
NPI License Number Practitioner Type If you are changing information about currently reported OTP ordering personnel or adding or removing personnel, check the applicable box, furnish the effective date, and complete the appropriate fields in this section. I Change Add Remove Effective Date (mm/dd/yyyy):	First Name of (OTP Ordering F	Personnel	Middle Initial	Last Name of OTP Ordering Personnel	Suffix (e.g., Jr., Sr., M.D.,
Practitioner Type If you are changing information about currently reported OTP ordering personnel or adding or removing personnel, check the applicable box, furnish the effective date, and complete the appropriate fields in thi section. Change Add Remove Effective Date (mm/dd/yyyy):	Social Security	Number (SSN)			Date of Birth (mm/dd/yyyy)	
If you are changing information about currently reported OTP ordering personnel or adding or removing personnel, check the applicable box, furnish the effective date, and complete the appropriate fields in this section. If change Add Remove Effective Date (mm/dd/yyyy): First Name of OTP Ordering Personnel Middle Initial Last Name of OTP Ordering Personnel Suffix (e.g., Jr., Sr., M.D. Social Security Number (SSN) Date of Birth (mm/dd/yyyy) License Number Practitioner Type	NPI				License Number	
personnel, check the applicable box, furnish the effective date, and complete the appropriate fields in this section. Change Add Remove Effective Date (mm/dd/yyyy): First Name of OTP Ordering Personnel Middle Initial Last Name of OTP Ordering Personnel Suffix (e.g., Jr., Sr., M.D. Social Security Number (SSN) Date of Birth (mm/dd/yyyy) License Number Practitioner Type License Number If you are changing information about currently reported OTP ordering personnel or adding or removing personnel, check the applicable box, furnish the effective date, and complete the appropriate fields in this section. Change Add Remove Effective Date (mm/dd/yyyy): First Name of OTP Ordering Personnel Middle Initial Last Name of OTP Ordering Personnel or adding or removing personnel, check the applicable box, furnish the effective Date (mm/dd/yyyy): First Name of OTP Ordering Personnel Middle Initial Last Name of OTP Ordering Personnel Suffix (e.g., Jr., Sr., M.D. Social Security Number (SSN) Date of Birth (mm/dd/yyyy):	Practitioner Ty	pe				
personnel, check the applicable box, furnish the effective date, and complete the appropriate fields in this section. Change Add Remove Effective Date (mm/dd/yyyy):						
Social Security Number (SSN) Date of Birth (mm/ddlyyyy) NPI License Number Practitioner Type	section.	Add	Remove	Effective	Date (mm/dd/yyyy):	
NPI License Number Practitioner Type I If you are changing information about currently reported OTP ordering personnel or adding or removing personnel, check the applicable box, furnish the effective date, and complete the appropriate fields in this section. Change Add Remove Effective Date (mm/dd/yyyy): First Name of OTP Ordering Personnel Middle Initial Last Name of OTP Ordering Personnel Suffix (e.g., Jr., Sr., M.D.) Social Security Number (SSN) Date of Birth (mm/dd/yyyy) NPI License Number			rersonnei	Middle Initial		SUTTIX (e.q., Jr., Sr., M.D.,
Practitioner Type If you are changing information about currently reported OTP ordering personnel or adding or removing personnel, check the applicable box, furnish the effective date, and complete the appropriate fields in this section. Change Add Remove Effective Date (mm/dd/yyyy): First Name of OTP Ordering Personnel Middle Initial Last Name of OTP Ordering Personnel Suffix (e.g., Jr., Sr., M.D.) Social Security Number (SSN) Date of Birth (mm/dd/yyyy) NPI License Number	Social Security	Number (SSN)			Date of Birth (mm/dd/yyyy)	
If you are changing information about currently reported OTP ordering personnel or adding or removing personnel, check the applicable box, furnish the effective date, and complete the appropriate fields in thi section. I Change Add Remove Effective Date (mm/dd/yyyy): First Name of OTP Ordering Personnel Middle Initial Last Name of OTP Ordering Personnel Suffix (e.g., <i>Ir., Sr., M.D.</i> Social Security Number (SSN) Date of Birth (mm/dd/yyyy) License Number	NPI				License Number	
If you are changing information about currently reported OTP ordering personnel or adding or removing personnel, check the applicable box, furnish the effective date, and complete the appropriate fields in this section. Change Add Remove Effective Date (mm/dd/yyyy): First Name of OTP Ordering Personnel Middle Initial Last Name of OTP Ordering Personnel Suffix (e.g., tr., Sr., M.D.) Social Security Number (SSN) Date of Birth (mm/dd/yyyy) License Number						
personnel, check the applicable box, furnish the effective date, and complete the appropriate fields in this section. change Add Remove Effective Date (mm/dd/yyyy): First Name of OTP Ordering Personnel Middle Initial Last Name of OTP Ordering Personnel Social Security Number (SSN) Social Security Number (SSN) Date of Birth (mm/dd/yyyy) NPI License Number						
NPI License Number		-	rmation about	currently rone		dding or romaving (
	If you are ch personnel, c section.	hanging info heck the ap	plicable box, fu	rnish the effec	tive date, and complete the appr Date (mm/dd/yyyy):	opriate fields in this
Practitioner Type	If you are ch personnel, c section. Change First Name of 0	hanging info heck the ap Add OTP Ordering F	plicable box, fu	rnish the effec	Date (mm/dd/yyyy):	opriate fields in this
	If you are ch personnel, c section. Change First Name of (Social Security	hanging info heck the ap Add OTP Ordering F	plicable box, fu	rnish the effec	tive date, and complete the appr Date (mm/dd/yyyy): Last Name of OTP Ordering Personnel Date of Birth (mm/dd/yyy)	opriate fields in this
	If you are ch personnel, c section. Change First Name of (Social Security NPI	nanging info heck the ap Add OTP Ordering F Number (SSN)	plicable box, fu	rnish the effec	tive date, and complete the appr Date (mm/dd/yyyy): Last Name of OTP Ordering Personnel Date of Birth (mm/dd/yyy)	opriate fields in this
	If you are ch personnel, c section. Change First Name of (Social Security NPI	nanging info heck the ap Add OTP Ordering F Number (SSN)	plicable box, fu	rnish the effec	tive date, and complete the appr Date (mm/dd/yyyy): Last Name of OTP Ordering Personnel Date of Birth (mm/dd/yyy)	opriate fields in this
	If you are ch personnel, c section. Change First Name of (Social Security NPI	nanging info heck the ap Add OTP Ordering F Number (SSN)	plicable box, fu	rnish the effec	tive date, and complete the appr Date (mm/dd/yyyy): Last Name of OTP Ordering Personnel Date of Birth (mm/dd/yyy)	opriate fields in this
	If you are ch personnel, c section. Change First Name of (Social Security NPI	nanging info heck the ap Add OTP Ordering F Number (SSN)	plicable box, fu	rnish the effec	tive date, and complete the appr Date (mm/dd/yyyy): Last Name of OTP Ordering Personnel Date of Birth (mm/dd/yyy)	opriate fields in this
	If you are ch personnel, c section. Change First Name of (Social Security NPI	nanging info heck the ap Add OTP Ordering F Number (SSN)	plicable box, fu	rnish the effec	tive date, and complete the appr Date (mm/dd/yyyy): Last Name of OTP Ordering Personnel Date of Birth (mm/dd/yyy)	opriate fields in this
	If you are ch personnel, c section. Change First Name of (Social Security NPI	nanging info heck the ap Add OTP Ordering F Number (SSN)	plicable box, fu	rnish the effec	tive date, and complete the appr Date (mm/dd/yyyy): Last Name of OTP Ordering Personnel Date of Birth (mm/dd/yyy)	opriate fields in this
	If you are ch personnel, c section. Change First Name of (Social Security NPI	nanging info heck the ap Add OTP Ordering F Number (SSN)	plicable box, fu	rnish the effec	tive date, and complete the appr Date (mm/dd/yyyy): Last Name of OTP Ordering Personnel Date of Birth (mm/dd/yyy)	opriate fields in this
	If you are ch personnel, c section. Change First Name of (Social Security NPI	nanging info heck the ap Add OTP Ordering F Number (SSN)	plicable box, fu	rnish the effec	tive date, and complete the appr Date (mm/dd/yyyy): Last Name of OTP Ordering Personnel Date of Birth (mm/dd/yyy)	opriate fields in this
CM5-8558 (Rev. 02/021)	If you are ch personnel, c section. Change First Name of C Social Security NPI Practitioner Ty	nanging info heck the ap DTP Ordering I Number (SSN)	plicable box, fu	rnish the effec	tive date, and complete the appr Date (mm/dd/yyyy): Last Name of OTP Ordering Personnel Date of Birth (mm/dd/yyy)	





NGS

Attachment 3: OTP

B. Dispensing Personnel Identification

	IENT 3: O	PIOID TREA	TMENT PRO	GRAM PERSONNEL (Conti	nued)
		NNEL IDENTIFI			
				ree OTP DISPENSING personnel n	
				rted OTP Dispensing personnel or effective date, and complete the	
Change	Add	Remove	Effective	Date (mm/dd/yyyy):	
First Name of (OTP Dispensing	Personnel	Middle Initial	Last Name of OTP Dispensing Personnel	Suffix (e.g., Jr., Sr., M.L
Social Security	Number (SSN)			Date of Birth (mm/dd/yyyy)	
NPI				License Number	
Practitioner Ty	pe				
section.	Add	Remove	Effective	effective date, and complete the Date (mm/dd/yyyy):	
First Name of 0	OTP Dispensing	Personnel	Middle Initial	Last Name of OTP Dispensing Personnel	Suffix (e.g., Jr., Sr., M.L
Social Security	Number (SSN)			Date of Birth (mmlddlyyyy)	1
NPI				License Number	
				rted OTP Dispensing personnel or effective date, and complete the	
Change	Add	Remove	Effective	Date (mm/dd/yyyy):	
First Name of (OTP Dispensing	Personnel	Middle Initial	Last Name of OTP Dispensing Personnel	Suffix (e.g., Jr., Sr., M.L
Social Security	Number (SSN)			Date of Birth (mm/dd/yyyy)	
NPI				License Number	
INFI				License Number	





Medicare Supplier Enrollment Application Privacy Act Statement

DEPARTMENT OF HEALTH AND HUMAN SERVICES CENTERS FOR MEDICARE & MEDICAID SERVICES

MEDICARE SUPPLIER ENROLLMENT APPLICATION PRIVACY ACT STATEMENT

The Authority for maintenance of the system is given under provisions of sections 1102(a) [Title 42 U.S.C. 1302(a)), 1128 (42 U.S.C. 1320a-7), 1814(a)) (42 U.S.C. 1395f(a)(1), 1815(a) (42 U.S.C. 1395g(a)), 1833(e) (42 U.S.C. 1395(3)), 1871 (42 U.S.C. 1320a-3)), section 1124(a) (1) (42 U.S.C. 1320a-3), 1001 (i) (31 U.S.C. 7701) of the DCIA (Pub. L. 04-134), as amended.

The information collected here will be entered into the Provider Enrollment, Chain and Ownership System (PECOS).

PECOS will collect information provided by an applicant related to identity, qualifications, practice locations, ownership, billing agency information, reassignment of benefits, electronic funds transfer, the NPI and related organizations. PECOS will also maintain information on business owners, chain home offices and provider/chain associations, managing/directing employees, partners, authorized and delegated officials, supervising physicians of the supplier, ambulance vehicle information, and/or interpreting physicians and related technicians. This system of records will contain the names, social security numbers (SNN), date of birth (DOB), and employer identification numbers (EIN) and NPI's for each disclosing entity, owners with 5 percent or more ownership or control interest, as well as managing/directing employees. Managing/directing employees include general manageri, business managers, administrators, directors, and other individuals who exercise operational or managerial control over the provider/supplier. The system will also contain Medicare identification numbers (i.e., CCN, PTAN and the NPI), demographic data, professional data, past and present history as well as information regarding any adverse legal actions such as exclusions, sanctions, and felonious behavior.

The Privacy Act permits CMS to disclose information without an individual's consent if the information is to be used for a purpose that is compatible with the purpose(s) for which the information was collected. Any such disclosure of data is known as a "routine use." The CMS will only release PECOS information that can be associated with an individual as provided for under Section III "Proposed Routine Use Disclosures of Data in the system." Both identifiable and non-identifiable data may be disclosed under a routine use. CMS will only collect the minimum personal data necessary to achieve the purpose of PECOS. Below is an abbreviated summary of the six routine uses. To view the routine uses in their entirety go to: https://www.cms.gov/ Research-Statistics-Data-and-Systems/Computer-Data-and-Systems/Privacy/Downloads/0532-PECOS.pdf.

- To support CMS contractors, consultants, or grantees, who have been engaged by CMS to assist in the performance of a service related to this collection and who need to have access to the records in order to perform the activity.
- 2. To assist another Federal or state agency, agency of a state government or its fiscal agent to:
- a. Contribute to the accuracy of CMS's proper payment of Medicare benefits,
- b. Enable such agency to administer a Federal health benefits program that implements a health benefits program funded in whole or in part with federal funds, and/or
- c. Evaluate and monitor the quality of home health care and contribute to the accuracy of health insurance operations.
- To assist an individual or organization for research, evaluation or epidemiological projects related to the prevention of disease or disability, or the restoration or maintenance of health, and for payment related projects.
- 4. To support the Department of Justice (DOJ), court or adjudicatory body when:
- a. The agency or any component thereof, or
- b. Any employee of the agency in his or her official capacity, or
- c. Any employee of the agency in his or her individual capacity where the DOJ has agreed to represent the employee, or
- d. The United States Government, is a party to litigation and that the use of such records by the DOJ, court or adjudicatory body is compatible with the purpose for which CMS collected the records.
- To assist a CMS contractor that assists in the administration of a CMS administered health benefits program, or to combat fraud, waste, or abuse in such program.
- To assist another Federal agency to investigate potential fraud, waste, or abuse in, a health benefits program funded in whole or in part by Federal funds.

The applicant should be aware that the Computer Matching and Privacy Protection Act of 1988 (P.L. 100-503) amended the Privacy Act, 5 U.S.C. section 552a, to permit the government to verify information through computer matching.

CMS-8558 (Rev. 03/2021)



Supporting Documentation

Key Documents

- The following key documents are required when applicable
 - CMS-588 Electronic Funds Transfer Authorization Agreement and voided check or bank letter
 - IRS CP-575, IRS 147c or other written IRS document with legal business name and TIN or EIN confirmation
 - Final adverse legal action documentation and resolution
 - Application fee receipt (2024 <u>application fee</u> = \$709)





Process After Submission

After Submission

- Contact person on application will receive by email
 - Acknowledgement Notice
 - \checkmark Add to safe sender list
 - NGS-PE-Communications@elevancehealth.com
 - Development requests for additional information
 - \checkmark Respond within 30 days
 - Response letter
 - ✓ Rejection or deactivation for incomplete/no response to development request
 - ✓ Approval





Check Application Status

Check Application Status Tool

 Go to <u>our website</u> > Resources > Tools & Calculators > <u>Check Provider</u> <u>Enrollment Application Status</u>

Resources > Tools & Calculators CHECK PROVIDER ENROLLME	NT APPLICATION STATUS
This inquiry tool can be used to check on the status of your CMS-855 enr	rollment application.
How to Search To perform a search please enter into a field below either a valid case nu (NPI) and last five digits of the Tax Identification Number (TIN) combinat	
Option 1	Option 2
Case Number / Web Tracker Id	NPI TIN (last five digits)
Submit	Clear





Check Application Status: IVR System

IVR system

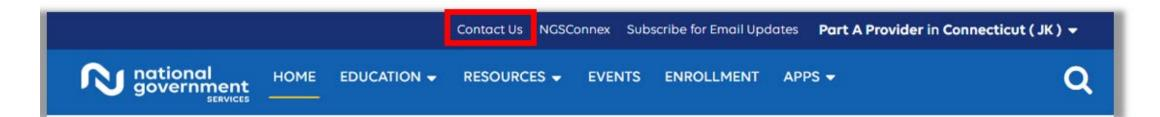
- <u>Our website</u> > Resources > Contact Us > Interactive Voice Response System
- IVR will request following information after selecting Provider Enrollment
 - ✓ Case number/web tracker ID; or
 - ✓ National Provider Identifier (NPI) and Tax Identification Number (TIN of group) or Social Security Number (SSN of individual)





Resources

NGS Website









Revalidation Links

- Prevent Revalidation Processing Delays
- Supporting Documentation Required for Enrollment Revalidations





Connect with us on Social Media





Text NEWS to 37702; Text GAMES to 37702



www.MedicareUniversity.com Self-paced online learning

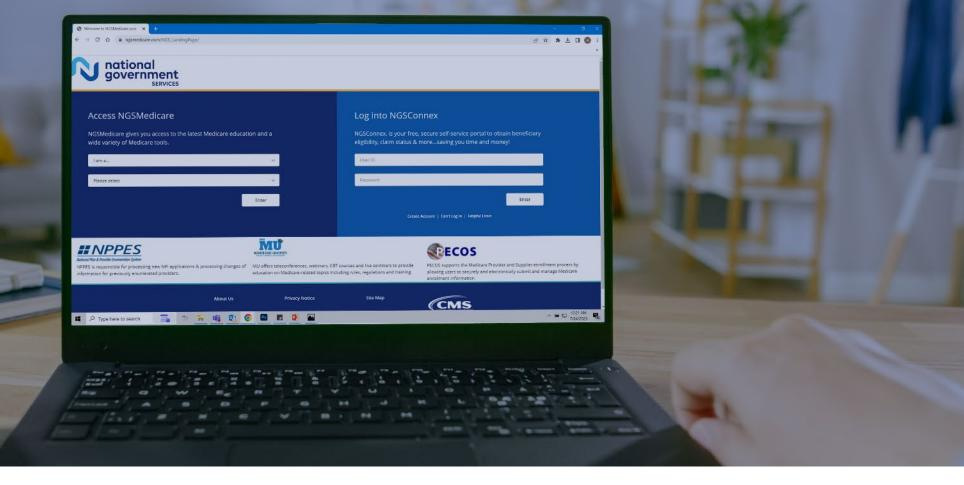


<u>LinkedIn</u> Educational Content





Find us online





www.NGSMedicare.com Online resources, event calendar, LCD/NCD, and tools



IVR System

The interactive voice response system (IVR) is available 24-hours a day, seven days a week to answer general inquiries



NGSConnex Web portal for claim information



Sign up for Email Updates

Subscribe for Email updates at the top of any NGSMedicare.com webpage to stay informed of news





Questions

Thank you! A follow-up email will be sent to attendees with the Medicare University Course

Code.