



Provider Enrollment Revalidation Overview

6/6/2024

Closed Captioning: Auto-generated closed captioning is enabled in this course and is at best 70-90% accurate. Words prone to error include specialized terminology, proper names and acronyms.








Disclaimer

National Government Services, Inc. has produced this material as an informational reference for providers furnishing services in our contract jurisdiction. National Government Services employees, agents, and staff make no representation, warranty, or guarantee that this compilation of Medicare information is error-free and will bear no responsibility or liability for the results or consequences of the use of this material. Although every reasonable effort has been made to assure the accuracy of the information within these pages at the time of publication, the Medicare Program is constantly changing, and it is the responsibility of each provider to remain abreast of the Medicare Program requirements. Any regulations, policies and/or guidelines cited in this publication are subject to change without further notice. Current Medicare regulations can be found on the CMS website.







Recording

Attendees/providers are never permitted to record (tape record or any other method) our educational events. This applies to webinars, teleconferences, live events and any other type of National Government Services educational events.

Today's Presenters

Provider Outreach and Education Consultants

- Laura Brown, CPC
- Susan Stafford PMP, COA, AMR











- What Is Revalidation
- How Do I Know if I Have Been Asked to Revalidate
- Enrollment Changes Versus Revalidation
- Why Respond Timely
- How to Respond
- Information Preparation
- Prevent Processing Delays
- Process After Submission
- Application Status
- Resources







Key Terms

- Enrollment ID
 - Assigned by PECOS system
 - Enrollment type
 - Per state
- NPI
 - Assigned by NPPES registry
 - Standard unique health identifier for all insurances
- PTAN
 - Assigned by MAC





- Mandated by Section 6401(a) of Affordable Care Act
 - National Fraud Prevention Program
- Process to verify all information on file for existing Medicare providers
 - Keeps provider enrollment information accurate
 - Ensures providers meet current Medicare Program requirements
- MLN Matters®
 - <u>SE1605 Revised: Provider Enrollment Revalidation Cycle 2</u>





- Part A and B providers/suppliers must revalidate every five years
- First cycle was for all providers
 - Enrolled before 3/25/2011
- Subsequent cycles are for all providers
 - Five years after initial enrollment
 - Five years after last revalidation





Requirements

- Revalidate entire Medicare enrollment record
 - ✓ Individuals will identify all group affiliations
 - ✓ Sole Proprietors will identify all PTAN for all practice location
 - ✓ Sole Owners will need to revalidate both the individual and entity enrollment record
 - ✓ Groups/institutional providers will identify all NPIs and PTAN combinations for all practice locations
 - ✓ All individual(s)/organization(s) with ownership/managing control must be identified.
 - ✓ Submit revalidation only when notified and before due date
 - ✓ Unsolicited revalidation applications will be returned if received more than seven months prior to due date



- Each provider/supplier receives separate letter
- Revalidation notification is sent by mail two months prior to revalidation due date
 - Special payments and correspondence address simultaneously
 - Primary practice address
- Name on delivery address
 - Group/Institutional name
 - Group and individual provider name
 - Individual provider name



Sample Revalidation Letter



Medicare

etara Addresa

DateRevalidationNoticeSen

Dear Salutation

Every five years, CMS requires you to revalidate your Medicare enrollment record. You need to update or confirm all the information in your record, including your practice locations and reassignments.

We need this from you by Due Date.

Failure to respond to this notice will result in a hold on your payments, and possible deactivation of your Medicare enrollment. If you are a non-certified provider or supplier, and your enrollment is deactivated, you will maintain your original PTAN however will not be paid for services rendered during the period of deactivation. This will cause a gap in your reimbursement.

What record needs revalidating by Due Date

[Name] | NPI [NPI] | PTAN [PTAN]

Reassignments: < Only include this title if the record has any reassignments > [Legal Business Name] | [Gba Name] | [State abbry.] | Tax ID [Tax ID, mask all but last 4 digits]

CMS lists the records that need revalidating at go.cms.gov/MedicareRevalidation.

What you need to do

Revalidate your Medicare enrollment record, through PECOS.cms.hhs.gov, or form CMS-855.

- Online: <u>PECOS</u> is the fastest option. If you don't know your username or password, PECOS offers
 ways to retrieve them. Our customer service can also help you by phone at 866-484-8049.
- Paper: Download the right version of form CMS-855 for your situation at cms.gov. We recommend getting proof of receipt for your mailing. Mailto:ReturnAddress.

If you have a fee due, use PECOS to pay. If you feel you qualify for a hardship waiver, mail us a request on practice letterhead with financial statements, application form, and certification. For more on fees and exceptions, search cms.gov for "CR 7350" or "Fee Matrix".





Watch for yellow envelope





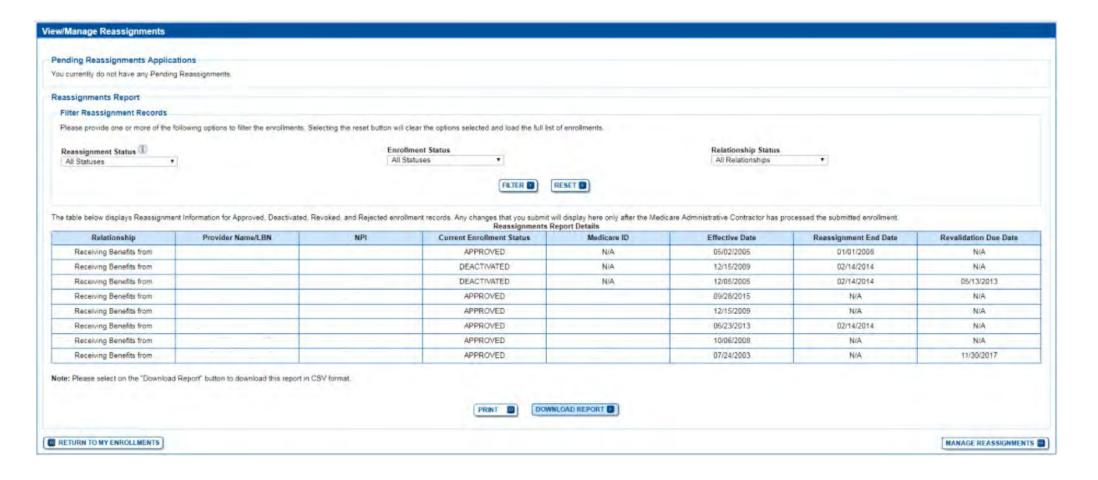
- Check <u>PECOS</u>
- Check the CMS website
 - Revalidations web page
 - ✓ Medicare Revalidation List Tool
 - Due date will display
 - "TBD" (To Be Determined)





- Group members
 - Verify with individual physician or nonphysician practitioners
 - Utilize lists on CMS website
 - ✓ <u>Data.CMS.gov</u>
 - Utilize PECOS
 - ✓ Reassignment report to identify their members being asked to revalidate
 - My Associates > Find Group Enrollment > View Enrollment > View/Manage Reassignments







Enrollment Changes Versus Revalidation

Enrollment Changes Versus Revalidation

- Revalidation effort does not change other requirements of enrollment
- Providers continue to submit routine changes, within the 30-90 day timeframes, such as
 - Address updates
 - Reassignments
 - Additions to practices
 - Changes in authorized officials
 - Information updates



Why Respond Timely

Why Respond Timely

- Failure to respond timely to revalidation notification by the due date, will result in claim rejections and the enrollment status will be "Stay of Enrollment" until the application is received for processing
- Failure to respond timely to development requests, will result in deactivation of Medicare billing privileges for the enrollment





Why Respond Timely

- Deactivations due to nonresponse to development to a revalidation
 - Must submit new complete application to reactivate
 - ✓ Reactivation will not occur until processing is complete
 - Provider/supplier will maintain their original PTAN
 - Interruption in payment will be from deactivation date until date application is received





- Application options
 - Paper application
 - ✓ CMS-855I
 - ✓ CMS-855B
 - ✓ CMS-855A
 - ✓ CMS-20134
 - Internet-based PECOS
 - ✓ Individuals/groups/institutional
 - ✓ Incorporated sole owners (two enrollments)
 - Individual NPI type I
 - Group NPI type II





- Using Internet-based PECOS
 - Submit Medicare enrollment applications electronically
 - Select revalidate on appropriate enrollment record
 - View enrollment information Medicare currently has on file
 - Update if necessary
 - Verify signatures complete (upload or electronic methods)
 - View and print reports
 - Track status





- PECOS advantages
 - Paperless
 - ✓ Upload supporting documents
 - ✓ Upload signed certification statements
 - ✓ Electronic signatures
 - Faster
 - Tailored process
 - Information control
 - Ability to verify and update information





Application Fee

- Application Fee
 - 2024 application fee = **\$709**
 - Pay fee online via credit card, debit card or check
 - No hardcopy checks can be accepted by NGS
 - Submit receipt of payment with application
 - ✓ Enables contractor to quickly verify payment was made
- Section 6401(a) of Affordable Care Act
- Adjusted each calendar year by percentage change in consumer price index





Who Pays Application Fees?

- Ambulance supplier
- Ambulatory surgical center
- Certain laboratories
 - Independent clinical
 - Histocompatibility
- Home infusion therapy
- Independent diagnostic testing facility

- Intensive cardiac rehabilitation
- Mammography center
- Mass immunizer
- Opioid treatment program
- Pharmacy
- Portable X-ray supplier
- Radiation therapy center
- All providers billing Part A





Information Preparation

Be Ready to Verify

- NPI for individual, group or institution
- Personal identifying information
- Correspondence address
- Specialty
- Adverse legal actions/convictions
- Pay to address
- Affiliations
- Managing employee





Be Ready With Documentation

- IRS Form CP-575 or IRS Form 147c
- Medical license or certifications
- Federal, state and/or local (city/county) business licenses
- Certifications, and/or registrations specifically required to operate a health care facility





- Prevent Revalidation Processing Delays
- Common missing or incomplete items
 - Missing CMS-588 EFT agreement information
 - Missing or expired state required registrations
 - Not addressing all PTANs identified in request letter
 - Sole owners missing application for individual or group
 - Missing nonphysician practitioner certification requirements
 - NPPES registry name mismatches





- Incorrect SSN or date of birth
- Missing practice location in Section 4 of CMS-855I, CMS-855B or CMS-855A
- Missing answers to final adverse legal actions/convictions
- Missing signatures for new authorized/delegated officials
- Missing Information for individuals with managing control in Section 6 of CMS-855I
- Missing Information for individuals with ownership interest and/or managing control in Section 6 of CMS-855B or CMS-855A



- Matching legal name requirements reflected in/on
 - IRS records if under EIN/TIN as demonstrated by IRS-CP575, IRS-147c or other approved IRS forms
 - Social Security records
 - NPPES registry
 - Voided check or bank confirmation letter
 - Applicable state regulation websites



Process After Submission

Process After Submission

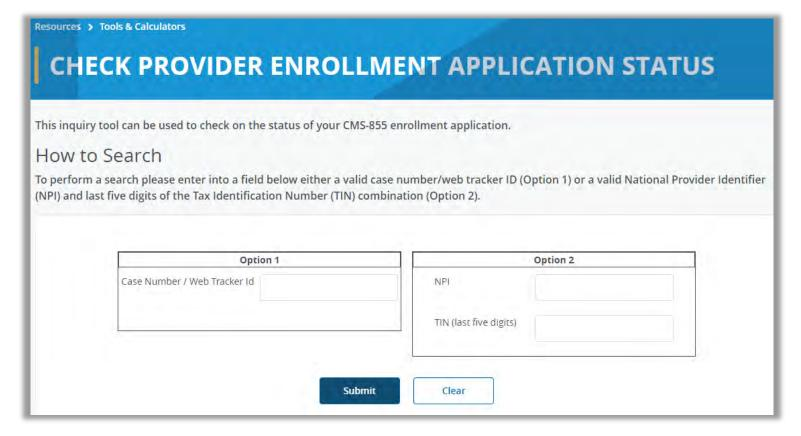
- Contact person on application will receive by email
 - Acknowledgement Notice
 - ✓ Add to safe sender list.
 - customerservice-donotreply@cms.hhs.gov
 - NGS-PE-Communications@elevancehealth.com
 - Development requests for additional information
 - ✓ Respond within 30 days
 - ✓ Log into PECOS to make necessary corrections or upload the required documents, verify and manage signatures
 - Response letter
 - ✓ Deactivation letter for incomplete/no response to development request
 - ✓ Approval letter



Application Status

Check Application Status

Go to <u>our website</u> > Resources > Tools & Calculators > <u>Check Provider</u>
 <u>Enrollment Application Status</u>



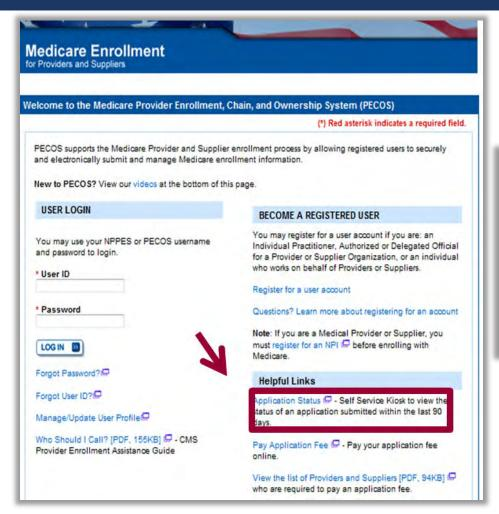


Check Application Status

- IVR system
 - Our website > Resources > Contact Us > Interactive Voice Response System
 - IVR will request following information after selecting Provider Enrollment
 - ✓ Case number/web tracker ID; or
 - ✓ National Provider Identifier (NPI) and Tax Identification Number (TIN of group) or Social Security Number (SSN of individual)



PECOS Home Page to Login



Provider & Supplier Resources

- CMS.gov/Providers Section of the CMS.gov website that is designed to provide Medicare enrollment information for providers, physicians, non-physician practitioners, and other suppliers.
- Enrollment Checklists - Review checklists of information needed to complete an application for various provider and supplier types.
- Medicare Learning Network® (MLN) - Helpful articles and tutorials about changes in Medicare enrollment.

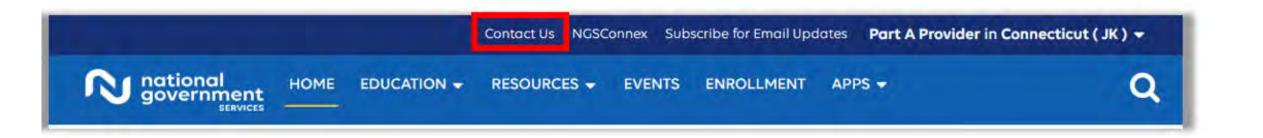
- Revalidation Notice Sent List - Check to see if you have been sent a notice to revalidate your information on file with Medicare.
- Ordering & Referring List View the Ordering & Referring List to verify eligibility to order or refer Medicare services for beneficiaries.
- Ordering and Referring Information [PDF, 1.64MB]
 Learn about the Ordering & Referring enrollment process.





Resources

NGS Website



Mailing Addresses

For ADRs, claims, EDI, FOIA, medical policy, enrollment, or other inquiries. **Provider Enrollment**




Resources

- Prevent Revalidation Processing Delays
- Supporting Documentation Required for Enrollment Revalidations











Text NEWS to 37702; Text GAMES to 37702

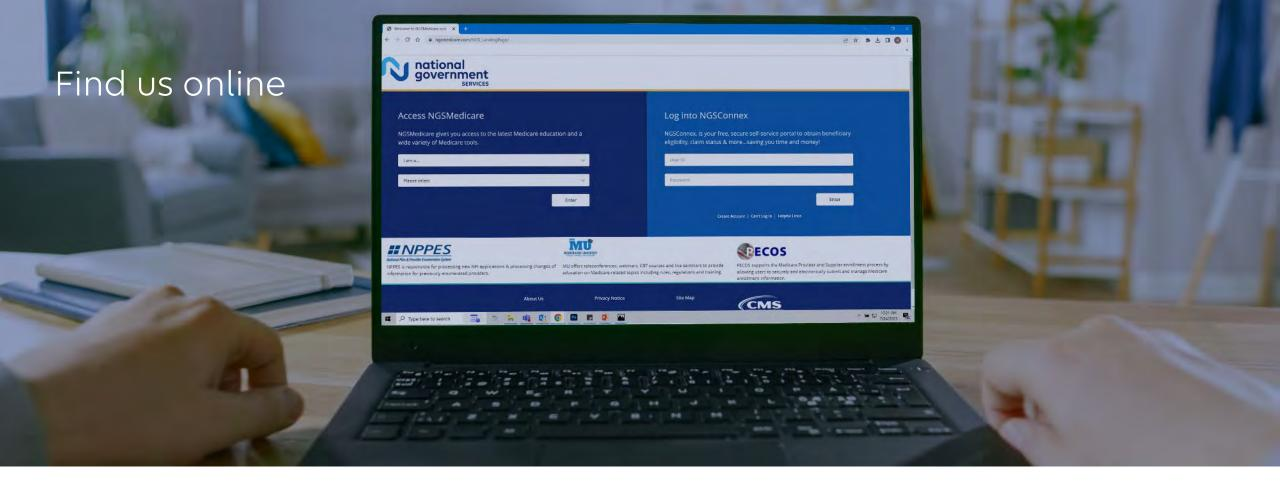


www.MedicareUniversity.com Self-paced online learning











www.NGSMedicare.com

Online resources, event calendar, LCD/NCD, and tools



IVR System

The interactive voice response system (IVR) is available 24-hours a day, seven days a week to answer general inquiries



NGSConnex

Web portal for claim information



Sign up for Email Updates

Subscribe for Email updates at the top of any NGSMedicare.com webpage to stay informed of news





Questions?

Thank you! A follow-up email will be sent to attendees with the Medicare University Course Code.