



Provider Enrollment Revalidation Overview

3/2/2023



1965_2/218/2023

2/218/2023



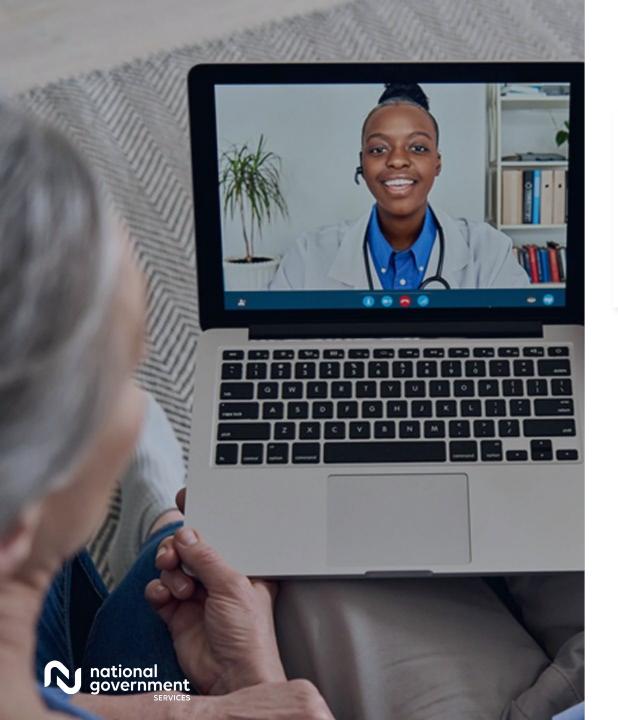


Disclaimer

National Government Services, Inc. has produced this material as an informational reference for providers furnishing services in our contract jurisdiction. National Government Services employees, agents, and staff make no representation, warranty, or guarantee that this compilation of Medicare information is error-free and will bear no responsibility or liability for the results or consequences of the use of this material. Although every reasonable effort has been made to assure the accuracy of the information within these pages at the time of publication, the Medicare Program is constantly changing, and it is the responsibility of each provider to remain abreast of the Medicare Program requirements. Any regulations, policies and/or guidelines cited in this publication are subject to change without further notice. Current Medicare regulations can be found on the <u>CMS website</u>.







No Recording

Attendees/providers are **never** permitted to record (tape record or **any** other method) our educational events. This applies to webinars, teleconferences, live events and any other type of National Government Services educational events.



Today's Presenters: Laura Brown, CPC and Susan Stafford PMP, COA, AMR

What Is Revalidation	Prevent Processing Delays
How Do I Know if I Have Been Asked to Revalidate	Process After Submission
Enrollment Changes Versus Revalidation	Application Status
Why Respond Timely	Resources
How to Respond	

Information Preparation



- Enrollment ID
 - Assigned by PECOS system
 - Enrollment type
 - Per state
- NPI
 - Assigned by NPPES registry
 - Standard unique health identifier for all insurances
- PTAN
 - Assigned by MAC





- Mandated by Section 6401(a) of Affordable Care Act
 - National Fraud Prevention Program
- Process to verify all information on file for existing Medicare providers
 - Keeps provider enrollment information accurate
 - Ensures providers meet current Medicare Program requirements





- Part A and B providers/suppliers must revalidate every five years
- First cycle was for all providers
 - Enrolled before 3/25/2011
- Subsequent cycles are for all providers
 - Five years after initial enrollment
 - Five years after last revalidation





Requirements

- Revalidate **entire** Medicare enrollment record
 - \checkmark Individuals will identify all group affiliations
 - \checkmark Sole Proprietors will identify all PTAN for all practice location
 - ✓ Groups/institutional providers will identify all NPIs and PTAN combinations for all practice locations
 - \checkmark All individual(s)/organization(s) with ownership/managing control must be identified
 - \checkmark Submit revalidation only when notified and before due date
 - Unsolicited revalidation applications will be returned if received more than seven months prior to due date





- Each provider/supplier receive separate letter
- Revalidation notification is sent by mail two months prior to revalidation due date
 - Special payments and correspondence address simultaneously
 - Primary practice address
- Name on delivery address
 - Group/Institutional name
 - Group **and** individual provider name
 - Individual provider name





Sample Revalidation Letter



Medicare

Dear Salutation

Every five years, CMS requires you to revalidate your Medicare enrollment record. You need to update or confirm all the information in your record, including your practice locations and reassignments.

We need this from you by Due Date

Failure to respond to this notice will result in a hold on your payments, and possible deactivation of your Medicare enrollment. If you are a non-certified provider or supplier, and your enrollment is deactivated, you will maintain your original <u>PTAN</u>, however will not be paid for services rendered during the period of deactivation. This will cause a gap in your reimbursement.

What record needs revalidating by Due Date

[Name] | NPI [NPI] | PTAN [PTAN] Reassignments: <Only include this title if the record has any reassignments> [Legal Business Name] <u>[[dba_Name]] [State abbry.]</u> | Tax ID [Tax ID, mask all but last 4 digits]

CMS lists the records that need revalidating at go.cms.gov/MedicareRevalidation.

What you need to do

Revalidate your Medicare enrollment record, through PECOS.cms.hhs.gov, or form CMS-855.


- Online: <u>PECOS</u> is the fastest option. If you don't know your username or password, PECOS offers
 ways to retrieve them. Our customer service can also help you by phone at 866-484-8049.
- Paper: Download the right version of form CMS-855 for your situation at <u>cms.gov</u>. We recommend getting proof of receipt for your mailing. <u>Mail to ReturnAddress</u>.

If you have a fee due, use PECOS to pay. If you feel you qualify for a hardship waiver, mail us a request on practice letterhead with financial statements, application form, and certification. For more on fees and exceptions, search <u>cms.gov</u> for "<u>CR 7350</u>" or "<u>Fee Matrix</u>".





Watch for yellow envelope







- Check <u>PECOS</u>
- Check the CMS website
 - <u>Revalidations page</u>
 - ✓ <u>Medicare Revalidation List Tool</u>
 - Due date will display
 - "TBD" (To Be Determined)





- Group members
 - Verify with individual physician or nonphysician practitioners
 - Utilize lists on CMS website
 - Utilize PECOS
 - Reassignment report to identify their members being asked to revalidate
 - My Associates > Find Group Enrollment > View Enrollment > View/Manage Reassignments





	2 mar						
nding Reassignments Applica							
currently do not have any Pending	Reassignments.						
assignments Report							
ilter Reassignment Records							
lease provide one or more of the fo	allowing options to filter the enrollments.	Selecting the reset button will c	lear the options selected and load the full list o	f enrollments.			
cassignment status			All Statuses		Relationship Status All Relationships		
An Statuses •	• All Statuses •				2 contrained and a second		
			FILTER D	ESET 💽			
			ment records. Any changes that you submit wil Reassignments Re	l display here only after the Medic			
Relationship	nt Information for Approved, Deactivated. Provider Name/LBN	Revoked, and Rejected enrollr NPI	ment records. Any changes that you submit wil Reassignments Re Current Enrollment Status	I display here only after the Medic port Details Medicare ID	Effective Date	Reassignment End Date	Revalidation Due Date
			ment records. Any changes that you submit wil Reassignments Re Current Enrollment Status APPROVED	l display here only after the Medic port Details Medicare ID N/A			Revalidation Due Date N/A
Relationship			ment records. Any changes that you submit wil Reassignments Re Current Enrollment Status	I display here only after the Medic port Details Medicare ID	Effective Date	Reassignment End Date	
Relationship Receiving Benefits from			ment records. Any changes that you submit wil Reassignments Re Current Enrollment Status APPROVED	l display here only after the Medic port Details Medicare ID N/A	Effective Date 05/02/2005	Reassignment End Date 01/01/2008	N/A
Relationship Receiving Benefits from Receiving Benefits from			ment records. Any changes that you submit wil Reassignments Re Current Enrollment Status APPROVED DEACTIVATED	l display here only after the Medic port Details Medicare ID N/A N/A	Effective Date 05/02/2005 12/15/2009	Reassignment End Date 01/01/2008 02/14/2014	N/A N/A
Relationship Receiving Benefits from Receiving Benefits from Receiving Benefits from			ment records. Any changes that you submit wil Reassignments Re Current Enrollment Status APPROVED DEACTIVATED DEACTIVATED	l display here only after the Medic port Details N/A N/A N/A N/A	Effective Date 05/02/2005 12/15/2009 12/05/2005	Reassignment End Date 01/01/2008 02/14/2014 02/14/2014	N/A N/A 05/13/2013
Relationship Receiving Benefits from Receiving Benefits from Receiving Benefits from Receiving Benefits from			ment records. Any changes that you submit wil Reassignments Re Current Enrollment Status APPROVED DEACTIVATED DEACTIVATED APPROVED	l display here only after the Medic port Details N/A N/A N/A N/A	Effective Date 05/02/2005 12/15/2009 12/05/2005 09/28/2015	Reassignment End Date 01/01/2008 02/14/2014 02/14/2014 N/A	N/A N/A 05/13/2013 N/A
Relationship Receiving Benefits from			ment records. Any changes that you submit wil Reassignments Re APPROVED DEACTIVATED DEACTIVATED APPROVED APPROVED APPROVED	l display here only after the Medic port Details N/A N/A N/A N/A	Effective Date 05/02/2005 12/15/2009 12/05/2005 09/28/2015 12/15/2009	Reassignment End Date 01/01/2008 02/14/2014 02/14/2014 N/A	N/A N/A 05/13/2013 N/A N/A





Enrollment Changes Versus Revalidation

Enrollment Changes Versus Revalidation

- Revalidation effort does not change other requirements of enrollment
- Providers continue to submit routine changes, within the 30–90 day timeframes, such as
 - Address updates
 - Reassignments
 - Additions to practices
 - Changes in authorized officials
 - Information updates





Why Respond Timely

Why Respond Timely

- Failure to respond timely to revalidation and development requests, will result in impacts to claims processing
 - Payment holds
 - Deactivation of Medicare billing privileges





Why Respond Timely

- Deactivations due to nonresponse to revalidation
 - Provider/supplier will maintain their original PTAN
 - Interruption in payment will be from deactivation date until date application is received
 - Must submit new complete application to reactivate
 - \checkmark Reactivation will not occur until processing is complete





- Application options
 - Paper application
 - ✓ CMS-855I
 - ✓ CMS-855B
 - ✓ CMS-855A
 - ✓ CMS-20134
 - Internet-based PECOS
 - ✓ Individuals/groups/institutional
 - \checkmark Incorporated sole owners
 - Individual NPI type I
 - Group NPI type II





- Using Internet-based PECOS
 - Submit Medicare enrollment applications electronically
 - Select revalidate on appropriate enrollment record
 - View enrollment information Medicare currently has on file
 - Update if necessary
 - Verify signatures complete (upload or electronic methods)
 - View and print reports
 - Track status





PECOS advantages

- Paperless
 - \checkmark Upload supporting documents
 - ✓ Upload signed certification statements
 - ✓ Electronic signatures
- Faster
- Tailored process
- Information control
- Ability to verify and update information





Application Fee

- Application Fee
 - 2023 application fee = **\$688**
 - <u>Pay fee online</u> via credit card, debit card or check
 - No hardcopy checks can be accepted by NGS
 - Submit receipt of payment with application
 ✓ Enables contractor to quickly verify payment was made
- Section 6401(a) of Affordable Care Act
- Adjusted each calendar year by percentage change in consumer price index





Who Pays Application Fees?

- Ambulance supplier
- Ambulatory surgical center
- Certain laboratories
 - Independent clinical
 - Histocompatibility
- Home infusion therapy
- Independent diagnostic testing facility

- Intensive cardiac rehabilitation
- Mammography center
- Mass immunizer
- Opioid treatment program
- Pharmacy
- Portable X-ray supplier
- Radiation therapy center
- All providers billing Part A





Information Preparation

Be Ready to Verify

- NPI for individual, group or institution
- Personal identifying information
- Correspondence address
- Specialty
- Adverse legal actions/convictions
- Pay to address
- Affiliations
- Managing employee





Be Ready With Documentation

- IRS Form CP-575 or IRS Form 147C
- Medical license or certifications
- Federal, state and/or local (city/county) business licenses
- Certifications, and/or registrations specifically required to operate a health care facility





Prevent Revalidation Processing Delays

Prevent Revalidation Processing Delays

- Prevent Revalidation Processing Delays
- Common missing or incomplete items
 - Missing CMS-588 EFT agreement information
 - Missing or expired state required registrations
 - Not addressing all PTANs identified in request letter
 - Sole owners missing application for individual or group
 - Missing nonphysician practitioner certification requirements
 - NPPES registry name mismatches





Prevent Revalidation Processing Delays

- Incorrect SSN or date of birth
- Missing practice location in Section 4 of CMS-855I, CMS-855B or CMS-855A
- Missing answers to final adverse legal actions/convictions
- Missing signatures for new authorized/delegated officials
- Missing Information for individuals with managing control in Section 6 of CMS-855I
- Missing Information for individuals with ownership interest and/or managing control in Section 6 of CMS-855B or CMS-855A





Prevent Revalidation Processing Delays

- Matching legal name requirements reflected in/on
 - IRS records if under EIN/TIN as demonstrated by IRS-CP575, IRS-147C or other approved IRS forms
 - Social Security records
 - NPPES registry
 - Voided check or bank confirmation letter
 - Applicable state regulation websites





Process After Submission

Process After Submission

- Contact person on application will receive by email
 - Acknowledgement Notice
 - \checkmark Add to safe sender list
 - customerservice-donotreply@cms.hhs.gov
 - NGS-PE-Communications@elevancehealth.com
 - Development requests for additional information
 - \checkmark Respond within 30 days
 - Log into PECOS to make necessary corrections or upload the required documents, verify and manage signatures
 - Response letter
 - \checkmark Deactivation letter for incomplete/no response to development request
 - ✓ Approval letter





Application Status

Check Application Status

Go to <u>our website</u> > Resources > Tools & Calculators > <u>Check Provider</u> <u>Enrollment Application Status</u>

Resources > Tools & Calculators

CHECK PROVIDER ENROLLMENT APPLICATION STATUS

This inquiry tool can be used to check on the status of your CMS-855 enrollment application.

How to Search

To perform a search please enter into a field below either a valid case number/web tracker ID (Option 1) or a valid National Provider Identifier (NPI) and last five digits of the Tax Identification Number (TIN) combination (Option 2).

Case Number / Web Tracker Id	NPI
	TIN (last five digits)





Check Application Status

- IVR system
 - <u>Our website</u> > Resources > Contact Us > Interactive Voice Response System
 - IVR will request following information after selecting Provider Enrollment
 - ✓ Case number/web tracker ID; or
 - ✓ National Provider Identifier (NPI) and Tax Identification Number (TIN of group) or Social Security Number (SSN of individual)





PECOS Home Page to Login

Medicare Enrollment for Providers and Suppliers

Welcome to the Medicare Provider Enrollment, Chain, and Ownership System (PECOS)

(*) Red asterisk indicates a required field.

PECOS supports the Medicare Provider and Supplier enrollment process by allowing registered users to securely and electronically submit and manage Medicare enrollment information.

New to PECOS? View our videos at the bottom of this page.

USER LOGIN

You may use your NPPES or PECOS username and password to login.



* Password



Forgot Password?

Forgot User ID?

Manage/Update User Profile

Who Should I Call? [PDF, 155KB] - CMS Provider Enrollment Assistance Guide

BECOME A REGISTERED USER

You may register for a user account if you are: an Individual Practitioner, Authorized or Delegated Official for a Provider or Supplier Organization, or an individual who works on behalf of Providers or Suppliers.

Register for a user account

Questions? Learn more about registering for an account

Note: If you are a Medical Provider or Supplier, you must register for an NPI Defore enrolling with Medicare.

Helpful Links

Application Status 🥌 - Self Service Kiosk to view the tatus of an application submitted within the last 90 favs.

Pay Application Fee 🖾 - Pay your application fee online.

View the list of Providers and Suppliers [PDF, 94KB] 🖾 who are required to pay an application fee.

Provider & Supplier Resources

- CMS.gov/Providers Section of the CMS.gov website that is designed to provide Medicare enrollment information for providers, physicians, non-physician practitioners, and other suppliers.
- Enrollment Checklists Review checklists of information needed to complete an application for various provider and supplier types.

- Revalidation Notice Sent List Check to see if you have been sent a notice to revalidate your information on file with Medicare.
- Ordering & Referring List View the Ordering & Referring List to verify eligibility to order or refer Medicare services for beneficiaries.





Resources

NGS Website

OME EDUCATION		EVENTS	ENROLLMENT	APPS 🔻	
VIEW ALL RESOURCES					
Claims and Appeals		Contact Us			
Cost Reports		EDI Enrollm	ent		
EDI Solutions		Fee Schedu	les and Pricers		
Forms		Medical Pol	icies		
Medicare Compliance		NGSConnex			
Overpayments		Production Alerts			
Tools & Calculators					
Mailing Addresses		Pro	ovider Enrollme	ent	

enrollment, or other inquiries.








- Prevent Revalidation Processing Delays
- Supporting Documentation Required for Enrollment Revalidations





Questions?

Thank you! A follow-up email will be sent to attendees with the Medicare University Course Code.







Text NEWS to 37702; Text GAMES to 37702



youtube.com/ngsmedicare



