



How to Avoid Duplicate Claims

3/12/2024

Closed Captioning: Auto-generated closed captioning is enabled in this course and is at best 70-90% accurate. Words prone to error include specialized terminology, proper names and acronyms.





Today's Presenters

Provider Outreach and Education Consultants

- Michelle Coleman, CPC
- Arlene Dunphy, CPC











Agenda

How to Avoid Duplicate Submissions Proper Use of Repeat Modifiers Reopening versus Redetermination Additional Documentation Request Resources










Disclaimer

National Government Services, Inc. has produced this material as an informational reference for providers furnishing services in our contract jurisdiction. National Government Services employees, agents, and staff make no representation, warranty, or guarantee that this compilation of Medicare information is error-free and will bear no responsibility or liability for the results or consequences of the use of this material. Although every reasonable effort has been made to assure the accuracy of the information within these pages at the time of publication, the Medicare Program is constantly changing, and it is the responsibility of each provider to remain abreast of the Medicare Program requirements. Any regulations, policies and/or guidelines cited in this publication are subject to change without further notice. Current Medicare regulations can be found on the <u>CMS website</u>.







Recording

Attendees/providers are never permitted to record (tape record or any other method) our educational events. This applies to webinars, teleconferences, live events and any other type of National Government Services educational events.

Objective

Reduce duplicate claim submissions by utilizing the appropriate modifiers



Duplicate Elements

Elements Compared to Identify an Exact Duplicate

- MBI and provider number
- From date of service
- Through date of service
- Type of service
- Procedure code
- Place of service
- Billed amount





Submitting Duplicate Claims

- May delay payment
- Increases administrative costs to the Medicare Program
- Could be identified as an abusive biller; or
- May result in an investigation for fraud if a pattern of duplicate billing is identified





Tip to Avoiding Denials

- Check your remittance advice for previously posted claim
- Verify reason initial claim was denied
- Don't just resubmit to correct a denial
- Use the IVR or NGSConnex to check on current claim status
- Allow 30 days from the receipt date
- Make sure your billing service/clearinghouse is waiting the appropriate time frame





Correct Process for Unpaid Claims

- Payment that has not been received after 30 days and there is concern follow the below steps
 - Verify claim status
 - ✓ Call the IVR system
 - ✓ Access NGSConnex
 - If IVR or NGSConnex cannot find the claim, call the PCC
 - Electronic submitters should check their EDI reports to verify which claims were received and accepted or rejected, contact

✓ JK EDI: 888-379-9132

✓ J6 EDI: 877-273-4334





Contact Information

- Accessing our NGSConnex provider portal
 - NGSConnex is available 24/7
 - Information obtained from the local system is only available
 - ✓ Monday–Friday: 6:00 a.m.–7:00 p.m. ET
 - ✓ Saturday: 7:00 a.m.–3:00 p.m. ET
- Accessing the IVR
 - JK: 877-869-6504 J6: 877-908-9499
 - Hours of operation
 - ✓ Monday–Friday: 6:00 a.m.–7:00 p.m. ET
 - ✓ Saturday: 7:00 a.m.–3:00 p.m. ET





NGSConnex

NGS Medicare Homepage



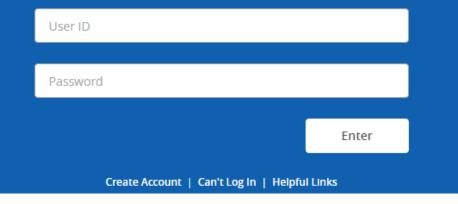
Access NGSMedicare

NGSMedicare gives you access to the latest Medicare education and a wide variety of Medicare tools.



Log into NGSConnex

NGSConnex, is your free, secure self-service portal to obtain beneficiary eligibility, claim status & more...saving you time and money!







NGSConnex

- Free, secure, web-based application
 - Submit claims
 - Obtain beneficiary eligibility information
 - Submit documents for ADRs including medical review
 - Initiate and check status of redeterminations, reopenings and reconsideration requests
 - View claim overlap/duplicate claims





Part B IVR Releases Details On Overlapping Claims

- Claim Details Option 2 will provide overlapping claim details when your claim denies due to an overlapping Medicare Part A claim
- This functionality will inform you the claim denied due to an overlapping inpatient claim, SNF stay, home health episode of care or hospice claim and you can obtain additional details without contacting the Provider Contact Center
- Obtain this additional information by selecting "Claim Status" option then say "Claim Details." The IVR will provide the from and to date of service for the overlapping claim and NPI of facility associated with overlapping claim
- For further details, please refer to the <u>Part B Provider Interactive Voice</u> <u>Response User Guide</u>





NGSConnex View Claim Details

View Claim Details								
1. 5	1. Select the Claim Number hyperlink to view additional claim details.							
	Claim Number 🌲	Medicare Number	From Service Date 💠	To Service Date 🜲	Claim Status 🜲	Total Charges 💠		
0					Pending			
0					Approved			

If the claim was denied, you can view the reason for denial. You can view the following claim details from the **Left-Side** navigation.

- Claim Header
- Claim Lines If the claim was denied, you can view the reason for denial. The 'Denial Reason' column will include a hyperlink and provide a 'Denial Reason Description'





NGSConnex View Claim Overlap/Duplicate

Claim Header	Claim Lines					
Claim Lines Claim Overlap O Duplicate Claim O Remittance Appeals Status	rs POS & Quantity & 11 1.0 1 to 1 of 1 items	Denial Reason Description X This care may be covered by another payer per coordination of benefits. One	umt 931	Rendering NPI 🗢	Rendering PTAN 🗢	Duplic
Claim Overla provided.	Type ate	oing claim is found in <u>(</u>	<u>CWF</u> , the following	ng informo	ation will be	
provided.	aim – If a duplicat uplicate claim	e claim is found in CW	/F, the following	informatio	on will be	





Remittance Remark Codes

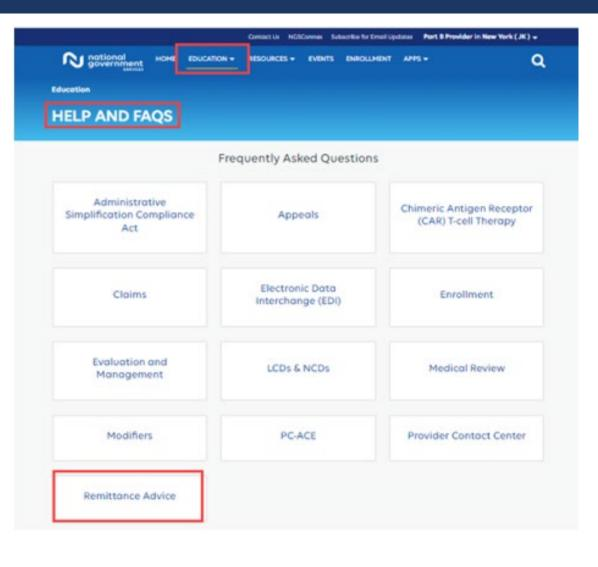
Remittance Remark Codes

		Contact Us	IGSConnex Subscribe for	Email Updates P	art B Provider in New York (JK) 👻	
national government	HOME EDUCAT		EVENTS ENROLLN	1ent apps 🗸	Q	
	VIEW ALL EDUC	ATION				
ト Medical Pa	Help And FAQs		Manuals and Guides		Fee Schedules	
Find LCDs and relate	Medicare Arcad	e	Medicare Monthly Revie	w	te pricing search, payment systems,	
coding arti	Madiana Tania		Medicare University POE Advisory Group		limits, and fee schedule lookup	
Specialties			Self-Service Pulse			
Claims and Appeals Learn about claims, top errors, fees, MBI and appeals		Repayment	verpayments schedules, and post-pay adjustment	, Š	Medicare Compliance Medical Review, Prior Authorization, Fraud & Abuse, CERT, and more	





Remittance Remark Codes (cont.)







Duplicate Error Messages

- OA 18 Duplicate claim/service
 - N20

✓ Service not payable with other service rendered on the same date

- N347
 - \checkmark Your claim for a referred or purchased service cannot be paid because payment has already been made for this same service to another provider by a payment contractor representing the payer
- M86

 \checkmark Service denied because payment already made for same/similar procedure within set time frame





RARC Error Message N20

RARC	Description	Resolution
N20	Service not payable with other service rendered on the same date.	 Service not payable with other service rendered on the same date. The cost of care before and after the surgery or procedure is included in the approved amount for that service. An evaluation and management service has been billed during the global period. For a "major surgery" the global period is 90 days. Consult our <u>Global Surgery</u> article to determine which (if any) of the situations described fits your scenario. If appropriate, request a reopening of your claim to append a modifier and/or correcting your procedure code or other details on the claim.
national		NICOME





RARC Error Message N347

RARC Description

N347

Your claim for a referred or purchased service cannot be paid because payment has already been made for this same service to another provider by a payment contractor representing the payer.

Resolution

Modifier 91 is used to indicate a repeat laboratory procedural service on the same day to obtain subsequent reportable test values. The physician may need to indicate that a lab procedure or service was distinct or separate from other lab services performed on the same day. This may indicate that a repeat clinical diagnostic laboratory test was distinct or separate from a lab panel or other lab services performed on the same day and was performed to obtain subsequent reportable test values.

Multiple laboratory services provided to a patient on one day by the same provider may appear to be incorrectly coded, when in fact the services may have been performed as reported. Because these circumstances cannot be easily identified, modifier 91 was established to permit claims of such a nature to bypass correct coding edits. The addition of this modifier to a laboratory procedure code indicates a repeat test or procedure on the same day.





RARC Error Message M86

RARC	Description	Resolution
M86	Service denied because payment already made for same/similar procedure within set time frame.	Physicians in the same group practice who are in the same specialty must bill and be paid as though they were a single physician. When more than one E/M service is provided to the same patient on the same date by more than one physician in the same specialty in the same group, only one E/M service may be reported unless the E/M services are for unrelated problems. Physicians in the same group practice but who are in different specialties or subspecialties may bill and be paid without regard to their membership in the same group. <u>Evaluation and Management</u>





Proper Use of Repeat Modifiers

Repeat Modifiers 76

- Modifier 76
 - Repeat procedure by the same physician
- Appropriate use
 - Same procedure or service performed on the same day
 - On a procedure code in which quantity or number of units cannot be billed
 - List procedure code on the first line, and then again with modifier 76 (second line item)
 - Second line item will have the appropriate quantity billed amount
- Inappropriate usage
 - Do not add to each line of service
 - Do not use for repeat services due to equipment or other technical failure
 - Do not use for services repeated for quality control purposes
 - Modifier 76 cannot be used with an E/M code





Repeat Modifiers 77

- Modifier 77
 - Repeat procedure by another physician
- Appropriate use
 - Add to the professional component of an X-ray or EKG procedure when
 - \checkmark A different physician repeats the reading because another physician's expertise is needed
 - ✓ When the patient has two or more tests and more than one physician provides the interpretation and report
 - Add when billing for multiple services on a single day and the service cannot be quantity billed
- Inappropriate usage
 - Do not add when billing for multiple services considered bundled based on NCCI edits
 - Modifier 77 cannot be used with an E/M code





Example Modifier 76

Example

- A provider received a duplicate denial on 3/22/2023 and on 3/30/2023 for CPT 71045 (chest X-ray) with billed date of service of 2/24/2023
- Both claims were billed for same patient, same provider, and same date of service, same charge, same CPT code, and same units, without a modifier





76/77 Modifier Example

- Billing of Modifier
 - 76 repeat procedure or service by the same physician or other qualified health care professional
 - 77 repeat procedure or service by another physician or other qualified health care professional

Different times of the day						
	D.PROCEDURES, SERVICES, OR SUPPLIES (Explain Unusual Circumstances) DIAGNOS		J. RENDERING PROVIDER ID. #			
	71045 A	200 00 1 NPI	11111111			
11	71045 76	200 00 1 NPI	111111111			
From To PLACE OF	C. D.PROCEDURES, SERVICES, OR SUPPLIES E. (Explain Unusual Circumstances) DIAGNOS MG CPT/HCPCS MODIFIER POINTER		J. RENDERING PROVIDER ID. #			
11	71045 A	200 00 1 NPI	11111111			
1 1 1	71045 77	200 00 1 NPI	2222222222			
25. FEDERAL TAX I.D. NUMBER SSN EIN	26. PATIENT'S ACCOUNT NO. 27. ACCEPT ASSIGNMENT? (For gov. daims, see back) YES NO	28. TOTAL CHARGE 29. AMOUNT PAIL	D 30. BALANCE DUE			
31. SIGNATURE OF PHYSICIAN OR SUPPLIER INCLUDING DEGREES OR CREDENTIALS (I certify that the statements on the reverse apply to this bill and are made a part thereof.)	32. SERVICE FACILITY LOCATION INFORMATION	33. BILLING PROVIDER INFO & PH # ()			
SIGNED DATE	a. b.	a. 333333333 b.				





Repeat Modifiers

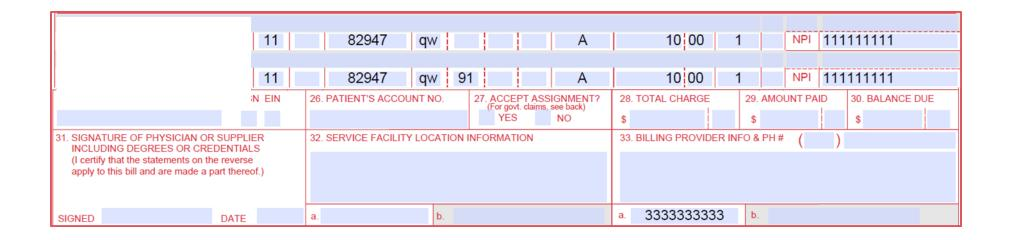
- Modifier 91
 - Repeat clinical diagnostic laboratory test to obtain multiple results
- Appropriate use
 - A subsequent medically necessary laboratory test on the same day of the same laboratory test
- Inappropriate usage
 - Due to testing problems for the specimen or testing problems of the equipment
 - Rerun of a laboratory test to confirm results
 - When the procedure code describes a series of test





Modifier 91

CPT 82947 is performed twice on the same day







Billing Reminders

- Use the most appropriate modifier
- In some cases an anatomical modifier may be the most appropriate modifier
 - FA, F1-F9
 - TA, T1–T9
 - E1–E4
- Submit all services on the same claim
- Enter the number of services on the second line item (Units field or the electronic equivalent)
- Indicate different times of the day or total number of services performed in Item 19 or the electronic equivalent





Modifiers 59/XE/XS/XP/XU: Distinct Procedural Service

- Procedure or service is distinct or separate from other services performed on same day, such as
 - Different session or patient encounter
 - Different procedure or surgery
 - Different anatomic site
 - Separate lesion
 - Separate injury





Modifiers 59/XE/XS/XP/XU

- Appropriate usage
 - Different session or patient encounter, different procedure or surgery, different anatomical site, or separate injury or area of injury
 - Medical record documentation indicates two separate distinct procedures performed on the same day by the same physician
 - Only when there is no other appropriate modifier to use
- Inappropriate usage
 - Not be appended to an E/M service performed on the same date, see modifier 25
 - NCCI modifier table with a modifier indicator of "0"
 - Medical record documentation does not support the separate and distinct status
 - Exact same procedure code was performed twice on the same day, see modifier 76 or 77
 - A more appropriate modifier exists to identify the services





Modifiers 59/XE/XS/XP/XU

- Modifiers should NOT be used unless the proper criteria for use is met
- Documentation in the medical record must satisfy the criteria required by any NCCI PTP-associated modifier
- Modifiers XE, XS, XP and XU were developed to provide greater reporting specificity
- CMS allows modifier 59 or one of the X (ESPU) modifiers on a Column One or Column Two code





Modifiers XE/XS/XP/XU

- XE: Separate Encounter
- XS: Separate Structure
- XP: Separate Practitioner
- XU: Unusual Non-Overlapping Service
- MLN® Fact Sheet: <u>Proper Use of Modifiers 59, XE, XP, XS, and XU</u>





Modifier Example

- A lesion was removed from the right hand (CPT 17000) and a simple repair of a superficial wound was performed on the right arm (CPT 12001)
- NCCI modifier indicator of 1
- Modifier 59 or X(EPSU) can be appended to either code (MM11168)

Column 1	Column 2	* = In existence prior to 1996	Effective Date	Deletion Date *= no data	Modifier 0= not allowed 1= allowed 9= not applicable
17000	12001		20121001	*	1





Modifier Example

- Patient had an arthroscopy of the shoulder with rotator cuff repair, (CPT code 29827) bundled on the same day is CPT code 29820, arthroscopy, shoulder, surgical; synovectomy, partial
- If both of these services were performed on the same shoulder during the same operative session, CPT 29820 would not be reported
- If CPT 29820 was performed on a different shoulder, use modifiers RT and LT, not modifier 59 or X(EPSU)





Specific Modifiers for Distinct Procedural Services – Helpful Links

MLN Matters[®] MM11168 Revised: Modification of the MCS Claims Processing System Logic for Modifier 59, XE, XS, XP, and XU Involving the National Correct Coding Initiative (NCCI) Procedure to Procedure (PTP) Column One and Column Two Codes





Medically Unlikely Edits

- MUEs are developed based on HCPCS/CPT code descriptors, CPT coding instructions, anatomic considerations, established CMS policies, nature of service/procedure, nature of analyte, nature of equipment, prescribing information and clinical judgment
- Established to reduce the paid claims error rate
- Automated prepayment edits





Medically Unlikely Edits

- Do not exist for all HCPCS/CPT codes
- Majority of the edits are publicly available
 - Some are confidential
- Edits are updated quarterly
- An MUE is the maximum units of service that a provider would report under most circumstances
 - Single beneficiary
 - Single date of service





Redetermination/Reopening

Redetermination

- Analysis of documentation
 - \checkmark Coverage of furnished items and service
 - \checkmark Medical necessity claim denials
 - \checkmark Determination on limitation of liability provisions
 - \checkmark Overpayment determinations
- Reopening
 - Correct claim determination; minor errors
 - ✓ Transposed procedure or diagnosis codes
 - $\checkmark\,$ Inaccurate data entry
 - ✓ Computer errors
 - ✓ Incorrect data items





Redetermination/Reopening

- Redetermination First level of an appeal
 - Written
 - NGSConnex
- Reopening Correction to minor, uncomplicated, provider or contractor clerical errors or omissions
 - Telephone
 - Written
 - NGSConnex





Telephone Reopening/Part B Reopening Request Form

- TRU Reopenings/Part B Reopening Request Form
 - Assignment of claims (carrier errors only)
 - Adding/changing ordering/referring/supervising physician
 - Add/change rendering provider
 - POS Changes

ationa

- CLIA certification denials
- Duplicate denials
- Medicare Advantage plan denials (clinical trial or hospice only)
- Modifier GV and GW
- Fee schedule corrections (carrier error only)
- MBI corrections (carrier error only)
- Patient paid amount (carrier error only)
- MSP (Medicare now primary)
- These scenarios cannot be handled through NGSConnex



Contacting Telephone Reopening Unit

- Please provide
 - Beneficiary's name
 - Medicare MBI
 - Your name and phone number
 - Provider's full name/PTAN
 - Item or service in question
 - Date(s) of service in question
 - Reason for request





Large Various Adjustment Macro (LVAM)

- Requests for correction of 25 or more of the same or similar situations
- Complete a Part B Reopening Request Form and attach the LVAM Request Form
 - This will help ensure that the correct claims are identified for the adjustments
- Examples of like services that can be corrected through our LVAM process are
 - Changing modifiers or procedure codes
 - Adding diagnosis codes
 - Increasing billed amount
 - Changing the place of service
 - Changing the quantity billed





Reopening versus Redetermination

 Submitting appropriate reopenings and redeterminations is key to faster resolutions

Reopening versus Redetermination

About Appeals	Reopening versus		
Reopening versus Redetermination	Redetermination		
Who May File an Appeal?	Understanding your next steps are very important for quick reimbursement and providers are required to know the difference		
Levels of Appeals and Time Limits	between a reopening or a redetermination.		
for Filing	• A reopening is a reprocessing of a claim to fix minor mistakes.		
MSP Overpayments	 A redetermination is an examination of a claim that includes analysis of documentation. 		
Initiate Part B Reopenings or Non-	,,,		
MSP Overpayment Adjustments in NGSConnex	Providers are encouraged to register for NGSConnex. Providers who are registered to use NGSConnex, should use this option to submit reopening		
What Documents are Needed	requests electronically.		
Submit an Appeal Electronically with NGSConnex	This guide distinguishes the differences between a reopening and redetermination. Please review and share this information with anyone in your organization who can benefit from this guide.		



N	national government SERVICES
---	------------------------------------

Resubmissions

- Inappropriate to resubmit claims
 - Must submit a reopening or redetermination (depending on the modifier and denial) – do not resubmit claim
 - Duplicate denial
 - \checkmark Find original denial message and correct billing
- Resubmission overwhelms payment systems
 - Do not set up auto rebills, work with vendor to reset





Additional Documentation Request Reminders

- ADR letters will include detailed instructions
 - Specific time frame to respond
 - Options for submission
 - ✓ Mailing
 - Mail the original (includes bar code) and retain a copy for your records
 - 🗸 Fax
 - Some ADR letters will contain exact fax number
 - Fax to the exact number on the ADR
 - Faxing to an incorrect number will delay processing





Additional Documentation Request Reminders

NGSConnex

- Under My Claims tab
 - ✓ Review the list of all claims an ADR was issued
 - ✓ Check the status of an ADR
- Documentation will be reviewed from 30 to 45 days from the date the documentation is received
- Only send the documentation that is requested (unnecessary documentation will cause delays)
- Claims ADR 30 days
- MR ADR 45 days
- Additional Development/Documentation Request Timeline Calculator







- Medicare Topics
 - <u>Repeat Procedures Modifiers 76 and 77</u>
- MLN® Educational Tool: <u>How to Use the Medicare National Correct</u> Coding Initiative (NCCI) Tools
- How to Avoid Duplicate Claim Denials







- Part B Provider Interactive Voice Response User Guide
- Part B Interactive Voice Response Touch-Tone Instructions
- NGSConnex Resources
- Reopening versus Redetermination





Questions?

Thank you! A follow-up email will be sent to attendees with the Medicare University Course

Code.

Connect with us on Social Media





Text NEWS to 37702; Text GAMES to 37702



www.MedicareUniversity.com Self-paced online learning

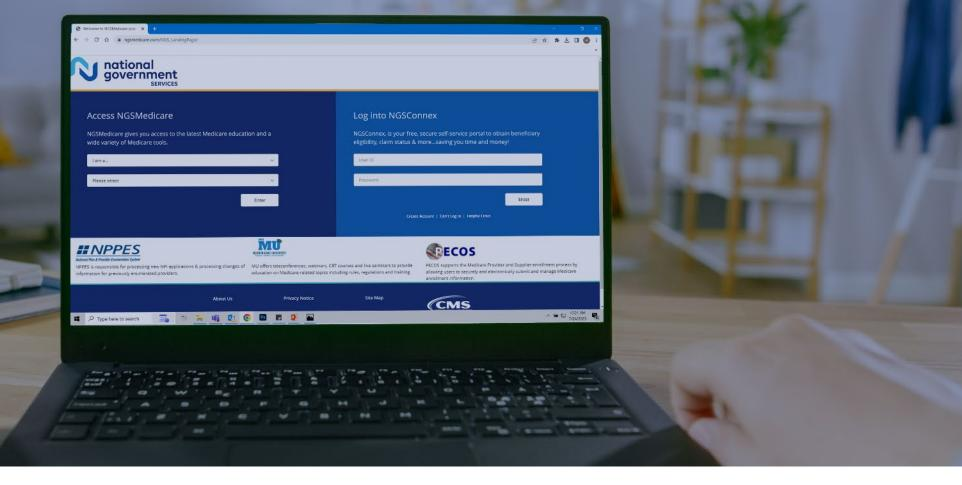


LinkedIn Educational Content





Find us online





www.NGSMedicare.com Online resources, event calendar, LCD/NCD, and tools



national aovernment

SERVICES

IVR System

The interactive voice response system (IVR) is available 24-hours a day, seven days a week to answer general inquiries



NGSConnex Web portal for claim information



Sign up for Email Updates

Subscribe for Email updates at the top of any NGSMedicare.com webpage to stay informed of news

